Santa Barbara County Sheriff's Office Custody Operations Policy & Procedures Manual



Released September 20, 2018 (Updated June 5, 2019)

Custody Operations – Policy and Procedures Manual

PREFACE

The Custody Operations Policy and Procedures Manual will meet or exceed the requirements set forth in Title 15, <u>California Code of Regulations</u> § 1029. The policies in this manual are guidelines that should be followed by Custody Operations staff.

These policies are written with the intent to ensure employees understand the expectation and standard, while allowing deputies a certain amount of discretion. When exercising discretion, deputies must take into consideration the safety and security of staff, inmates, and the jail facility and shall not consider convenience over security.

It is the policy of Custody Operations to provide a manual, which through its organization and construction, is easy to reference, utilize, and understand. The manual is designed for use as a tool that will aid employees in carrying out their duties and assignments in a more uniform and efficient manner.

The Jail Operations Division Commander shall coordinate and conduct annual reviews. The policies are applicable to the Main Jail and all satellite facilities; however, procedures may vary from facility to facility.

A copy of this manual will be maintained on the Sheriff's Office intranet for immediate access. The original will be retained in the Custody Administration Office. The Jail Operations Division Commander must approve all additions and revisions to the manual. Suggestions for revisions may be made by any employee and submitted through the chain of command.

If any statement in this manual is declared illegal, or is found to be inaccurate, inapplicable, or inoperative, it shall not invalidate the manual as a whole, nor any subdivision or section thereof.

No provision or statement is to be construed to mean something other than the plain meaning of the language used and no provision or statement is to be interpreted in a manner contrary to its obvious intent. Custody Operations – Policy and Procedures Manual

MISSION STATEMENT AND VISION

MISSION STATEMENT

The Santa Barbara County Sheriff's Office (SBSO) Custody Operations Branch enhances public safety by managing offenders in a safe, humane, and cost-efficient manner consistent with sound correctional principles and constitutional standards.

We are committed to excellence, emphasizing accountability, diversity, integrity and professionalism. We shall assess the needs of offenders and provide services that assist offenders in the transition and reintegration back into the community.

We will preserve the confidence that the public has placed upon us to aid in developing a safe and secure community through having a positive impact on the persons we detain by maintaining a fair, impartial, and humane environment at all the facilities under our supervision.

VISION

The Custody Operations Branch is an innovative leader within the Corrections profession and is an integral component of the criminal justice system. The community is a safer place to live and work because Custody Operations provides services and programs that allow for the appropriate management and supervision of offenders.

We recognize Corrections as our chosen career. The employees of the Custody Operations Branch are cornerstones of the agency. We share a common purpose and a commitment to the highest professional standards and excellence in public service. The Custody Operations Branch is committed to our employees and continually strives to promote professional staff development.

GOALS

- 1. Provide leadership in public safety and ensure model practices through supervision and management of offenders.
- 2. Create and consistently apply practices to ensure a safe and healthy environment in all our operations.
- 3. Promote the Corrections profession and staff development.
- 4. Create a highly effective workforce whose practices demonstrate the highest professional standards.
- 5. Develop and implement quality programs and services that provide offenders the opportunity for positive change.

MISSION STATEMENT AND VISION

6. Recognize the interests of victims, volunteers and criminal justice providers and acknowledge their input in the Agency's management of offenders.

Honesty & Integrity

What does Honesty & Integrity mean to Custody Operations Employees?

Being consistent and equitable to everyone All employees in government being open and truthful in their dealings with each other and the citizens they serve Doing the right thing in adverse situations Each employee works for the good of the whole rather than personal gain When citizens receive a response, they believe it and trust it Employees operate and communicate truthfully, transparently, and respectfully

Leadership & Teamwork

What does Leadership & Teamwork mean to Custody Operations employees?

We strive to achieve the objectives of our Custody teams

We are supportive & take responsibility for the success and failure of the group Team members cooperate with each other, work to gain trust and respect of all; encourage

collaboration

Leaders motivate and inspire others and leverage successes by helping others to succeed Have a positive "can do" attitude

Core Values

Responsive to All Citizens What does Responsive to All Citizens look like in Custody Operations?

Citizen/customer service driven Every citizen has value Equitable and timely service Easy access to government Collaborate with citizens to identify and address their needs Embrace diversity and tailor programs and service accordingly Custody Operations – Policy and Procedures Manual

MISSION STATEMENT AND VISION

Focus on Results

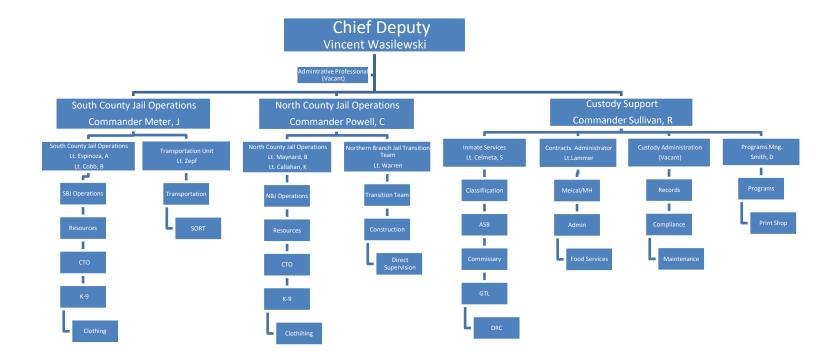
What does "Focus on Results" look like in Custody Operations?

- Planning for desired outcomes by setting measurable goals
- Gathering, analyzing data and reporting performance on desired outcomes
- Don't confuse effort with results
- All employees know what the goals are and what their role is in supporting and achieving
- desired results
- Focus action plans on responding to data and adjust/make course corrections to achieve
- desired results

Custody Operations – Policy and Procedures Manual

ORGANIZATION CHART

SANTA BARBARA COUNTY SHERIFF'S OFFICE CUSTODY OPERATIONS BRANCH



Custody Operations – Policy and Procedures Manual

TABLE OF CONTENTS

PREFACE

MISSION STATEMENT AND VISION

ORGANIZATION CHART

CHAPTER 1 - GENERAL INFORMATION

General Information

- 100. Definitions
- 101. Number of Personnel
- 102. Inspection and Operations Review
- 103. Public Information Plan

CHAPTER 2 - ADMINISTRATIVE

Records and Public Information

- 200. Custody Records
- 201. Photo Line-ups
- 202. Civil Commitments
- 203. In-Custody Marriages
- 204. Significant Incident Notifications
- 205. Significant Incident Alert Notification List
- 206. Significant Incident and In-Custody Deaths
- 207. Court Orders for Temporary Releases
- 208. Prison Rape Elimination Act (PREA)
- 209. Americans with Disabilities Act (ADA)
- 210. TRUTH Act (ICE)

Emergency Procedures

- 220. Escapes
- 221. Response to Bomb Threats
- 222. Fire Suppression/Natural Disaster and Evacuation Plan
- 223. Hostage Taking
- 224. Self-Contained Breathing Apparatus
- 225. Civil Disturbance
- 226. Civilian Personnel Evacuation Plan

Health Care

- 240. Health Care
- 241. Mental Health Care
- 242. Suicide Prevention
- 243. Special Care Inmates
- 244. Communicable Diseases
- 245. Automated External Defibrillators (AED)

Custody Operations - Policy and Procedures Manual

TABLE OF CONTENTS

246. Inter-Facility Transfer of Medical/Mental Health Records

CHAPTER 3 - OPERATIONS

Inmate Management

- 300. Counts
- 301. Inmate Classification
- 302. Inmate Movement
- 303. Use of Sobering/Observation Cell
- 304. Use of Safety Cells
- 305. Bed Assignment

Safety and Security

- 320. Cell Extractions
- 321. Door Security
- 322. Facility Access
- 323. Hospital Transport and Guard Procedures
- 324. Incident and Offense Reports
- 325. Key Control
- 326. Use of Restraint Chair
- 327. Safety Checks
- 328. Searches
- 329. Storage and Use of Less Lethal Equipment and RIPP Hobble
- 331. Use of Video Recording Devices
- 332. Metal Detector (Magnetometer)
- 333. Possession or Use of Electronic Devices While on Duty
- 334. Use of Restraints
- 335. Movement Chair

Booking and Release Information

- 340. Processing Inmate Money and Property
- 341. Release Criteria
- 342. Foreign Nationals

Inmate Programs

- 360. Commissary
- 361. Grievance Procedures
- 362. Inmate Clothing and Personal Hygiene
- 363. Inmate Discipline
- 364. Inmate Visitation
- 365. Inmate Education
- 366. Inmate Orientation
- 367. Inmate Recreation
- 368. Library Services
- 369. Inmate Mail Guidelines
- 370. Books and Periodicals

Custody Operations - Policy and Procedures Manual

TABLE OF CONTENTS

- 371. Acceptance and Processing of Currency, Checks and Money Orders
- 372. Religious Head Coverings
- 373. Religion
- 374. Obtaining Inmate Signatures
- 375. Inmate Welfare Special Revenue Fund
- 376. Community Release Programs
- 377. DNA Sample Collection
- 378. Inmate Drug Testing
- 379. Voting
- 380. Pro Per Inmates
- 381. Indigent Inmate Essential Services
- 382. Ombudsman Program
- 383. Telephone Calls

CHAPTER 4 - SANTA MARIA BRANCH JAIL

This facility closed in July 2017, past policies can be found in the 2016 and prior editions of the P&P Manual.

CHAPTER 5 - MEDIUM SECURITY FACILITY

- 500. MSF General Information
- 501. MSF Inmate Counts and Perimeter Checks
- 502. MSF Orientation
- 503. MSF Work Crews

CHAPTER 6 - TRANSPORTATION UNIT

- 600. Transportation General Information
- 601. Court Holding Facility
- 602. Receiving and Processing Court Orders
- 603. Transportation Temporary Security Enclosures
- 604. Transportation Unit Radio Use
- 605. Inmate Transports
- 606. Use of Transportation Shotgun
- 607. Use of the Patrol Rifle (AR-15)
- 608. Transportation Unit Keys
- 609. Holding/Transport Classification
- 610. Out of County Transports
- 611. Emergency and Unusual Events
- 612. California Highway Patrol (CHP) Pull Program

Custody Operations – Policy and Procedures Manual

TABLE OF CONTENTS

APPENDICES

Forms

48-hour Medical Observation Log Declaration in Support of Safety Cell Use DHS Bomb Threat Checklist Escape Tracking Sheet In-Custody Death Serious Injury Checklist Inmate Marriage Request Inmate Physician Appointments Strip Search Authorization Form

Santa Barbara County Sheriff's Office Custody Operations – Policy and Procedures Manual

CHAPTER 1 GENERAL INFORMATION

CHAPTER 1 GENERAL INFORMATION

CHAPTER 1 GENERAL INFORMATION	100. Definitions	
Page: 1 of 1	Revision Date: 07/2018	Review Date: 01/2019
Issued By:	Issued Date:	Effective Date:
1- thy C/ 4973		
Chief Custody Deputy		
Related Orders: N/A		

Custody Operations – Policy and Procedures Manual

Administrative Custody Deputy – Custody Deputy assigned to Jail Operations Division.

Administrative Lieutenant – Lieutenant assigned to Custody Support Division.

Adult – Any person 18 years of age or older.

Arrestee – A person brought to the jail for booking by an arresting agency, who has not been classified to be housed within the Main Jail. Arrestees may have the ability to post bail, be released on written promise to appear (cite) or court ordered release by Pre-Trail Services.

Chit – A small round metal tag with the deputy's body number etched in.

Civilian – Employees and volunteers who are not sworn peace officers.

Compliance Sergeant – Sergeant assigned to Custody Support Division.

County – County of Santa Barbara.

Court Holding Facility (CHF) – A local detention facility constructed within a court building after January 1, 1978, used for the confinement of persons solely for the purpose of a court appearance for a period not to exceed twelve (12) hours.

Department/SBSO – Santa Barbara County Sheriff's Office.

Deputy/Sworn – Those employees, regardless of rank, who are sworn employees of the Santa Barbara County Sheriff's Office. The term Deputy or Sworn throughout the policy includes the classification of Sheriff's Deputy, Custody Deputy and Correction Officer, unless specifically addressed in a particular policy section.

Detective – A Sheriff's Deputy, Special Duty assigned to conduct investigations.

Developmentally disabled – Those persons who have a disability, which originates before an individual attains age twenty-two (22), continues, or can be expected to continue indefinitely, and constitutes a substantial disability for that individual. This term includes

Custody Operations – Policy and Procedures Manual

CHAPTER 1 GENERAL INFORMATION	100. Det	finitions
Page: 2 of 4	Revision Date: 07/2018	Review Date: 01/2019

mental retardation, cerebral palsy, epilepsy, and autism, as well as disabling conditions found to be closely related to mental retardation or to require treatment similar to that required for mentally retarded individuals.

Dispatch Center – Emergency Communications Center/Dispatch.

Electronic devices – Items that emit an audible or visual signal, display a message, or otherwise summons the possessor. Including but not limited to: cellular telephones, paging devices, electronic e-mailing devices, radios, tape players, CD players, DVD players, video cameras, iPods or other MP3 type players, laser pointers, portable video game players, laptop computers, personal digital assistants (PDAs), electronic digital book readers, and any device that provides or requires a connection to the Internet.

Employee/Personnel/Staff – Any person employed by the Santa Barbara County Sheriff's Office.

Full restraints – Leg irons, waist chains and handcuffs used in combination.

Health Authority – Individual or agency that is designated with responsibility for health care policy pursuant to a written agreement, contract or job description. The health authority may be a physician, an individual or a health agency. In those instances where medical and mental health services are provided by separate entities, decisions regarding mental health services shall be made in cooperation with the mental health director. When this authority is other than a physician, final clinical decisions rest with a single designated responsible physician.

Inmate – An adult confined in the custody of the Sheriff and booked into jail.

Inmate Grievance Form (SH-585) – A form used by inmates to document a specific complaint or concern relating to conditions of confinement.

Inmate Request Form (SH-219) – A form used by inmates to request information, services or communicate with jail staff.

Inmate Worker – An inmate in a jail or detention facility assigned to perform designated tasks outside of his/her cell or dormitory, for any length of time.

Inmate's Custody Record File – A file containing all pertinent information on the inmate's custody and court status.

Custody Operations – Policy and Procedures Manual

CHAPTER 1 GENERAL INFORMATION	100. Definitions	
Page: 3 of 4	Revision Date: 07/2018	Review Date: 01/2019

Intake Medical Screening – The form used at intake to assess an arrestee's medical condition.

Investigator – A Santa Barbara County Sheriff's Office employee conducting an investigation.

Juvenile – Any person under the age of 18 years.

Lexipol – Santa Barbara County Sheriff's Office Policy Manual.

May – Indicates a permissive, discretionary or conditional action.

Member – Any person who is employed by the Santa Barbara County Sheriff's Office including sworn deputies, reserve deputies, civilian employees and volunteers.

On-Duty – Employee status during the period when he/she is actually engaged in the performance of his/her duties.

On-Duty Supervisor – The highest-ranking shift deputy on duty throughout the jail.

Order – A written or verbal instruction issued by a superior.

Rank – The job classification title held by a deputy.

Receiving – The initial booking process.

Restrictive Housing – The physical separation of different types of inmates from each other as specified in <u>Penal Code</u> § 4001, 4002, 6030 and <u>Title</u> 15 § 1053 of these regulations. Administrative segregation is accomplished to provide that level of control and security necessary for good management and the protection of staff and inmates.

Safety checks – Regular, intermittent and prescribed direct, visual observation to provide for the health and welfare of inmates.

Secure Areas – Area located within a secure perimeter.

Shall or Will – Indicates a mandatory action.

Shift Commander – On-duty Sergeant or designee assigned to a shift at the Jail Operations Division, Main Jail.

CHAPTER 1 GENERAL INFORMATION	100. De	finitions
Page: 4 of 4	Revision Date: 07/2018	Review Date: 01/2019

Custody Operations – Policy and Procedures Manual

Should – Indicates a generally required or expected action, absent a rational basis for failing to conform.

Supervisor – A person in a position of authority of other employees. The term supervisor may also include any person (e.g. deputy-in-charge, lead or senior worker) given responsibility for the direction of the work of others without regard to a formal job title, rank or compensation.

Watch Commander – Patrol personnel with the rank of Sergeant or higher.

WEAR – Work Evaluation and Review.

Santa Barba	ra County Sheriff's Office
Custady Oparatia	Deligy and Dracaduras Manual

CHAPTER 1 GENERAL INFORMATION	101. Number of Personnel	
Page 1 of 2	Revision Date: 03/2018	Review Date: 01/2019
Issued By:	Issued Date:	Effective Date:
1- thy C/ 4973		
Chief Custody Deputy		
Related Orders: Title 15, CCR § 1027; PC § 4021 (b) and 6030; Lexipol § 216; Staffing Plan Forms - Misc. Documents\Jail Operations Staffing Plan.xls		

I. PURPOSE:

A sufficient number of personnel shall be employed to conduct at least hourly safety checks of all inmates through direct visual observation and to ensure the implementation and operations of the programs and activities. Whenever there is an inmate in custody, there shall be at least one employee on duty at all times who shall be immediately available and accessible to inmates in the event of an emergency. They shall have no other duties which would conflict with the supervision and care of inmates in the event of an emergency.

In order to maintain the safety, security and order of the jail, while also accounting for the basic privacy interests of inmates and employment rights of custody personnel, rooms or cells occupied by inmates of the opposite sex should not be entered except in the company of an employee of the same sex as the inmate, unless there are exigent circumstances requiring immediate entrance. For example, a female deputy should not enter an occupied dayroom of male inmates without the company of a male deputy; likewise, a male deputy should not enter an occupied dayroom of female inmates without the company of a female deputy or a Sheriff's Office female employee. See Penal Code § 4021(b).

It has been determined that civilians are exempt from this policy, as they are not a deputy, station officer, jailer or custodial personnel. Civilians are not to enter any sleep area of a cell without an escort, without prior authorization.

Absent exigent circumstances, as determined by the Shift Commander, at least one module deputy will remain in the module at all times.

Whenever one or more female inmates are in custody, there shall be at least one female deputy who shall in like manner be immediately available and accessible to such female inmates. If a female deputy is unavailable, a female Sheriff's Office employee may fulfill this requirement.

II. POLICY:

Custody Operations personnel shall be assigned to positions within the jail to allow intermittent, supervision of inmates; to allow for the efficient and safe operation of the jail and all facility

Custody Operations – Policy and Procedures Manual

CHAPTER 1 GENERAL INFORMATION	101. Number of Personnel	
Page: 2 of 2	Revision Date: 03/2018	Review Date: 01/2019

programs and activities without compromising security. The Sheriff's Office and Custody Operations shall not guarantee to any employee permanent status in any assignment.

Assignments will not be influenced by personal matters, or by race, color, or creed, and will be in compliance with the Santa Barbara County policy regarding nepotism.

The Sheriff and Custody Operations may consider the reassignment of personnel for one or more of the following reasons:

- 1. Failure to meet performance standards;
- 2. Disciplinary reasons; and
- 3. The best interest of the Sheriff's Office.

Custody Operations personnel shall be assigned duty days and hours in a fair and impartial manner, in the best interest of the Sheriff's Office, in compliance with Title 15, Minimum Jail Standards, California Code of Regulations, the California Penal Code and Lexipol.

III. DEFINITIONS:

IV. PROCEDURES:

Supervisors shall be responsible to ensure daily staffing levels comply with minimum staffing requirement as defined by the Division Commander.

CHAPTER 1 GENERAL INFORMATION	102. Inspection and Operations Review	
Page 1 of 2	Revision Date: 03/2018	Review Date: 01/2019
Issued By:	Issued Date:	Effective Date:
1-th C/4973		
Chief Custody Deputy		
Related Orders: Title 15, CCR; Part 1910, Occupational Safety and Health Standards; Public Health Standards		

Custody Operations – Policy and Procedures Manual

I. PURPOSE:

It is essential to ensure compliance with all state, local and federal guidelines in addition to health and safety guidelines. By executing periodic inspections and documenting these inspections, enforces our conformity. The goal of Custody Operations is to maintain consistently high levels of cleanliness throughout the jail facilities, which benefits both the deputy and the inmate, and to identify and correct unsafe and unsanitary conditions.

II. POLICY:

Custody Operations shall conduct annual reviews and inspections of jail operations in accordance with Title 15, Minimum Jail Standards, California Code of Regulations. It is the responsibility of the Jail Operations Lieutenant and the Administrative Lieutenant or designees, to ensure these inspections are conducted throughout the jail facility. The inspections shall be documented on the Shift and Post Recaps. Inspections shall include, but are not limited to areas of facility cleanliness, operational effectiveness of security and safety equipment, inmate living conditions, staff working conditions, fire and life safety, and the overall operation of the facility. In addition to the yearly inspection, the Shift Commander shall perform a daily walk through inspection of the jail facility.

III. DEFINITIONS:

IV. PROCEDURES:

SANITATION, SAFETY AND MAINTENANCE:

In order to maintain sanitary conditions within the jail, daily cleaning schedules and routine maintenance procedures have been established with periodic inspections to ensure that sanitary conditions are maintained throughout the jail at all times. Inspections will be documented in the daily Post Recap and the Shift Recap.

Inmate workers can be assigned to work crews to clean the common areas within the jail. Inmates are expected to keep their housing units clean and orderly. It is the

Custody Operations – Policy and Procedures Manual

CHAPTER 1	102. Inspection and Operations	
GENERAL INFORMATION	Review	
Page 2 of 2	Revision Date: 03/2018	Review Date: 01/2019

responsibility of the module deputy to provide them with direction and resources. Cleaning schedules have been set up as to not to conflict with other jail activities or mass movements of inmates. Any unsafe condition or maintenance requirement will be reported to the Shift Commander and a work order completed and submitted to General Services.

CHAPTER 1 GENERAL INFORMATION	103. Public Information Plan	
Page 1 of 1	Revision Date: 1/2017	Review Date: 01/2019
Issued By:	Issued Date:	Effective Date:
1- thy C/ 4973		
Chief Custody Deputy		
Related Orders: N/A		

Custody Operations – Policy and Procedures Manual

I. PURPOSE:

To provide for the dissemination of information regarding Custody Operations procedures, rules, and relevant state and local laws to the public, other government agencies, and inmates.

II. POLICY:

Custody Operations shall provide the public, other government agencies and inmates with access to the Custody Operations Policies and Procedures as well as Title 15, Minimum Jail Standards, California Code of Regulations. It is the responsibility of the Compliance Sergeant or designees, to ensure that these documents are current and available upon request.

III. DEFINITIONS:

IV. PROCEDURES:

A binder containing the current Custody Operations Policies and Procedures (redacted version) as well as a copy of Title 15, Minimum Jail Standards, and California Code of Regulations shall be maintained in the Compliance Sergeant's office and made available to the public for review upon their request.

A binder containing the current Custody Operations Policies and Procedures (redacted version) as well as a copy of Title 15, Minimum Jail Standards, and California Code of Regulations shall be maintained in each of the modules for inmates to review upon their request.

Santa Barbara County Sheriff's Office Custody Operations – Policy and Procedures Manual

CHAPTER 2 ADMINISTRATIVE

CHAPTER 2 ADMINISTRATIVE

CHAPTER 2 ADMINISTRATIVE	200. Custody Records	
Page 1 of 2	Revision Date: 3/2018	Review Date: 1/2019
Issued By:	Issued Date:	Effective Date:
1- thy C/4973		
Chief Custody Deputy		
Related Orders: Title 15, CCR § 1041; PC § 6030; GC § 26202		

Custody Operations – Policy and Procedures Manual

I. PURPOSE:

Custody Operations will maintain inmate records in compliance with Title 15, <u>California Code</u> <u>of Regulations</u> § 1041. These records can include, but are not limited to booking information and intake information. All medical information and orders issued by the responsible physician will be retained in the inmate's medical file.

II. POLICY:

Custody Records and the Alternative Sentencing Bureau will maintain all Inmate Custody Record Files to ensure compliance with above regulations. These records will be scanned into a document scanning system to maintain retention and reduce storage problems. Original Inmate Custody Record Files will be retained for three (3) years after which time a letter to the Board of Supervisors will be completed requesting destruction of said documents per <u>Government Code</u> § 26202.

III. DEFINITIONS:

IV. PROCEDURES:

A letter to the Board of Supervisors requesting document destruction will be submitted annually.

The following documents will be retained in the Inmate's Custody Record File, while the inmate is in custody:

- 1. Original booking sheet (arresting agencies);
- 2. Computer generated booking sheet;
- 3. LiveScan, FBI and Homeland Security responses;
- 4. Money receipt;
- 5. Court Documents/Remands;

Santa Barbara County Sheriff's Office Custody Operations – Policy and Procedures Manual

CHAPTER 2 ADMINISTRATIVE	200. Custody Records	
Page: 2 of 2	Revision Date: 03/2018	Review Date: 01/2019

- 6. Original Inmate Grievance forms; and
- 7. All other records pertaining to the inmate's custody status.

CHAPTER 2 ADMINISTRATIVE	201. Photo Line-Ups	
Page 1 of 1	Revision Date: 1/2017	Review Date: 1/2019
Issued By:	Issued Date:	Effective Date:
1- thy C/ 4973		
Chief Custody Deputy		
Related Orders: N/A		

Custody Operations – Policy and Procedures Manual

I. PURPOSE:

The purpose of the policy is to establish guidelines for law enforcement agencies and attorneys who conduct photo line-ups using inmates housed within our jail facility.

II. POLICY:

Custody Operations will accommodate these requests with respect to scheduling photo lineups at times that will minimize the impact on the overall routine and security of Custody Operations.

III. DEFINITIONS:

Photo Imaging and Mug Shot – refers to the picture identification system located in the Identification Room (ID Room).

Photo Line-up – means a photo comparison of a suspect for the purpose of investigations.

IV. PROCEDURES:

An agency wishing to conduct a photo line-up will contact the Administrative Custody Sergeant or designee. The requesting agency will be responsible for choosing the inmates participating in the photo line-up. Deputies will NOT choose the inmates. The photo line-up is obtained by using the Photo Imaging or Mug Shot equipment in the ID Room.

CHAPTER 2 ADMINISTRATIVE	202. Civil Co	ommitments
Page 1 of 3	Revision Date: 1/2017	Review Date: 1/2019
Issued By:	Issued Date:	Effective Date:
1- thy C/ 4973		
Chief Custody Deputy		
Related Orders: WIC § 6600; PC § 4001(3), 4002, 4002(a), 2862 and 2970		0

Custody Operations – Policy and Procedures Manual

I. PURPOSE:

Individuals committed to the custody of the Sheriff under the <u>Welfare and Institutions Code</u> § 6600 and <u>Penal Code</u> 4001(3) will be considered **Civil Commitments or Civil Detainees**. Based on a 9th Circuit Court case of <u>Jones v. Blanas</u>, they cannot be subjected to conditions that "amount to punishment." While confined in our custody, Civil Commitments will be treated in a manner that ensures their presence at trial, maintains jail security, and allows for the effective management of the jail facility.

II. POLICY:

As a rule, we will not book any out of county civil warrants. Custody Records will contact the issuing county for further information.

Civil Commitments/Detainees will be housed separately from other inmates. They will be afforded enhanced opportunities to utilize the recreation yard, telephone, and will be subjected to strip searches only when there is reasonable suspicion that they are concealing contraband or for safety and security concerns. They will be housed in Restrictive Housing with an individual programming schedule, or multi-person cell with programming restricted to those inmates of similar classification.

Civil Commitments/Detainees that are being held in custody as a Sexual Violent Predator (SVP), per Welfare and Institutions Code § 6600, will not be housed with other civil commitments/detainees held under Penal Code § 4001.

III. DEFINITIONS:

Civil Commitments/Detainee – <u>Penal Code</u> § 4001 requires separate confinement in jail for persons committed on criminal process and detained for trial, sentenced persons, and those detained under civil process. More specifically, <u>Penal Code</u> § 4002 states that these groups of people "shall not be kept or put in the same room" (<u>Penal Code</u> § 4002(a)).

The above section refers to a person detained as a witness or held under civil process, or under an order imposing punishment for a contempt, or under <u>Penal Code</u> § 2970

Custody Operations – Policy and Procedures Manual

CHAPTER 2 ADMINISTRATIVE	202. Civil Commitments	
Page: 2 of 3	Revision Date: 1/2017	Review Date: 1/2019

which provide for involuntary treatment of inmate suffering from "severe mental disorders" and qualifying as "mentally disordered offenders (MDO)."

Sexual Violent Predators (SVP) – <u>Welfare and Institution Code</u> §§ 6600 through 6609.2. These sections refer to a person who has been convicted of a sexually violent offense against two or more victims and who has a diagnosed mental disorder that makes a person a danger to the health and safety of others, in that it is likely that he/she will engage in sexually violent criminal behavior again.

IV. **PROCEDURES**:

HOUSING:

- 1. Civil Commitments/Detainees **will nt** be co-mingled with other inmates unless they are compatible with another Civil Commitment/Detainee.
- 2. They will be allowed to view television throughout the day.
- 3. They will be allowed unrestricted use of the dayroom phone.
- 4. They will be allowed access to the shower on a daily basis.

RECREATION AND VISITATION:

- 1. Civil Commitments/Detainees will be allowed to utilize the recreation yard on a schedule that allows for more opportunities than that afforded to other inmates; however, it should not create an undue burden on the staff. A yard schedule will be drafted for approval by the Shift Commander or their designee whenever a civil commitment is incarcerated.
- 2. Civil Commitments/Detainees will be afforded the ability to receive visitors on a schedule that allows for more opportunities than that afforded to other inmates; however, it should not create an undue burden on the staff. A visitation schedule will be drafted for approval by the Shift Commander or their designee, whenever a civil commitment is incarcerated.

TRANSPORTATION:

Civil Commitments/Detainees will be separated from other inmates in the least restrictive manner possible, depending on the seating arrangements available on the particular bus or van, while maintaining security.

Custody Operations – Policy and Procedures Manual

CHAPTER 2 ADMINISTRATIVE	202. Civil Commitments	
Page: 3 of 3	Revision Date: 1/2017	Review Date: 1/2019

CLOTHING:

Civil Commitments/Detainees will be dressed in jail issued clothing for identification and security concerns. These inmates will be afforded clothing exchange on a schedule that allows for more opportunities than that afforded to other inmates; however, it should not create an undue burden on the staff; and in accordance with Title 15, California Code of Regulations.

DOCUMENTATION:

An activity log will be initiated and maintained upon cell placement. This log shall be used to document every opportunity to access showers and yard. All refusals will be documented.

Completed logs will be forwarded to the Classification Unit for review and maintained in the Inmate's Custody Record File.

CHAPTER 2 203. In-Cust ADMINISTRATIVE	203. In-Custody Marriages	
Page 1 of 3 Revision Date: 1/2017	Review Date: 1/2019	
Issued By: Issued Date:	Effective Date:	
1- thy C/ 4973		
Chief Custody Deputy		
Related Orders: N/A		

Custody Operations – Policy and Procedures Manual

I. PURPOSE:

The Sheriff's Office recognizes that there are times when an inmate has the desire to marry while incarcerated. Custody Operations has provided a procedure to accomplish this, without causing undue disruption to jail operations, safety, security and or personnel.

II. POLICY:

All marriages of incarcerated individuals will be approved through Custody Administration. If both parties (individuals) are incarcerated, the marriage will not be authorized.

III. DEFINITIONS:

IV. PROCEDURES:

This procedure has been established to help facilitate the marriage between an inmate and someone who is not incarcerated.

- 1. Inmates requesting to be married will complete the <u>203</u>. Inmate Marriage Request <u>form</u> and forward the completed form to the Administrative Custody Deputy for approval.
- 2. The Administrative Custody Deputy will process and approve/deny the marriage request. All denials will be noted in memorandum form and returned to the inmate.
 - a. Reasons for denial may include, but are not limited to: incorrect documents, insufficient time for request, disciplinary history of the inmate, and safety/security issues.
- 3. All marriages will be performed during the requesting inmate's normal visitation hours. The ceremony will be performed at the visitation booth. The civilian party of the marriage and the person conducting the marriage ceremony must identify to Sheriff's personnel of the pending marriage at the time of visitor registration.

Custody Operations – Policy and Procedures Manual

CHAPTER 2 ADMINISTRATIVE	203. In-Custo	ody Marriages
Page: 2 of 3	Revision Date: 1/2017	Review Date: 1/2019

- 4. It is the inmate's responsibility to ensure that the prospective spouse and the officiant are listed on the pre-approved visitor list prior to the marriage ceremony. No exceptions shall be made.
- 5. A designee from the Custody Administrative Unit will enter the ceremony information into the In-Custody Marriage calendar located in Outlook under Public Folders.
- 6. An email will be forwarded to the Shift Commanders and Senior Custody Deputies on all approved marriages, detailing the date, time and a list of those involved in the ceremony. This email will be provided to the Shift Commanders and Senior Custody Deputies prior to the inmate's visitation time.
- 7. Only the person performing the ceremony and the person being married will be allowed to attend.
- 8. Any paperwork associated with the marriage that requires the inmate's signature will be given to the deputy supervising visitation. The deputy will check the paperwork for any contraband and have the inmate sign the documents. After the signature(s) have been obtained, the documents will be returned to the person performing the ceremony.
- 9. It will be the inmate's, or future spouse's responsibility to obtain a "confidential" marriage license. The county clerk is responsible for determining the eligibility of the persons seeking marriage licenses and for verifying the credentials of the person performing the ceremony.
- 10. The Sheriff's Office will only allow a "confidential" marriage license for inmate marriages (no medical test or witnesses required).
- 11. Ceremonies may be civil or religious, but no religious rites beyond readings are permitted. One bible will be permitted in the visitation area.
- 12. The civilian party must dress in accordance with the visitation policy standards. All standards required for visitation will remain in effect for the marriage ceremony.
- 13. No physical contact or exchanging of rings will be allowed.
- 14. No pictures or recordings of the ceremony will be allowed.
- 15. The Sheriff's Office has the right to refuse any marriage ceremony that could compromise the safety and security of the jail facility, staff or inmates.

Custody Operations-Policy and Procedures Manual	
---	--

CHAPTER 2 ADMINISTRATIVE	203. In-Custody Marriages	
Page: 3 of 3	Revision Date: 1/2017 Review Date: 1/2019	

16. Failure to follow established rules may result in termination of the marriage ceremony.

CHAPTER 2 ADMINISTRATIVE	204. Significant Inc	cident Notifications
Page 1 of 2	Revision Date: 1/2017	Review Date: 1/2019
Issued By:	Issued Date:	Effective Date:
1- thy C/ 4973		
Chief Custody Deputy		
Related Orders: Title 15, CCR § 1044 and 1046;	Lexipol § 346	

Custody Operations – Policy and Procedures Manual

I. PURPOSE:

Custody Operations is a 24-hour operation jail facility with potential for significant and/or emergency incidents, which can occur at any time.

II. POLICY:

All significant and emergency situations can pose a liability threat to the County of Santa Barbara, the Sheriff, and on occasion, others. It is essential that a ranking staff member be alerted at the earliest appropriate opportunity.

III. DEFINITIONS:

Significant Incidents – are described as follows:

- 1. The death of inmate or staff;
- 2. A serious injury to an inmate or staff:
 - a. Anytime an inmate is transported from a court or jail facility to a hospital by ambulance Code-3, it should be considered a significant incident; and
 - b. It is to be considered a significant incident anytime a staff member is medically treated.
- 3. Attempt or actual escape(s);
- 4. Erroneous release;
- 5. Hostage/barricaded inmate situation;
- 6. Assistance is requested from another division or from another agency;
- 7. A notable person is received (i.e., if a judge, politician or celebrity);
- 8. Fire (i.e., whenever the Fire Department is requested to respond); and

Custody Operations – Policy and Procedures Manual

CHAPTER 2 ADMINISTRATIVE	204. Significant Incident Notifications	
Page: 2 of 2	Revision Date: 1/2017	Review Date: 1/2019

9. Anything which should immediately be reviewed by a ranking staff member.

IV. PROCEDURES:

NOTIFICATIONS:

The Unit Lieutenant is the first person to be contacted as soon as possible. In the event that this person is not available, then move on to the Division Commander, Custody Operations Chief Deputy, Undersheriff, and finally the Sheriff. The first ranking staff member will determine if the incident will be passed up the chain of command. He/she may personally pass the word on or direct the subordinate staff member to do so.

Refer to the <u>205. Significant Incident Alert Notification List</u> for appropriate chain of command and telephone numbers.

Notification should be made as soon as sufficient information is available to make an intelligent briefing. To the extent possible, this means advising what, who, why, when, where and how.

NEWS RELEASES:

News releases will not be made without formal approval of the Jail Operations Division Commander. Should members of the media contact the Shift Commander for information, they are to be referred to the Jail Operations Division Commander or designee, or Public Information Officer.

Personnel are to refrain from making comments, statements or conversation to the media or general public, unless authorized to do so by their supervisor.

Santa Barbara County Sheriff's Office Custody Operations – Policy and Procedures Manual

CHAPTER 2 ADMINISTRATIVE	205. Significant Incident Alert /E Notification List	
Page 1 of 2	Revision Date: 07/2018	Review Date: 01/2019
Issued By:	Issued Date:	Effective Date:
1 Wy 4973		
Chief Custody Deputy Related Orders: N/A		
RISK ASSESSMENT UNIT: Commander Fotheringham Lieutenant Brenda Maynard Lieutenant Selim Celmeta Lieutenant Bobby Cobb		
CRIMINAL INVESTIGATIONS BUREAU: Lieutenant Ruben Cintron		
SOUTH COUNTY JAIL OPERATIONS DIV	ISION:	
Commander James Meter		
Main Jail/Medium Security Facility/ Clothing/C Lieutenant Anthony Espinoza Lieutenant Bobby Cobb	<u>FO/Intel/K-9</u> :	
Transportation Unit/Special Operations Respon Lieutenant Richard Zepf Sergeant Guillermo Ramirez	nse Team (SORT):	
CUSTODY SUPPORT DIVISION: Commander Ryan Sullivan		
Inmate Services, Alternative Sentencing Burea Lieutenant Selim Celmeta	au/Classification Unit/DR	<u>C</u>
Programing Dierdre Smith		
Administrative Unit – Administration/Booking- Lieutenant (Vacant)	Records/Maintenance/Ti	raining:
Contract Management – Aramark/ATIMS/Wel Lieutenant Shawn Lammer	Ipath/Food Services/ICS	

Santa Barbara County Sheriff's Office Custody Operations – Policy and Procedures Manual

CHAPTER 2 ADMINISTRATIVE		t Incident Alert ition List
Page: 2 of 2	Revision Date: 07/2018	Review Date: 01/2019

NORTH COUNTY JAIL OPERATION DIVISION

Commander Charles, Powell		
Northern Branch Jail Transition Lieutenant Jefferey Warren		
<u>Northern Branch Jail Operation</u> Lieutenant Brenda Maynard Lieutenant Kenny Callahan		
Chief Deputy Vincent Wasilewski:		
Undersheriff Linver, Sol:		
Sheriff Bill Brown:		
Type of Incident:	 	
Staff Member Notified:	 	
Date and Time:		

CHAPTER 2 ADMINISTRATIVE	206. Significant Incident and In-Custody Deaths	
Page 1 of 5	Revision Date: 1/2017	Review Date: 1/2019
Issued By:	Issued Date:	Effective Date:
1- tily C/ 4973		
Chief Custody Deputy		
Related Orders: GC § 27491.3; IMQ #114, P&P	204	

Custody Operations – Policy and Procedures Manual

I. PURPOSE:

The purpose of this policy is to ensure that deputies respond to significant incidents and incustody deaths in an appropriate and responsible manner and accurate reporting is comprehensive and thorough.

II. POLICY:

In the event of a significant incident (as defined in P&P <u>204. Significant Incident</u> <u>Notifications</u>) or in-custody death (this includes deaths of hospitalized and Alternative Sentencing inmates), and to facilitate adequate and appropriate response which includes complete and accurate reporting, the following procedure will be followed and the appropriate individuals shall be notified immediately.

III. DEFINITIONS:

IV. PROCEDURES:

RESPONSE TO SIGNIFICANT INCIDENT AND IN-CUSTODY DEATHS:

- 1. Deputy Responsibilities:
 - a. The initial responding deputy on scene will immediately assess the situation and request assistance. A deputy shall exercise sound judgment and care with due regard for life and property when responding to an emergency call.
 - b. The On-Duty Supervisor will be immediately notified.
 - c. All significant incident scenes will be treated as a criminal investigation until determined otherwise.
 - d. The initial responding deputy will initiate the original report; all others on scene will submit supplements to the original. All reports shall accurately reflect the identity of the persons involved, all pertinent information seen, heard, or assimilated by any other sense, and any actions taken.
- 2. On-Duty Supervisor Responsibilities: It is the policy of the Sheriff's Office that available supervisory and management control will be exercised over all significant incidents.

Custody Operations – Policy and Procedures Manual

CHAPTER 2	206. Significant Incident and	
ADMINISTRATIVE	In-Custody Deaths	
Page: 2 of 5	Revision Date: 1/2017	Review Date: 1/2019

The On-Duty Supervisor of the initial responding deputy, or if unavailable, the nearest supervisor will be responsible for the following:

- a. Immediately ascertain all reasonably available information to continuously assess the situation and risk factors associated with the incident, in order to ensure that all policies established by Custody Operations and Lexipol are adhered to;
- b. Exercise management and control of the incident even if not engaged in it;
- c. Ensure that the number of deputies responding are no more than necessary to maintain security and control;
- d. Ensure that the proper radio communication is being used; and
- e. Ensure all documentation is complete and accurate.

The supervisor has the final responsibility for the coordination and control of an incident, and shall be in overall command until relieved by a Lieutenant.

SECURING THE SCENE AND INVESTIGATION PROCEDURES:

If a death or serious injury occurs as the result of a suicide (attempt), accident, or criminal act, preservation of the crime scene is essential. It will be the responsibility of Custody Operations personnel to isolate the area immediately after determining that a subject is deceased, or has been removed from the area for purposes of transportation to a hospital, in an effort to save his/her life. All reasonable efforts will be made to prevent any physical evidence from becoming contaminated.

- 1. For investigative purposes, information contained within the Inmate's Custody Record File and medical file will be made available to authorized Santa Barbara County Sheriff's investigative personnel. This procedure applies to those cases where a death or serious injury occurs and the patient-doctor privilege is not compromised.
- 2. <u>Government Code</u> § 27491.3 requires all personal property belonging to the deceased inmate be collected, inventoried, and an appropriate receipt prepared for the Coroner's Bureau deputy to sign when he/she takes possession of the property from the On-Duty Supervisor.

PREVENT CONTAMINATION OF EVIDENCE AND PREVENT DESTRUCTION OF INFORMATION:

In order to prevent contamination of any evidence, and also to prevent destruction of any information that may aid in the investigation, the following steps will be taken by the jail staff:

Custody Operations – Policy and Procedures Manual

CHAPTER 2 ADMINISTRATIVE		nt Incident and dy Deaths
Page: 3 of 5	Revision Date: 1/2017	Review Date: 1/2019

- 1. All monies belonging to the inmate(s) will be handed over to the On-Duty Supervisor in an appropriate money envelope. The On-Duty Supervisor will maintain the money until released to the investigator.
- 2. All property to include, personal, clothing and bulk property, will be handed over to the On-Duty Supervisor. They will release all property to the investigating deputies, or a deputy of their designation, totally intact. At no time will personnel of Custody Operations open the property bag(s).
- 3. If the death of an inmate occurs outside a cell, the cell will be locked and sealed until investigating deputies are prepared to search it. Other occupants of the cell will not be allowed to return to the cell for any reason until the investigating deputies give their approval. Investigators will conduct a thorough search of the cell and any property belonging to the deceased will be gathered at that time.
- 4. If the death occurs inside a cell, the cell will immediately be locked and sealed until investigators complete collecting evidence and searching the cell. Other occupants of the cell will be searched and secured in a different location, and will not be allowed to return to the cell for any reason until the investigating deputies give their approval.
- 5. The On-Duty Supervisor will complete the <u>206. In-Custody Death/Serious Injury</u> <u>Checklist</u> and ensure all proper log entries are made pertaining to the death.
- 6. In any criminal investigation, witnesses, suspects, informants, etc., will be separated for subsequent interviews. A list of individuals who may possess pertinent information relative to the investigation will be provided to the responding Risk Assessment Unit (RAU)/Criminal Investigations Division (CID) personnel.
- 7. The On-Duty Supervisor will coordinate the activities of the investigation with the onscene RAU and CID personnel. Complete cooperation will be extended to the deputies during their investigation.
- 8. The On-Duty Supervisor will see that all deputies involved in the incident write a report (one report by the primary deputy, supplemental reports by the remaining involved deputies) stating, <u>in detail</u>, their actions concerning the incident.

NOTIFICATIONS:

1. Refer to the <u>205. Significant Incident Alert Notification List</u>.

Custody Operations – Policy and Procedures Manual

CHAPTER 2	206. Significant Incident and	
ADMINISTRATIVE	In-Custody Deaths	
Page: 4 of 5	Revision Date: 1/2017	Review Date: 1/2019

- 2. The Jail Operations Supervisor will contact the CID Lieutenant.
- 3. In the event of a serious injury/illness where death is likely to occur, the Jail Operations Lieutenant or designee will make every attempt to notify the inmate's family.
- 4. In the event of a death, it shall be the responsibility of the Coroner's Bureau to notify the inmate's next of kin.

SECONDARY NOTIFICATIONS:

Within ten (10) days after an in-custody death, the Coroner's Bureau shall report, in writing, to the California Attorney General's Office, on behalf of Custody Operations, all the facts in their possession concerning the death, as required by Government Code § 12525.

In addition to notifying the California Attorney General's Office, Custody Operations shall notify the following agencies within ten (10) days of the in-custody death, pursuant to applicable State Law or County Ordinance:

- 1. Santa Barbara County Board of Supervisors
- 2. Santa Barbara County Grand Jury
- 3. California Youth Authority (juvenile death)

MEDICAL REVIEW:

In the event of an in-custody death (excluding Alternative Sentencing inmates), a medical review will be conducted within thirty (30) days of the death. This review will be performed to thoroughly assess the conditions surrounding the inmate's death. The review team shall include the county health authority or their designee, Administrative Lieutenant or designee, responsible physician and other health care and supervision staff who are relevant to the incident. This includes Mental Health psychiatrist and County Counsel.

NEWS RELEASES:

Should members of the media contact the Shift Commander for information, they are to be referred to the Public Information Officer.

Santa Barbara County Sheriff's Office Custody Operations – Policy and Procedures Manual

CHAPTER 2 ADMINISTRATIVE	-	nt Incident and dy Deaths
Page: 5 of 5	Revision Date: 1/2017	Review Date: 1/2019

Personnel are to refrain from making comments, statements or conversation to the media or general public unless authorized to do so by their supervisor.

CHAPTER 2 ADMINISTRATIVE	207. Court Orders for Temporary Releases	
Page 1 of 2	Revision Date: 01/2017	Review Date: 01/2019
Issued By:	Issued Date:	Effective Date:
1- thy C/ 4973		
Chief Custody Deputy		
Related Orders: N/A		

Custody Operations – Policy and Procedures Manual

I. PURPOSE:

This policy is developed to establish guidelines and procedures for processing court orders for the temporary release of an inmate.

II. POLICY:

To ensure that all interested parties have the opportunity to be fully informed, as to the circumstances and risks of the temporary release of an inmate, all court orders for the temporary release of inmates will be thoroughly reviewed by Custody Operations to ensure the inmate meets criteria for the release. It is important to maintain the safety of the community. To achieve this, inmates must be screened for potential escape, violence or any other risk, prior to any temporary release.

III. DEFINITIONS:

IV. PROCEDURES:

Prior to seeking the temporary release of an inmate, the inmate's defense counsel shall contact the Inmate Reception Center and ask to speak with the on-duty Classification Unit deputy.

The Inmate Reception Center number is 1-805-681-4715. This number is operating 24/7 and is not available to the general public.

The Classification Unit deputy will immediately do a query to assess the inmate's risk status. The assessment will include a review of the Inmate's Custody Record File for any pending or sentenced charges, holds, victims, etc. that would present potential risks; the classification file will be reviewed to assess escape risk and disciplinary status.

The Classification Unit deputy is authorized by the Sheriff's Office to verbally provide the defense counsel with his/her recommendation as to whether or not the department believes the inmate should be considered for temporary release from custody. The Classification Unit deputy will e-mail or fax the recommendation to the respective defense counsel. A copy will be forwarded to the Operations Lieutenant or designee for review.

Custody Operations – Policy and Procedures Manual

CHAPTER 2	207. Court Orders for Tempora	
ADMINISTRATIVE	Releases	
Page: 2 of 2	Revision Date: 01/2017	Review Date: 01/2019

This process should not take longer than one (1) hour from the initial query from the defense counsel. If there is a delay of more than one (1) hour from the Sheriff's Office, the defense counsel may proceed with this protocol absent a recommendation from the Sheriff's Office.

The defense counsel will contact the District Attorney's Office and provide all relevant information obtained from the Sheriff's Office regarding the request for temporary release. The Deputy District Attorney will inform the defense counsel whether he/she believes the inmate should be considered for temporary release from custody.

The defense counsel will provide the court with the information received from the Sheriff's Office and inform the court of the recommendations of both the Sheriff's Office and the District Attorney's Office.

When an order issued by the court for the temporary release of an inmate is received, the document will be reviewed for the following information and authenticity:

- 1. Judge's signature;
- 2. District Attorney's signature;
- 3. Defense attorney's signature;
- 4. Dates, times and place for release and return; and
- 5. Court Seal on the back (original only).

A copy of the court order will be forwarded to the Administrative Lieutenant or designee for review. If unavailable, the Jail Operations Lieutenant will review. If both are unavailable, either Lieutenant will be contacted by phone.

In the event a temporary release is authorized and it is determined the inmate MUST be accompanied by deputies, it is the responsibility of the inmate to pay for the cost of the armed escort. Costs to include, but may not be limited to, hourly wage plus any overtime necessary. The inmate must have the money in his/her Inmate Trust Account prior to the transport.

If there are any concerns regarding the release of the inmate, County Counsel is to be contacted immediately. If County Counsel is unavailable, the Jail Operations Division Commander or designee, will be notified.

CHAPTER 2 ADMINISTRATIVE	208. Prison Rape Elimination Act (PREA)	
Page 1 of 19	Revision Date: 07/2018	Review Date: 01/2019
Issued By:	Issued Date: 06/29/2016	Effective Date: 06/29/2016
Chief Custody Deputy		
Related Orders: 28 CFR Part 115; Lexipol § 602.2.2; (4)	P&P 363 & 364, Title II – AI	DA; AB 1312 264.2 (b)(1) &

Custody Operations – Policy and Procedures Manual

I. PURPOSE:

This policy provides guidance for complying with the Prison Rape Elimination Act of 2003 (PREA) established standards (PREA Rule) to prevent, detect and respond to sexual misconduct, which includes sexual abuse, assault, contact, harassment and retaliation against detainees or inmates in the Santa Barbara County Sheriff's Offices, Custody Facilities. (28 CFR 115.11)

II. POLICY:

The Santa Barbara County Sheriff's Office has zero tolerance towards all forms of sexual misconduct. (28 CFR 115.11) The Sheriff's Office will not tolerate retaliation against any person who reports sexual misconduct or who cooperates with a sexual misconduct investigation. (28 CFR 115.67)

The Santa Barbara County Sheriff's Office shall employ or designate an upper-level, agencywide PREA coordinator with sufficient time and authority to develop, implement and oversee agency efforts to comply with the PREA standards in all of its facilities. (28 CFR 115.11 (b))

The Santa Barbara County Sheriff's Office shall ensure adequate screening methods are applied during the hiring and promotional process to insure all persons considered are sufficiently screened for prior acts of sexual misconduct and/or involved in PREA-related incidents. (28 CFR 115.17)

The Sheriff's Office will take immediate action to protect detainees and inmates who are reasonably believed to be subject to a substantial risk of imminent sexual abuse. (28 CFR 115.62)

III. DEFINITIONS:

Bisexuality – A person who feels physically and emotionally attracted to people of the same and other genders.

Custody Operations – Policy and Procedures Manual

CHAPTER 2 ADMINISTRATIVE	•	e Elimination Act REA)
Page: 2 of 19	Revision Date: 07/2018	Review Date: 01/2019

Gender Non-Conforming – a person whose appearance or manner does not conform to traditional societal gender expectations.

Homosexuality- A person who feels physically and emotionally attracted to the same gender.

Intersex – A person whose sexual or reproductive anatomy or chromosomal pattern does not seem to fit typical definitions of male or female. Intersex medical conditions are sometimes referred to as disorders of sex development. (28 CFR 115.5)

PREA Announcement - Announcement shall be made at the beginning of each shift. The announcement will notify the inmates that male and female staff may be walking through the module throughout the shift. This announcement shall be carried out in **all** modules regardless of gender.

SEXUAL ABUSE - Includes but is not limited to: subjecting any inmate/detainee to any sexual act or contact between staff, volunteer, contractor, facility representative or inmate/detainee by force, persuasion, inducement, or enticement; any sexual act or contact in which staff, volunteer, contractor or facility representative participates or forces any inmate/detainee; subjecting an inmate who is incapable of giving consent by reason of the supervision or custodial status, physical or mental state; or rape, sexual molestation, prostitution or other form of sexual exploitation. Sexual assault and sexual harassment are forms of sexual abuse.

Sexual abuse of an inmate, detainee, or resident by another inmate, detainee, or resident includes any of the following acts, if the victim does not consent, is coerced into such act by overt or implied threats of violence, or is unable to consent or refuse:

- 1. Contact between the penis and the vulva or the penis and the anus, including penetration, however slight;
- 2. Contact between the mouth and the penis, vulva, or anus;
- 3. Penetration of the anal or genital opening of another person, however slight, by a hand, finger, object, or other instrument; and
- 4. Any other intentional touching, either directly or through the clothing, of the genitalia, anus, groin, breast, inner thigh, or the buttocks of another person, excluding contact incidental to a physical altercation.

CHAPTER 2 ADMINISTRATIVE	•	e Elimination Act EA)
Page: 3 of 19	Revision Date: 07/2018	Review Date: 01/2019

5. All forms of sexual harassment.

Sexual abuse of an inmate, detainee, or resident by a staff member, contractor, or volunteer includes any of the following acts, with or without consent of the inmate, detainee, or resident:

- 1. Contact between the penis and the vulva or the penis and the anus, including penetration, however slight;
- 2. Contact between the mouth and the penis, vulva, or anus;
- 3. Contact between the mouth and any body part where the staff member, contractor, or volunteer has the intent to abuse, arouse, or gratify sexual desire;
- 4. Penetration of the anal or genital opening, however slight, by a hand, finger, object, or other instrument that is unrelated to official duties or where the staff member, contractor, or volunteer has the intent to abuse, arouse, or gratify sexual desire;
- 5. Any other intentional contact, either directly or through the clothing, of or with the genitalia, anus, groin, breast, inner thigh, or the buttocks, that is unrelated to official duties or where the staff member, contractor, or volunteer has the intent to abuse, arouse, or gratify sexual desire.
- 6. Any attempt, threat, or request by a staff member, contractor, or volunteer to engage in the activities described in numbers one (1) through five (5) of this definition;
- 7. Any display by a staff member, contractor, or volunteer of his or her uncovered genitalia, buttocks, or breast in the presence of an inmate, detainee, or resident, and
- 8. Voyeurism by a staff member, contractor, or volunteer.
- 9. All forms of sexual harassment.

Sexual Abuse Response Team (S.A.R.T) – Specialized coordinated response team to provide services for victims of sexual assaults. S.A.R.T. services provide the gathering of physical forensic evidence (rape kit); educate/assess medical needs in conjunction with initiating psychological assistance providers for victims and suspects.

Sexual Assault – A component of sexual abuse. Any sexual touching or contact, including but not limited to rape or sodomy.

Custody Operations – Policy and Procedures Manual

CHAPTER 2 ADMINISTRATIVE	•	e Elimination Act REA)
Page: 4 of 19	Revision Date: 07/2018	Review Date: 01/2019

Sexual Contact – Behavior that includes, but is not limited to, all forms of sexual contact, intentional sexual touching or physical contact in a sexual manner, either directly or through clothing, of the, anus, groin, breasts, inner thighs, buttocks, with or without

The consent of the person; or any touching or voyeuristic viewing with the intent to arouse, humiliate, harass, degrade, or gratify the sexual desire of any person. Physical contact incidental to a physical altercation may be excluded.

Sexual Harassment – A component of sexual abuse. Repeated and unwelcome physical or sexual advances; requests for sexual favors; verbal comments, gestures or actions of a derogatory or offensive sexual nature by a detainee, inmate or resident that are directed toward another; repeated verbal comments or gestures of a sexual nature to a detainee, inmate or resident by a staff member, contractor or volunteer, including demeaning references to gender, sexually suggestive or derogatory comments about body or clothing, or obscene language or gestures. (28 CFR 115.6)

Sexual Misconduct – Any behavior or act of a sexual nature directed towards an inmate/detainee.

Transgender - A person whose gender identity (i.e., internal sense of feeling male or female) is different from the person's assigned sex at birth. (28 CFR 115.5)

Voyeurism by a staff member, contractor, or volunteer – An invasion of privacy of an inmate, detainee, or resident by staff for reasons unrelated to official duties, such as peering at an inmate who is using a toilet in his or her cell to perform bodily functions; requiring an inmate to expose his or her buttocks, genitals, or breasts; or taking images of all or part of an inmate's naked body or of an inmate performing bodily functions.

IV. PROCEDURES:

STAFF TRAINING:

The Santa Barbara County Sheriff's Office shall conduct initial/refresher training for all sworn, civilian, medical, contractors and volunteers in the prevention, identifying and response to all PREA related incidents and/or allegations of sexual misconduct including sexual assault, abuse, contact or harassment, . All staff members shall receive PREA specific training within one (1) year of their appointment and are required to receive refresher updates for all policy changes.

All PREA-related training attendance records will be documented by the Training Bureau. The PREA coordinator shall oversee all PREA-related training to insure departmental consistency

Custody Operations – Policy and Procedures Manual

CHAPTER 2 ADMINISTRATIVE	•	e Elimination Act REA)
Page: 5 of 19	Revision Date: 07/2018	Review Date: 01/2019

to PREA rule. A signed acknowledgement of understanding the "Zero Tolerance" policy shall be documented and maintained by the PREA coordinator. (28 CFR 115.31 (a) 1; 28 CFR 115.31 (c) 1; 28 CFR 115.31 (c) 3; 28 CFR 115.31 (d) 1; 28 CFR 115.32 (a); 28 CFR 115.32 (b) 1; 28 CFR 115.35 (a) 1; 28 CFR 115.35 (d))

INMATE EDUCATION:

The use of audio and video training information shall be provided in English and Spanish translation with subtitles to the inmate population while in custody. PREA "Awareness" pamphlets shall be provided to all inmates, via the Inmate Handbook, at time of intake into the facility. This information shall identify the Santa Barbara County Sheriff's Office "Zero Tolerance" policies and the resources available for the reporting of PREA-related incidents through direct or indirect sources; refer to MOU with Standing Together to End Sexual Assault (previously known as Santa Barbara Rape Crisis Center). (28 CFR 115.33 (d) 1; 28 CFR 115.33 (f) 1; Title II-Americans with Disabilities Act (ADA))

The use of audio and video training shall be conducted on a continual basis in conjunction with daily scheduled jail rules video, airing logs shall document times and dates aired to jail population. Individualized training provisions for individuals with hearing and/or vision impairments shall be provided by the ADA coordinator. (28 CFR 115.33 (a) 1; 28 CFR 115.33 (c) 2; 28 CFR 115.33 (e) 1)

AMERICANS WITH DISABILITIES (ADA) PROVISIONS:

In compliance with the Americans with Disabilities Act, the use of sign language interpreters, Video Remote Interpreting, TDD/TTY devices and/or amplified hearing devices may be necessary for the hearing impaired. Provisions to meet ADA needs shall be provided at the earliest availability.

In the event of visual impairment, the use of audio devices in conjunction with verified verbal communication shall be provided and method of provision documented in the Jail Management System (JMS) and forwarded to the ADA coordinator for the purpose of compliance.

For the purpose of this policy ADA standards for the individuals with disabilities other than the hearing/visually impaired shall be addressed on an individual basis and subject to additional unforeseen actions being required to fulfill the individual's needs.

Custody Operations – Policy and Procedures Manual

CHAPTER 2 ADMINISTRATIVE	•	e Elimination Act (EA)
Page: 6 of 19	Revision Date: 07/2018	Review Date: 01/2019

PREVENTION PLANNING:

Each Facility Commander shall ensure that intermediate level or higher supervisors and managers conduct unannounced rounds to identify and deter staff, volunteers, and contractors from sexual misconduct. These rounds must be conducted during both day shift and night shift if the facility operates during both shifts. These rounds shall be documented on the facility recap. Staff is prohibited from alerting other staff members that these supervisory/managerial rounds are being conducted, unless such announcement is related to the legitimate operational functions of the facility. (28 CFR 115.13)

Inmates shall be able to shower, perform bodily functions, and change clothing without nonmedical staff of the opposite gender viewing their breasts, buttocks, or genitalia, except in exigent circumstances or when such viewing is incidental to routine cell checks. Staff of the opposite gender are required to announce their presence when entering an inmate housing unit outside of exigent circumstances and/or routine cell checks. The PREA announcement shall still occur at the beginning of each shift in all modules regardless of gender. (28 CFR 115.15)

Except for exigent circumstances, no inmate shall be placed in any safety cell, observation cell or housing unit without some form of clothing. If it is deemed necessary to remove all clothing, a safety cell smock will be provided. The use of a safety cell smock shall be documented on the log and/or on the module recap. The shift commander shall be notified of the use of a safety cell smock.

The agency shall make every effort to ensure that inmates with disabilities and/or inmates with limited English language ability are provided with information regarding PREA, including the agency's efforts to prevent, detect and respond to sexual misconduct and with how they can report an instance of sexual misconduct (28 CFR 115.16). Such information will be provided in formats accessible to all inmates, including those who are limited English proficient, deaf, visually impaired, or otherwise disabled, as well as to inmates who have limited reading skills. (28 CFR 115.33)

All inmates shall be assessed during an intake screening and upon transfer to another facility for their risk of being sexually abused by other inmates or sexually abusive toward other inmates. Intake screening shall ordinarily take place within 72 hours of arrival at the facility. Such assessments shall be conducted using an objective screening instrument. The initial screening shall consider prior acts of sexual abuse, prior convictions for violent offenses, and history of prior institutional violence or sexual abuse, as known to the agency, in assessing inmates for risk of being sexually abusive. (28 CFR 115.41)

Custody Operations – Policy and Procedures Manual

CHAPTER 2 ADMINISTRATIVE	•	e Elimination Act EA)
Page: 7 of 19	Revision Date: 07/2018	Review Date: 01/2019

The intake screening shall consider, at a minimum, the following criteria to assess inmates for risk of sexual victimization:

- 1. Whether the inmate has a mental, physical, or developmental disability;
- 2. The age of the inmate;
- 3. The physical build of the inmate;
- 4. Whether the inmate has previously been incarcerated;
- 5. Whether the inmate's criminal history is exclusively nonviolent;
- 6. Whether the inmate has prior convictions for sex offenses against an adult or child;
- 7. Whether the inmate is or is perceived to be homosexual, bisexual, transgender, intersex, or gender nonconforming;
- 8. Whether the inmate has previously experienced sexual victimization;
- 9. The inmate's own perception of vulnerability; and
- 10. Whether the inmate is detained solely for civil immigration purposes.

An inmate's risk level shall be reassessed when warranted due to a referral, request, incident of sexual abuse, or receipt of additional information that bears on the inmate's risk of sexual victimization or abusiveness. Inmates may not be disciplined for refusing to answer, or for not disclosing complete information in response to, questions asked during the initial screening process. (28 CFR 115.41)

If during the screening process an inmate indicates they have experienced prior sexual victimization, whether it occurred in an institutional setting or in the community, staff shall ensure that the inmate is offered a follow-up meeting with a medical or mental health practitioner within fourteen (14) days of the intake screening. (28 CFR 115.81)

If the screening indicates a jail or prison inmate has previously been subjected to sexual abuse while incarcerated in another institutional setting, staff shall conduct an investigation documenting the incident. This information shall be referred to the facility or institution identified in the allegation(s) for reporting purposes. (28 CFR 115.22 (b) 1)

Custody Operations – Policy and Procedures Manual

CHAPTER 2 ADMINISTRATIVE	•	e Elimination Act REA)
Page: 8 of 19	Revision Date: 07/2018	Review Date: 01/2019

If an inmate is identified as previously having perpetrated sexual abuse, whether it occurred in an institutional setting or in the community, staff shall ensure that the inmate is offered a follow-up meeting with a mental health practitioner within fourteen (14) days of the intake screening. (28 CFR 115.81) An immediate referral shall be made to the agency PREA coordinator.

Any information related to sexual victimization or abusiveness that occurred in an institutional setting shall be strictly limited to medical and mental health practitioners and other staff, as necessary, to inform treatment plans and security and management decisions, including housing, bed, work, education, and program assignments, or as otherwise required by federal, state, or local law. (28 CFR 115.81)

Medical and mental health practitioners shall obtain informed consent from inmates before reporting information about prior sexual victimization that did not occur in an institutional setting, unless the inmate is under the age of eighteen (18). (28 CFR 115.81)

SEXUAL ASSAULT AWARENESS:

While some sexual assaults will be easily identified, many will require sensitive investigation to verify that an assault occurred, as most inmates do not want anyone to know they have been assaulted. Jail staff may hear of an inmate being threatened, having been sexually assaulted, or observe unexplained injuries. Other signs may include changes in physical behavior due to injuries, or abrupt personality changes such as withdrawal or suicidal behavior. The following guidelines may be used to provide assistance to a suspected inmate victim:

- 1. Jail staff should question a suspected inmate victim without jeopardizing the inmate's safety, identity and confidence by removing them from the immediate area.
- 2. Ask the suspected inmate victim open-ended questions in an attempt to give him/her the opportunity to talk about the assault.
- 3. If there are no indications of harassment or an assault, advise the inmate that he/she can contact a deputy, medical staff, mental health staff, or the Standing Together to End Sexual Assault Hotline at 1-805-564-3696, in the event of an assault or harassment.
- 4. If an inmate claims to have been sexually harassed or assaulted, it is important that all contacts with the inmate be professional and nonjudgmental in nature. Advise the inmate of services available and determine what services the inmate needs. It is

Custody Operations – Policy and Procedures Manual

CHAPTER 2 ADMINISTRATIVE	•	e Elimination Act REA)
Page: 9 of 19	Revision Date: 07/2018	Review Date: 01/2019

important for the inmate's safety and health that this is provided as soon as possible. The incident shall be documented without delay.

REPORTING:

An occurrence of sexual misconduct, which includes sexual assault, sexual abuse, sexual contact, sexual harassment or retaliation may be reported in the following ways: (28 CFR 115.51)

- 1. To any sworn staff member;
- 2. To any civilian staff member, including medical staff, mental health staff, clergy, etc.;
- 3. To the Santa Barbara Sheriff's Sexual Assault Crisis Message Center by following inmate phone prompts to dial "*333" or by dialing 1-805-681-4077 from any inmate telephone, free of charge;
- 4. To any third party, including, but not limited to an agency not affiliated with the Sheriff's Office, such as the Standing Together to End Sexual Assault Hotline at 805-564-3696 from any inmate telephone, free of charge; (28 CFR 115.54)
- 5. Family, friends, and/or members of the community may anonymously report incidents through the "PREA Hot-Line" by calling 805-681-4077. PREA reporting information is available on-line through the Santa Barbara County Sheriff's Office website www.sbsheriff.org.
- 6. By completing and submitting an inmate request, grievance, letter or any other medium addressed to any staff member.
- 7. Jail staff shall accept all forms of reports, to include, but not limited to, verbally, in writing, anonymously and from third parties. All reports shall be documented without delay, regardless of whether or not the inmate requests to remain anonymous.
- 8. If Custody staff wishes to report sexual abuse, assault, or harassment by another staff member, they should do so through their immediate supervisor and may do so privately if necessary through use of the Sheriff's PREA Hotline by calling 1-805-681-4077 ext. 4077.
- 9. The Shift Commander, or designee, will be responsible for checking voicemail messages on the Santa Barbara County Sheriff's Sexual Assault Crisis Message Center

Custody Operations – Policy and Procedures Manual

CHAPTER 2 ADMINISTRATIVE	•	e Elimination Act REA)
Page: 10 of 19	Revision Date: 07/2018	Review Date: 01/2019

at least once per shift. Instructions for utilizing this mailbox shall be posted in the Shift Commander's Office within the Main Jail. All messages will be fully investigated and documented. Should a message be received from another facility, the Shift Commander will notify the supervisor on duty at that facility and they will ensure that a full investigation is completed. Staff, volunteer and contractors shall report all allegations of sexual misconduct against inmates/detainees, so an investigation can be done for all allegations, to determine the validity of the accusation.

The agency shall not rely on inmate interpreters, inmate readers, or other types of inmate assistants except in limited or exigent circumstances where an extended delay in obtaining an effective interpreter could compromise the inmate's safety, the performance of first responder duties, or hinder the investigation of the inmate's allegations. Under exigent circumstances, when inmate translators are utilized, the capacity and scope of the investigations shall be limited and documented. (28 CFR 115.16 (c) 1)

REPORTING FALSE CLAIMS

Inmates knowingly reporting a false claim or grievance against another inmate, staff member, civilian staff member, or volunteer staff, shall face disciplinary actions in compliance with "Inmate Disciplinary Policy" standards. (P&P 363 - Inmate Discipline) (28 CFR 115.51)

DEPUTY INTERVENTION AND INVESTIGATION FOR SEXUAL ABUSE/ASSAULT:

Investigative steps will vary based upon the timeline of the inmate's abuse/assault. However, regardless of the timeline, a thorough investigation shall be documented and completed in all cases of reported harassment or assault. It is important that all contact with sexual abuse/assault inmates be professional and nonjudgmental.

- 1. Identify and place the inmate in a secure protective area with no access to running water, until he/she can be brought to the medical treatment room. Request medical staff to respond immediately.
- 2. Notify your immediate shift supervisor. Secure the crime scene and ask for assistance. The reporting deputy is in charge of directing the investigation. The sergeant will assign deputies to protect the crime scene; gather witnesses and keep them separated until interviewed; identify and isolate the assailant(s); and any other duties related to the crime.
- 3. A thorough investigation will be conducted and documented, regardless if the inmate has made a decision to press charges or requests anonymity. The shift supervisor will

Custody Operations – Policy and Procedures Manual

CHAPTER 2 ADMINISTRATIVE	•	e Elimination Act EA)
Page: 11 of 19	Revision Date: 07/2018	Review Date: 01/2019

notify the Criminal Investigations Division (CID) and request a detective to respond, if necessary.

- 4. Bring the inmate to a medical treatment room for a medical evaluation immediately. The medical staff will perform first aid treatment and refer the inmate to be taken to the hospital for evaluation. Standing Together to End Sexual Assault shall be notified prior to departing to the hospital. Refer to <u>Lexipol</u> § 602.2.2.
- 5. If the abuse/assault occurred within one-hundred and twenty (120) hours, the inmate is not to shower, wash, drink, eat, change clothing/under garments, or defecate until he/she has been examined at the hospital. The inmate should be asked if he/she has partaken in any of these activities prior to reporting. This information shall be included in the report as well as supplied to the physician. (28 CFR 115.21 (a) 3)
- 6. The victim has the right to have a sexual assault counselor and a support person of the victim's choosing present at any medical evidentiary or physical examination and interviews. (AB1312 264.2 (b)(1)) A support person may be excluded from a medical evidentiary or physical examination if the custody deputy or medical provider determines that the presence of that individual would be detrimental to the purpose of the examination. (AB1312 264.2 (4)) The support person of the victim's choosing shall adhere to the same rules and guidelines as stated in the SBSO Custody Operation P&P 364 Inmate Visitation Sect.4(1)(3)(4) Personal Visitor Rules. The Shift Commander or designee can deny a support person if said person is deemed to be a detriment to examinations or poses a threat to the safety and security of the facility.
- 7. The investigating deputy, or supervisor, will ensure that the victim is offered access to a forensic medical examination, without cost to the inmate. The department shall provide a coordinated response effort by initiating the services of the S.A.R.T. unit with implied consent from the involved parties. All forensic medical examinations will be conducted by Sexual Assault Forensic Examiners (SAFE) or Sexual Assault Nurse Examiners (SANE) when possible. If SAFE or SANE cannot be made available, the examination can be performed by other qualified medical practitioners. The agency shall document its efforts to provide SAFE or SANE examinations. (28 CFR 115.21 (c) 2; 28 CFR 115.21 (c) 3; 28 CFR 115.21 (c) 4; 28 CFR 115.21 (c) 5; 28 CFR 115.65)
- 8. The deputy who made the discovery, or who it was reported to, shall be responsible for interviewing the inmate and accompanying him/her to the hospital, unless directed otherwise by the shift supervisor or designee.

Custody Operations – Policy and Procedures Manual

CHAPTER 2 ADMINISTRATIVE	•	e Elimination Act EA)
Page: 12 of 19	Revision Date: 07/2018	Review Date: 01/2019

- 9. The inmate may not want to report the name of the assailant(s), but he/she is, nevertheless, entitled to protection as well as medical and mental health treatment and support services, at no cost to the inmate.
- 10. The investigating deputy and victim advocate (Standing Together to End Sexual Assault Staff) will remain with the inmate and accompany him/her to the hospital. (28 CFR 115.21 (e)1) Prior to leaving the jail facility prepare for evidential material gathering to occur during the medical examination process. Collect all the inmate's clothing for evidence by separating each piece of clothing in paper bags, marking each bag for future identification. Provide the inmate a change of clothing for the return trip to the jail. (28 CFR 115.21 (a) 3).
- 11. While at the hospital, you must obtain the attending physician's identifying information for your report. The investigating deputy should also get the physicians medical opinion regarding the injuries and assault, as this is imperative to the investigation.
- 12. The investigating deputy, or supervisor, will ensure that the victim is offered access to a victim advocate. If the inmate requests a victim advocate, they are to be permitted to be with the inmate during the forensic medical exam and throughout the investigation process. Access to the inmate shall be made available upon return to the jail facility as well. The advocate's role during this process is to provide emotional support, crisis intervention, information, and referrals. (28 CFR 115.21).
- 13. The deputy accompanying the inmate to the hospital will accept the Sexual Assault Evidence Kit from the attending physician at the conclusion of the examination for future placement into evidence.
- 14. Notify the PREA Coordinator, via email, with a summary of the incident and a case number.
- 15. If there is a suspect, the Classification unit will house the suspect by his/herself in an administrative segregation cell until the investigation is concluded. To determine if an investigation is complete, contact the PREA Coordinator.
- 16. As with any other criminal investigation, information related to cases of sexual misconduct are of a confidential nature and should only be discussed with those involved in the case. (28 CFR 115.61)

DEPUTY INTERVENTION AND INVESTIGATION FOR SEXUAL HARASSMENT AND SEXUAL CONTACT

Custody Operations – Policy and Procedures Manual

CHAPTER 2 ADMINISTRATIVE	•	e Elimination Act (EA)
Page: 13 of 19	Revision Date: 07/2018	Review Date: 01/2019

A thorough investigation shall be documented and completed in all cases of reported sexual harassment or sexual contact. It is important that all contact with inmates be professional and nonjudgmental. Be sure that the following is done at the beginning of the investigation.

- 1. Find the inmate(s) and place them in a safe and secure holding area. Keep all involved persons separate to maintain the integrity of the investigation.
- 2. Have medical staff examine inmate(s) and treat injuries if necessary.
- 3. Offer access to jail mental health staff and/or an advocate from Standing Together To End Sexual Assault.
- 4. Notify your immediate supervisor.
- 5. A thorough investigation will be conducted and documented, regardless if the inmate has made a decision to press charges or requests anonymity.
- 6. The inmate may not want to report the name of the assailant(s), but he/she is, nevertheless, entitled to protection as well as medical and mental health treatment and support services, at no cost to the inmate.
- 7. As with any other criminal investigation, information related to cases of sexual misconduct are of a confidential nature and should only be discussed with those involved in the case. (28 CFR 115.61)
- 8. Notify the Classification Unit.
- 9. Notify the PREA Coordinator, via email, a summary of the incident.

PREA HOTLINE

The Shift Commander or designee shall monitor the PREA Hotline via the telephone provider Notification System throughout the shift. Upon the receipt of an "Urgent Notification Message" email from our telephone provider, the Shift Commander or designee shall listen to the recorded message via telephone and/or the tele-communications provider's website. The Shift Commander or designee shall make an entry in the comments area of the call stating the nature of the call and any actions taken. CHAPTER 2 ADMINISTRATIVE

Page: 14 of 19

TYPES OF DOCUMENTATION

- 1. Tele-communications provider's website comments section.
- 2. ARS when a case number is appropriate.
- 3. Memorandum when asked for by the PREA Coordinator.

CIVILIAN STAFF INTERVENTION:

An inmate may notify a civilian staff member of sexual misconduct that has occurred. If the inmate notifies a civilian staff member, the following guidelines are to be followed:

- 1. If an inmate claims to have been involved in a sexual misconduct, it is important that all contacts with the inmate be professional and nonjudgmental. Advise the inmate of services available and determine what services the inmate needs. It is important for the inmate's safety and health that this is provided as soon as possible.
- 2. As soon as the inmate is safe, notify the Shift Commander. You must speak directly to the Sergeant or Lieutenant in charge. (28 CFR 115.61)

SECURING THE ASSAILANT(S) (Inmate Suspect):

- 1. Identify and if possible, isolate the suspect. Make sure he/she is not placed with any other inmates. The suspect should be placed in an area with no access to water to potentially preserve evidence.
- 2. If the assault occurred within a time period that still allows for the collection of physical evidence, the suspect shall not be allowed to shower, wash, drink, eat, or use the toilet. The suspect shall remain under constant and continuous supervision to ensure none of these activities occur.
- 3. Collect the suspect(s) clothing for evidence. If clothing is wet, hang in a secure area until dry, then place each piece of clothing into a separate paper bag and mark it for identification. Give the suspect(s) a change of clothing.
- 4. All other collection of evidence will be conducted by or at the direction of the evidence technician and/or the detective assigned to the case.

Custody Operations – Policy and Procedures Manual

CHAPTER 2 ADMINISTRATIVE		e Elimination Act REA)
Page: 15 of 19	Revision Date: 07/2018	Review Date: 01/2019

- 5. All evidence collected by the deputies at the jail will be placed into an evidence locker or given to the evidence technician and/or investigating detective to transfer to the Crime Lab. Deputies who have collected evidence shall document it in a supplemental report.
- 6. Keep witnesses separate from the assailant(s). Unless otherwise directed, the investigating deputy/detective assigned to the case will conduct the interviews. Deputies shall not attempt to interrogate suspect(s) unless directed to do so by the investigating deputy.
- 7. Attach an inmate roster of the inmate's housing area, and/or other area where the assault occurred, to the crime report.
- 8. Advise the Classification Unit of the events, via memorandum, to ensure the suspect has no future contact with the inmate.
- 9. Complete an Arrest or Offense Report if the assailant is to be charged with the crime.

STAFF MEMBER, VOLUNTEER OR CONTRACTOR ASSAILANT(S) (Staff Suspect)

In the event the suspected perpetrator is a staff member, volunteer or contractor, special handling will be required to ensure the victim's safety is not compromised during the investigation process. In ALL cases the victim's safety remains the primary concern. The preservation and gathering of evidence will remain the same regardless of the perpetrator's relation to the agency.

Due to the nature of this type of investigation, the Criminal and Internal investigation may run simultaneously, but will remain separate in nature. In most cases, the investigations will be held by two (2) separate entities. The criminal investigation will be held by CID and the internal investigation will be assigned by Sheriff's Administration.

Upon becoming suspect, the Jail Commander or his/her designee shall institute measures to eliminate contact between victim/suspect to include level of access to the facility. It is presumptive administrative suspension will be implemented during the entirety of the investigation at the discretion of the facility commander.

If found criminally and/or administratively guilty, the presumptive administrative action would include termination of employment in addition to criminal charges being filed by the District Attorney's office.

CHAPTER 2 ADMINISTRATIVE

208. Prison Rape Elimination Act (PREA) Revision Date: Review Date:

Page: 16 of 19

-	-
Revision Date:	Review Date
07/2018	01/2019

PRELIMINARY JAIL MEDICAL ASSESSMENT:

- 1. When jail staff becomes aware of a sexual assault, medical staff shall be notified immediately for a preliminary medical assessment of the inmate's injuries.
- 2. If a sexual assault or attempted sexual assault has occurred, and the inmate consents, transportation to a local hospital shall be provided for the inmate so he/she may be seen by an emergency physician and a forensic medical exam may be performed.
- 3. It is important that all contact with a sexual assault inmate be professional and nonjudgmental. Jail staff shall behave in a professional manner consistent with their training. Inform the inmate of all services available to them such as medical, mental health and access to legal assistance.
- 4. If the inmate refuses medical treatment, immediately notify the Shift Commander or supervisor in charge.

TRANSPORTATION FOR EXAMINATION AND TREATMENT:

- 1. Medical staff will notify the appropriate jail staff to arrange transportation for the inmate to the indicated medical facility. Sexual assault inmates have the next priority after acute medical cases.
- 2. Life threatening cases will be sent via ambulance to a hospital with appropriate emergency services and deputy escort if appropriate.
- 3. Information about the sexual assault is sensitive and as with all medical information, it is confidential. This information should only be given to staff directly involved in the investigation, to Emergency Medical Services (EMS) personnel, hospital medical staff or jail medical staff that is treating the inmate.

RETURN TO JAIL FACILITY:

Once the inmate is returned to the jail facility, the following shall occur:

- 1. The Classification Unit deputy and medical staff will be advised when the inmate returns.
- 2. Medical staff will medically evaluate the inmate and the Classification Unit deputy will then determine the proper housing area for the inmate.

Custody Operations – Policy and Procedures Manual

CHAPTER 2 ADMINISTRATIVE	•	e Elimination Act EA)
Page: 17 of 19	Revision Date: 07/2018	Review Date: 01/2019

- 3. The Classification Unit shall consider all options for maintaining the safety of the inmate, including, but not limited to; moving to another facility, reclassifying to Protective Custody, or change of housing assignment. This shall also include monitoring the inmate, witnesses, and the reporting party (if different from the inmate) for any form of retribution or retaliation, for a minimum of ninety (90) days.
- 4. The victim shall be given the opportunity to shower **before** being returned to their assigned housing.

FOLLOW-UP:

Follow-up services include providing medical follow-up care as prescribed by the attending physician from the hospital.

- 1. Medical staff will perform all follow-up Venereal Disease Research Laboratory (VDRL) and pregnancy testing. Medical staff, psychiatric staff, and the Standing Together to End Sexual Assault Advocate should coordinate delivery of follow-up services required during the remainder of the inmate's sentence or stay.
- 2. The primary concern is for the inmate's continued protection as well as providing counseling and medical follow-up for the post-trauma stages of the assault.
- 3. Following an inmate's allegation that he/she has been sexually assaulted by another inmate and the inmate is still in custody, he/she will be informed by the PREA Coordinator whenever any of the following occurs:
 - a. When the District Attorney files charges against the suspect;
 - b. When the suspect has been convicted on a charge related to the sexual assault;
 - c. All notifications shall be documented via memorandum to the Jail Operations Division Commander via the chain of command to include the PREA Coordinator; and
 - d. If the inmate is no longer in custody, no notifications are required.
- 4. Following an inmate's allegation that a staff member has committed sexual abuse against the inmate, the agency shall subsequently inform the inmate (unless the agency has determined that the allegation is unfounded) when:
 - a. The staff member is no longer posted within the inmate's unit;
 - b. The staff member is no longer employed at the facility;
 - c. The agency learns that the staff member has been indicted on a charge related to sexual abuse within the facility; or

Custody Operations – Policy and Procedures Manual

CHAPTER 2 ADMINISTRATIVE	•	e Elimination Act EA)
Page: 18 of 19	Revision Date: 07/2018	Review Date: 01/2019

d. The agency learns that the staff member has been convicted on a charge related to sexual abuse within the facility.

POST RELEASE REFERRAL:

Upon request, the PREA Coordinator is to assist the inmate with referrals for continued intervention services and mental health follow-up upon the inmate's release from custody.

DATA COLLECTION:

The Sheriff's Office shall collect accurate, uniform data for every allegation of sexual abuse at facilities under its direct control using a standardized instrument and set of definitions.

The PREA Coordinator will complete the Survey of Sexual Violence requested by the Department of Justice annually and include data collected in its response(s).

The Santa Barbara County Sheriff's Office shall maintain, review, and collect data as needed from all available incident-based documents, including reports, investigation files, and sexual abuse incident reviews. The Sheriff's Office shall also obtain incident-based aggregated data from every private facility with which it contracts for the confinement of its inmates. Custody Operations shall provide all such data from the previous calendar year to the Department of Justice no later than June 30. The PREA Coordinator will ensure that data collected is securely retained. (28 CFR 115.87).

INCIDENT REVIEWS:

The Sheriff's Office shall conduct sexual abuse incident reviews for each sexual abuse investigation that may have occurred within a County correctional facility. Such reviews shall occur unless the allegation was determined to be unfounded. Such reviews shall ordinarily take place within thirty (30) days of the conclusion of the investigation. The review team shall include the PREA coordinator, upper-level management officials, with input from line supervisors, investigators and medical or mental health practitioners. (28 CFR 115.86 (d)).

The PREA coordinator shall supply the documentation necessary to review each reported case to include sufficient copies of confidential reports submitted under PREA rule. All copies of reviewed reports shall remain confidential in nature and utilized for the sole purpose of DOJ reporting statistics and annual Policy and Procedure review.

The review team shall:

Custody Operations – Policy and Procedures Manual

CHAPTER 2 ADMINISTRATIVE	•	e Elimination Act REA)
Page: 19 of 19	Revision Date: 07/2018	Review Date: 01/2019

- 1. Consider whether the allegation or investigation indicates a need to change policy or practice to better prevent, detect, or respond to sexual abuse;
- 2. Consider whether the incident or allegation was motivated by race; ethnicity; gender identity; lesbian, gay, bisexual, transgender, or intersex identification, status, or perceived status; or gang affiliation; or was motivated or otherwise caused by other group dynamics at the facility;
- 3. Examine the area in the facility where the incident allegedly occurred to assess whether physical barriers in the area may enable abuse;
- 4. Assess the adequacy of staffing levels in that area during different shifts;
- 5. Assess whether monitoring technology should be deployed or augmented to supplement supervision by staff; and
- 6. Prepare a report of its findings, including but not necessarily limited to determinations made pursuant to this section, and any recommendations for improvement and submit such report to the facility head and PREA compliance manager. The facility shall implement the recommendations for improvement annually, or shall document its reasons for not doing so.

CHAPTER 2 ADMINISTRATIVE	209. AMERICANS with DISABILITIES ACT (ADA)	
Page 1 of 10	Revision Date: 01/2017	Review Date: 01/2019
Issued By:	Issued Date: 06/29/2016	Effective Date: 07/18/2016
Chief Custody Deputy		
Related Orders: Title II of the Americans with Disabilities Act-1992 (ADA); 28 CFR 35.104; Health and Safety Code § 113903; Lexipol § 383-Service Animals; Penal Code § 2656; P&P 243; 305; 361; 28 CFR 115.16 PREA		

Custody Operations – Policy and Procedures Manual

I. PURPOSE:

To set guidelines for compliance with Title II of the Americans with Disabilities Act-1992 (ADA) for all inmates incarcerated within the Santa Barbara County Sheriff's Office jail facilities and for those persons having legitimate business within Custody Operations facilities.

II. POLICY: The Santa Barbara County Sheriff's Office prohibits discrimination against persons with disabilities. The Santa Barbara County Sheriff's Office adheres to the ADA and all other applicable federal and state laws, regulations and guidelines in providing reasonable accommodations to ensure that the facility is reasonably accessible to the public and usable by staff and visitors with disabilities.

III. DEFINITIONS:

ADA: Americans with Disabilities Act. The ADA covers individuals who have a physical or mental impairment that substantially limits one or more major life activities, who have a record of such impairment, or who are regarded as having such impairment. Temporary conditions are generally not covered by the ADA. Certain other conditions are expressly excluded from coverage by the ADA. Excluded conditions include pedophilia, homosexuality, trans-sexuality, or current users of illegal drugs or alcohol.

ADA Coordinator: An employee of the Sheriff's Office tasked with ensuring compliance with the Americans with Disabilities Act within Custody Operations of the Santa Barbara County Sheriff's Office. The staff member assigned as the ADA Coordinator shall be responsible for reviewing all documentation, and documenting responses to all disability-related requests. The ADA Coordinator shall maintain files of each ADA inmate and incorporate previously known information.

Assistive Device: Any device used by a disabled individual which aids them in the performance of day-to-day activities (walker, cane, crutches, etc.).

CHAPTER 2	209. AMERICANS with DISABILITIE	
ADMINISTRATIVE	ACT (ADA)	
Page: 2 of 10	Revision Date: 01/2017	Review Date: 01/2019

Custody Operations – Policy and Procedures Manual

Costs of Accommodation: All costs associated with providing reasonable accommodations shall be paid for by the Santa Barbara County Sheriff's Office. Federal law prohibits passing along the costs of accommodations to the disabled individual.

Eligible Individuals: Eligible individuals are entitled to an equal opportunity to participate in programs, services or activities. Persons with disabilities may not be refused participation in services, programs or activities by reason of their disability, unless the individual presents a direct threat to the health and/or safety of themselves or others.

Individuals with Disabilities: Individuals who have a physical or mental impairment that substantially limits one or more major life activities, who have a record of such impairment, or who are regarded as having such impairment. Temporary conditions are generally not covered by the ADA. Certain other conditions are expressly excluded from coverage by the ADA including pedophilia, homosexuality, trans-sexuality, or current users of illegal drugs or alcohol.

Major Life Activities: Basic functions that the average person can perform with little or no difficulty. Major life activities include, but are not limited to, caring for oneself, performing manual tasks, seeing, hearing, eating, sleeping, walking, standing, lifting, bending, speaking, breathing, learning, reading, concentrating, thinking, communicating, and working.

Mental Disabilities: Persons with diminished mental abilities are identified in Custody P&P 243 - Special Care Inmates.

Non-Ambulatory: Not able to walk or move freely without assistance.

Prosthesis: A device used to replace a defective or missing part of the body.

Reasonable Accommodation: An adjustment made in a system to "accommodate" or make fair the same system for an individual based on a proven need.

Service Animal: Any dog that is individually trained to do work or perform tasks for the benefit of an individual with a disability, including a physical, sensory, psychiatric, intellectual, or other mental disability. Other species of animals, whether wild or domestic, trained or untrained, are not service animals for the purposes of this definition. The work or tasks performed by a service animal must be directly related to the individual's disability. The crime deterrent effects of an animal's presence and the provision of emotional support, well-being, comfort, or companionship do not constitute work or tasks for the purposes of this definition. (28 CFR 35.104; Health and Safety Code § 113903; Lexipol section 383-Service Animals)

CHAPTER 2	209. AMERICANS with DISABILITIES	
ADMINISTRATIVE	ACT (ADA)	
Page: 3 of 10	Revision Date: 01/2017	Review Date: 01/2019

Custody Operations – Policy and Procedures Manual

Tactile Interpreter: An interpreter used for those who are deaf and blind. Tactile interpreters use several different forms of sign language involving touch to communicate with a person who is deaf and blind.

Telecommunication Device for the Deaf (TDD)/Teletypewriter (TTY): A machine that employs graphic communication in the transmission of coded signals through a wire or radio communication system, used by those with hearing impairments or those who are deaf.

IV. FORMS:

The forms listed below will be used to document and track all ADA inmates while incarcerated within the Santa Barbara County jail system. The following forms shall be provided to inmates who either state they have a disability, request one of the forms, are provided a form through Medical Services, and/or are noted to have a disability in their file. All completed forms shall be retained in the inmate's ADA file.

- 1. Provided that the ADA criteria have been identified, during the medical screening process contracted Medical Providers shall utilize the **Inmate Disability Notification and Tracking Form** to document and notify of an inmate's Disability. A copy of this form will be given to the Receiving Deputy during initial intake by the contracted medical provider. Classification staff will also be provided with a copy, from the Receiving Deputy, upon completion of the intake process. Classification will determine the appropriate housing based upon this information.
- 2. **ADA Request for Accommodation Form** may be used by an inmate to formally request accommodation for a disability. The inmate must sign the form at the bottom and turn it in to Medical staff. After review of the form, Medical staff must sign the form and determine if the inmate is eligible for an accommodation. The inmate will fill out Sections A and B. Medical staff will fill out Section C. All denials of ADA accommodations may be appealed through the existing inmate grievance process.
- 3. **Record of Contact Form** will be filed in the ADA Coordinator's Inmate files. The form will be used by the ADA Coordinator to document interaction or discussions the ADA Coordinator has with the inmate, staff or visitors regarding accommodations and ADA issues. Upon release, the file will be scanned into the inmate's Classification folder.
- 4. **Intake Medical/Mental Health Screening Form** will be used to evaluate a medical condition, mental health status, and to evaluate an arrestee's need for any special accommodations as a result of a disability. This screening will be conducted

CHAPTER 2	209. AMERICANS v	vith DISABILITIES
ADMINISTRATIVE	ACT ((ADA)
Page: 4 of 10	Revision Date: 01/2017	Review Date: 01/2019

Custody Operations – Policy and Procedures Manual

by Medical staff at intake to ascertain whether the individual will be accepted into Intake; to determine if they are in need of immediate Medical or Mental Health treatment; and to provide medical and/or mental health information relating to housing, classification, and the handling of inmates.

V. PROCEDURES:

IDENTIFYING DISABLED INMATES AT INTAKE: The medical screening process during Intake provides the ability to identify most disabilities and the need for accommodations prior to the housing of the inmate. It is the responsibility of Medical staff, Registered Nurse (RN), to assess inmates during intake to determine if a disability exists. This assessment information will be entered on the Intake Medical/Mental Health Screening Form and the Inmate Disability Notification and Tracking form.

Medical staff will note on the form if the disability impacts the inmate's housing or transportation needs. Medical staff shall document when an inmate requests an accommodation that is not granted and the reasons why the accommodation was not granted.

1. It is the responsibility of Medical staff to notify Receiving staff when an inmate appears to meet the criteria of a disabled person for the purposes of ADA.

Accommodations include, but are not limited to:

- a. Use of a wheelchair, walker or other device to assist in mobility;
- b. Placement in a lower bunk/lower tier cell; and
- c. Use of hearing aid or assistance for visiting/phone calls.
- 2. Upon acceptance at the Intake counter, the Receiving Deputy shall monitor the progress of the arrested person throughout the Intake process. The inmate shall be tracked using the Inmate Disability Notification and Tracking form.
- 3. All arrestees confined to a wheelchair shall be placed in a holding cell to reasonably accommodate the immediate needs of the arrested person or detainee.
- 4. If reasonable accommodations cannot be made, the Receiving Deputy shall notify the on duty Shift Commander. A notification will be sent to the ADA Coordinator via an internal e-mail. The ADA Coordinator will make his/her best efforts to ensure that an individual deemed to require accessible accommodations is provided with reasonable, accessible accommodations as soon as possible.

CHAPTER 2	209. AMERICANS with DISABILITIE	
ADMINISTRATIVE	ACT (ADA)	
Page: 5 of 10	Revision Date: 01/2017	Review Date: 01/2019

Custody Operations – Policy and Procedures Manual

5. If there is a question regarding the inmate's disability, the inmate's prior Classification file or Medical records may indicate previous accommodations or requests, approved or denied.

INTAKE PROCESS FOR DISABLED INMATES:

- 1. Medical staff, as well as Receiving staff, will ensure every effort is made to assist the disabled inmate so he/she can effectively communicate his/her information. If the inmate is hearing impaired, staff will ensure hearing-impaired inmates are provided with the reasonable accommodations for the Hearing Impaired. In the event a hearing-impaired inmate does not read or write, but understands sign language, a sign language interpretation service shall be sought.
- 2. When making a housing assignment, Classification staff will take the inmate's disability into consideration while maintaining his/her safety and facility security as a priority. Being disabled in any way is not justification for a higher security classification.
- 3. Every effort shall be made to house disabled inmates in general population, unless such assignment would jeopardize the safety of the inmate or those around him/her.
- 4. As required by Penal Code Section § 2656, inmates shall be allowed to retain possession of their prosthesis or medical device unless it presents a threat to the security of the facility or is an immediate risk to the safety of staff and/or others.
- 5. Upon refusal of such medical device, the ADA Coordinator shall ensure that both the inmate and the prescribing physician are informed of the reason for such refusal and that, upon request, the inmate may appeal utilizing the existing grievance process.
- 6. In addition to ADA screening, the Santa Barbara County Sheriff's Office shall take appropriate steps to ensure that inmates with disabilities have equal opportunity to participate in or benefit from all aspects of the agency's efforts to prevent, detect and respond to sexual abuse and sexual harassment while incarcerated. (PREA 28 CFR 115.16 (a))

HOUSING DISABLED INMATES: It is incumbent upon all housing deputies to be aware of inmates assigned to their housing unit who have any type of disability by checking the JMS alerts. In the event an inmate with any disability is identified and there is no documentation that the inmate is disabled, the deputy shall immediately notify medical staff to have the inmate evaluated. Medical staff shall initiate the Inmate Disability Notification and Tracking Form. A

CHAPTER 2	209. AMERICANS with DISABILITIES	
ADMINISTRATIVE	ACT (ADA)	
Page: 6 of 10	Revision Date: 01/2017	Review Date: 01/2019

Custody Operations – Policy and Procedures Manual

copy of this form will be forwarded to the ADA Coordinator and Classification staff. The inmate's disability shall be noted as an "Alert" flag within the JMS system by the ADA Coordinator.

Inmates with disabilities may participate in services, programs, and activities for which they meet eligibility criteria. Consideration for participation in any program may be limited due to program criteria, not on disabilities. Programs may not be suitable for all levels of ability, including physical limitations. Consideration for program participation are on an individual basis. A list of basic eligibility requirements of all inmate services, programs, and activities is available to inmates by request from Inmate Services.

All participation requirements will relate directly to the program's mission and goals;

If physical requirements are included as part of the service, program, or activity's eligibility requirements, the program description needs to clearly identify the purpose of these physical requirements;

The ADA Coordinator will forward to the Programs Lieutenant any requests by inmates who need accommodations to participate in services, programs, or activities; and,

Inmate Services staff will consult with the ADA Coordinator in all cases where accommodations are granted or denied for disabled inmates. In any case where an accommodation request is denied, the reason(s) for such denial will be put in writing and a copy given to the ADA Coordinator to be placed in the inmate's ADA file. A copy will also be provided to the inmate.

When an inmate requires a lower bunk, the provisions in the Lower Bunk Assignment Policy shall be followed (<u>P&P 305 - Bed Assignment</u>).</u>

- 1. All inmates with mobility disabilities shall be housed in a housing unit within their classification level.
 - a. Every effort shall be made to provide identified ADA inmates with a cell designated for inmates with disabilities, accessible showers, and;
 - b. In the event an inmate is housed in a cell not designated for an inmate with disabilities, the ADA Coordinator shall be notified in order to document the deficiency. The ADA Coordinator will make his/her best efforts to ensure that an individual deemed to require accessible accommodations is provided with such accessible accommodations as soon as reasonably possible.
- 2. Accommodations for the hearing impaired is outlined within the Inmate Handbook. Hearing impaired inmates shall be afforded the opportunity to use a TDD/TTY machine for the purpose of making a telephone call. These inmates shall have access to a TDD/TTY machine when:
 - a. At the time of intake;

CHAPTER 2	209. AMERICANS with DISABILITIE	
ADMINISTRATIVE	ACT (ADA)	
Page: 7 of 10	Revision Date: 01/2017	Review Date: 01/2019

Custody Operations – Policy and Procedures Manual

- b. During visiting or when otherwise appropriate; and,
- c. Upon request when reasonably available accommodations can be made.
- d. A TDD/TTY machine shall be kept in the Booking Office and made available upon request.
- 3. Inmates who are deaf and blind shall be afforded the use of a tactile interpreter at no cost to the inmate.
- 4. Inmates who are deaf and reliant upon American Sign Language as their primary way of communicating shall be afforded the use of a sign language interpreter at no cost to the inmate.
- 5. If a hearing-impaired inmate does not respond for an appointment, visit, meal or dayroom time, the housing unit deputy shall follow up with the inmate immediately to ensure they do not wish to attend the event.
- 6. Except in exigent circumstances, staff shall not use other inmates as interpreters.

VISITATION: Inmates with disabilities are entitled to the same privileges as other inmates, including visitation.

- 1. Inmates who are hearing impaired shall be provided the use of amplified telephones.
- 2. Inmates with mobility disabilities who are unable to climb/descend the stairs to the visitation area shall be taken to an appropriate visitation booth that best accommodates their disability.

TRANSPORTATION OF DISABLED INMATES: To provide the Transportation Unit with adequate prior notification, the following procedures will be adhered to:

- 1. The Intake nurse evaluates an inmate's condition when they are first booked. A determination shall be made if the inmate requires a handicapped accessible vehicle for transportation.
- 2. Upon determination the inmate will require transportation via a handicapped accessible vehicle, the Transportation Unit will be notified and provided the following:
 - a. The inmate's name and CID number.
 - b. Information regarding length of time inmate will be confined to a wheelchair.
 - i. Permanently confined to a wheelchair.

CHAPTER 2 ADMINISTRATIVE	209. AMERICANS v ACT (
Page: 8 of 10	Revision Date: 01/2017	Review Date: 01/2019

Custody Operations – Policy and Procedures Manual

- ii. Temporarily confined to a wheelchair and provide approximate length of time.
- c. If no one is available or it is after business hours, a message can be left on the Transportation Unit voice mail recorder.
- 3. If an inmate is physically disabled or unable to board a van or a bus, a handicapped accessible vehicle or vehicle equipped with a wheelchair lift shall be used to transport the inmate.
 - a. Transportation Unit deputies can verify inmate mobility issues through the "ADA Transport List" or through the Transportation Unit Voice Mail.
 - b. Transportation Unit deputies can find the weekly ADA list in the Fileroom under "Weekly ADA Transports."
- 4. If a disabled prisoner is able to board a van or bus, the wheelchair or other authorized ambulatory devices shall be properly secured to prevent damage to the device, vehicle or occupants.
- 5. Medical Services staff will notify the ADA Coordinator when a previously wheelchair bound inmate no longer requires the use of a handicapped accessible vehicle. The ADA Coordinator shall notify Transportation of any changes in relation to ADA requirements via the "Weekly ADA Transports" list and by contacting Transportation via telephone at ext. 5058.
- 6. It should not be assumed that restraining devices are unnecessary for disabled inmates. Individual determinations shall be made by Transportation staff regarding the use and type of restraints most appropriate for the safety and security of the inmate and staff.
- 7. Transportation Unit deputies shall ensure that any inmate transported from the facility to court in a wheelchair is returned to the facility with the same wheelchair. If the inmate is released from court, Transportation Unit deputies will ensure the return of the wheelchair to the facility.

INMATE REQUESTS: ADA inmates shall use the same correspondence methods currently in practice by the inmate population. Any inmate requests in regards to ADA concerns shall be directed to the ADA Coordinator for handling and/or documentation.

1. Requests pertaining to ADA issues shall have the term "DISABILITY RELATED" written at the top of the Inmate Request form, by the Module deputy, to alert the ADA Coordinator.

CHAPTER 2	209. AMERICANS with DISABILITIE	
ADMINISTRATIVE	ACT (ADA)	
Page: 9 of 10	Revision Date: 01/2017	Review Date: 01/2019

Custody Operations – Policy and Procedures Manual

- 2. If the request cannot be resolved in the housing unit, it shall be noted on the form and the message request shall be forwarded to the ADA Coordinator.
- 3. The ADA Coordinator shall address the issue and maintain a record of the request in the inmate's ADA file.
- 4. Messages inappropriately marked or deemed not to be ADA related shall be routed to the appropriate party for disposition.
- 5. Staff shall provide assistance to inmates in understanding and completing the Inmate Request form. This is especially true if the inmate requires assistance in writing or if the inmate is mentally ill or developmentally disabled.

GRIEVANCE PROCESS: Inmates will use the Inmate Grievance Form to submit Grievances regarding ADA concerns that they feel have not been accommodated, as well as for all other grievable issues as outlined in <u>P&P 361 - Grievance Procedures</u>, using Grievance form (SH-585).

- 1. Staff shall provide assistance to inmates in understanding and completing the grievance process. This is particularly important if the inmate requires assistance in writing or if the inmate is mentally ill or developmentally disabled.
- 2. Deputies receiving an Inmate Grievance form regarding an ADA issue shall ensure that the term "DISABILITY RELATED" is clearly noted at the top of the narrative section. If the grievance can be satisfied by immediate actions by the recipient deputy, the actions taken shall be noted and the Inmate Grievance form forwarded to the Shift Commander for processing.
- 3. Upon final disposition of the grievance, a copy of the Inmate Grievance Form shall be forwarded and filed by the ADA Coordinator.

DISCIPLINARY PROCESS: When a disabled inmate is the subject of a disciplinary process that could deprive him/her of any privilege or right afforded to all other inmates, the interviewing deputy shall ensure the inmate understands the charges against him/her.

1. To ensure effective communication with individuals who are hearing impaired, deaf and/or blind, the Sheriff's Office will provide services to accommodate the needs of the impairment.

CHAPTER 2	209. AMERICANS with DISABILITIE	
ADMINISTRATIVE	ACT (ADA)	
Page: 10 of 10	Revision Date: 01/2017	Review Date: 01/2019

Custody Operations – Policy and Procedures Manual

2. If the inmate is developmentally disabled or mentally ill, the interviewing deputy may make whatever accommodations necessary for the inmate to understand and defend against the charges.

REMOVAL FROM ADA STATUS: If an inmate no longer wishes to be identified as an ADA inmate, they shall complete and submit an Inmate Request Form to the ADA Coordinator. The ADA Coordinator will evaluate the request and respond back to the inmate. The ADA Coordinator will document any change in status in the inmate's ADA file.

RETALIATION: Retaliation of any kind directed at an inmate for exercising their rights under the Americans with Disabilities Act will not be tolerated.

VI. PUBLIC PROCEDURE:

VISITORS: It is the policy of the Santa Barbara County Sheriff's Office to make every possible effort to ensure reasonable accommodations are available to disabled visitors.

- 1. Service animals shall be allowed to accompany visitors. (Refer to 28 CFR 35.104; Health and Safety Code § 113903; Lexipol section 383-Service Animals).
 - a. The care and supervision of a service animal is solely the responsibility of their owner and they may not be segregated from each other.
 - b. Visitors may be asked if their animal is a service animal and required because of a disability and what tasks the animal has been trained to perform. However, verification is not required and no inquiry into the visitor's disability may be made.
- 2. A visitor with a disability shall not be asked to remove their service animal unless one of the following conditions exist:
 - a. The animal causes a disturbance or interferes with safety and security of the facility and the owner does not take effective action to control the animal.
 - b. The animal poses a direct threat to the health or safety of others.
- 3. Visitors with disabilities are subject to the same facility rules as all other visitors.

ATTORNEYS WITH DISABILITIES: All attorneys shall be afforded the same rights and privileges under the ADA as the public. The use of wheelchair accessible areas and any other reasonable accommodation shall be provided.

VOLUNTEERS: All volunteers shall be afforded the same rights and privileges under the ADA as the public. The use of wheelchair accessible areas, sign language interpreters and any other reasonable accommodation shall be provided.

Custody Operations – Policy and Procedures Manual

CHAPTE ADMINISTE		210. TRUTI	H Act (ICE)
Page: 1	of 6	Revision Date:	Review Date: 7/2018

I. PURPOSE:

To set guidelines for compliance with Assembly Bill No. 2792, the TRUTH Act, effective January 1, 2017 within County Sheriff's Office jail facilities and for those persons having legitimate business within the Custody Operations branch.

II. POLICY:

The Santa Barbara County Sheriff's Office prohibits discrimination against persons due to immigration status. The Santa Barbara County Sheriff's Office adheres to applicable federal and state laws, regulations and guidelines by providing notification to inmates of communication between the Department of Homeland Security, Immigration and Customs Enforcement (ICE) and County Jail staff for the purpose of deportation and/or detention by ICE agents upon completion of commitments of incarceration.

ICE INTERVIEWS:

Before an individual in custody is made available for an interview with Immigration and Customs Enforcement (ICE) (whether in person or by phone, and including by being located in an area of the jail where ICE has the ability to approach the individual) for questioning:

- 1. Prior to ICE contacting any individual in the Custody of the Sheriff must provide consent by use of Truth Act Form 1, providing admonishment. Truth Act Form 1, which explains that the purpose of the interview is to investigate potential immigration violations, that the interview is voluntary, and that he or she may decline to being interviewed and/or may choose to be interviewed only with his or her attorney present.
- 2. The consent form shall be provided in the individuals preferred language, as indicated by the individual.
- 3. The individual may indicate whether he or she consents to the interview by marking the form.
- 4. If the individual does not affirmatively consent for ICE to Interview, by signing the form, the individual shall not be made available for an ICE interview.
- 5. If the individual indicates that he or she is only willing to speak to ICE with an attorney present, the individual shall not be made available for an interview until ICE has scheduled a meeting with the individual's attorney, and the attorney is present.

Custody Operations – Policy and Procedures Manual

CHAPTER 2 ADMINISTRATION	210. TRUTH Act (ICE)	
Page: 2 of 6	Revision Date:	Review Date: 7/2018

6. The officer must also sign and date the form, indicating that it has been provided to the individual in his or her preferred language, when this occurred and the signing officer observed the process.

ICE Hold, Notification, or Transfer Requests, including I-247, I-247D, I-247N, I-247X:

Upon receiving an ICE hold, notification, or transfer request for any individual:

- 1. The individual shall promptly be given a copy of the request.
- 2. The individual shall be given a copy of the attached notification form, Truth Act Form 2, indicating whether the Department intends to comply with the request of ICE. Any decision to comply shall be made in conformance with Department Policy and the California TRUST Act, Gov. Code §§ 7282-7282.5. If the Department has not yet made a decision about whether it intends to comply, it shall so inform the individual when it expects to make a decision and the criteria it will use in making that decision.
- 3. If the Department intends to comply with ICE's request, or has yet to make a decision about compliance, the individual shall be given the opportunity to complete the notification form, Truth Act Form 3, with the contact information for his/her attorney or any other individual the inmate chooses to designate.
- 4. If the Department notifies ICE that an individual is being, or will be, released on a certain date and time, the officer providing that information to ICE shall promptly provide the same notice, using TRUTH Act Form 2, to the individual. The Department shall also notify the individual's attorney or other designee, using the contact information provided by the individual on TRUTH Act Form 3. If notification to the inmates' attorney or designee is provided by phone, the Department shall subsequently provide, by email, the attorney or designee with a written copy of the notice given to the individual on TRUTH Act Form 2.

III. DEFINITIONS:

ICE - Immigration and Customs Enforcement. Federal officers, agents, from the Department of Homeland Security who provide implementation of federal interests in determining immigration status by established federal government statutes.

ICE Interviews - Before any interview between ICE personnel and an individual in custody for civil immigration violations, the Santa Barbara County Sheriff's Office shall provide the individual with a written consent form that explains the purpose of the

Custody Operations - Policy and Procedures Manual

CHAPTER 2 ADMINISTRATION	210. TRUTH Act (ICE)	
Page: 3 of 6	Revision Date:	Review Date: 7/2018

interview, that the interview is voluntary and that he/she may decline to be interviewed or may choose to be interviewed only with his/her attorney present. The consent form must be available in the languages specified in Government Code §7283.1.

NOTICE TO INDIVIDUALS - Individuals shall be given a copy of documentation received from Immigration and Customs Enforcement (ICE) regarding a hold, notification or transfer request along with information as to whether the Santa Barbara County Sheriff's Office intends to comply with the request (Government Code § 7283.1).

If the Santa Barbara County Sheriff's Office provides ICE with notification that an individual is being, or will be, released on a certain date, the same notification shall be provided in writing to the individual and to his/her attorney or to one additional person who the individual may designate (Government Code § 7283.1).

Public Access to Records: Upon receiving any request pursuant to the California Public Records Act, GOVT. CODE §§ 6250 - 6276.48 for information related to ICE's access to individuals, responsive records shall be produced consistent with the Act's requirements. (Government Code § 7283.1 (c)).

IV. FORMS:

The forms listed below will be used to document and track all communication between ICE agents, individuals in custody, the Santa Barbara County Sheriff's Office. All form originals shall be retained in the inmates Record Jacket, copies shall be retained in individual in monthly files and scanned at the conclusion of each Calendar month to a pre-determined folder located in the Fileroom. (Pending)

Truth Act Form 1 - shall be initiated upon an ICE agent requesting to interview anyone in the custody of the Sheriff. All participants in Alternative Sentencing programs must complete this form at the time of Booking, non-consent is not a determining factor for program participation. This form shall serve only as a Consent Request for Immigration and Customs Enforcement Interview.

Truth Act Form 2 - shall serve as notification of the Santa Barbara County Sheriff's Office intent to cooperate with ICE's intention to detain and/or deport the individual upon their release from the Sheriff's Custody.

Truth Act Form 3 - shall serve as notification of ICE being notified of a determined date/time for scheduled release. This form shall also provide individuals the ability to request notification to be provided to an Attorney, Designee or both. Contact information must be

Custody Operations – Policy and Procedures Manual

CHAPTER 2 ADMINISTRATION	210. TRUTH Act (ICE)	
Page: 4 of 6	Revision Date:	Review Date: 7/2018

provided at time of request.

V. PROCEDURES:

<u>IDENTIFYING INDIVIDUALS TO BE INTERVIEWED</u>: In cooperation with the Department of Homeland Security, the Santa Barbara County Sheriff's Office provides access to facilities and Jail Management Systems (JMS) for the purpose of determining if an interest to detain or deport any individual due to current or prior acts committed against local, state or federal statutes.

- 1. ICE Agents access daily booking records in JMS to determine in any individuals incarcerated are of interest or in need of clarification of their immigration status. Determining factors include, but not limited to:
 - a. Use of JMS reports of statistical and state, place of birth (NON US);
 - b. Charges, Housing location;
 - c. Names, DOB and Alien #.

<u>INTERVIEW PROCESS (Non-Compliant)</u>: Persons refusing ICE request for interview shall not be forced to participate and ICE's access to non-compliant persons shall be denied. Upon a refusal of ICE interview, the Truth Act Form 2 shall be provided to meet notification requirements.

INTERVIEW PROCESS (Compliant):

- 1. ICE shall provide Custody Records a list for request of persons of interest to interview.
- 2. Custody Records shall provide forms (Truth Act Form 1) to the Main Control Room (MCR) for distribution to the associated housing units.
- 3. MCR shall provide notification to the appropriate housing units via telephone or by radio.
- 4. Housing Module officers shall provide the form (Truth Act Form 1) to the identified subjects for timely completion.
- 5. Module officers shall collect and return completed form(s) directly to Custody Records personnel for distribution.
- 6. Custody Records shall make 2-copies of the completed form to be distributed as

Custody Operations – Policy and Procedures Manual

CHAPTER 2 ADMINISTRATION	210. TRUTH Act (ICE)	
Page: 5 of 6	Revision Date:	Review Date: 7/2018

follows:

- a. Original retained in Inmates Records Jacket
- b. Copy-1 placed in ICE mailbox
- c. Copy-2 retained in monthly ICE Interview file.

<u>ICE INTERVIEW PROCESS</u>: After receiving consent for interview, ICE agents may conduct their interviews at their discretion following local, state and federal statutes. ICE agents shall not be permitted to have contact with any individual refusing consent for interview.

- 1. ICE shall provide reasonable notice to Inmate Records of their intent or decision to detain any person by submission of a Detainer or signed Federal Court Order.
- 2. ICE Shall be responsible for the detaining and transportation of all persons taken into custody by ICE.
- 3. No persons shall remain in the custody of the Santa Barbara County Sheriff's Office beyond the time of their incarceration commitment.
- 4. All Inmates of ICE interest that are sentenced with posted release dates within JMS shall initiate the Truth Act Form 3 as described in Forms Section IV.

<u>CUSTODY RECORDS PROCESS</u>: After ICE conducts interview and determination of immigration status and/or interest of deportation and/or detention by the Department of Homeland Security.

- 1. Upon receiving a Detainer or signed Federal Court Order requesting ICE detain any individual within the custody of the Sheriff. Custody Records shall implement the Truth Act Form 2 as described in Forms Section IV.
 - a. Custody Records shall initiate Truth Act Form 2 Provided the individual is presentenced and housed within one of Custody Operations facilities. The subjects name shall be identified and the form forwarded to the appropriate housing unit, via in-house mailbox system.
 - b. If the subject is participating in one of the Alternative Sentencing Programs the Form shall be forwarded to the appropriate program supervisor for notification delivery.
- 2. Upon sentencing or after a final release date has been entered in JMS, Custody Records shall implement the Truth Act Form 3 as described in Forms Section IV.
 - a. Truth Act Form 3 shall be distributed; inmates are responsible for providing all contact information for individuals requested for notification.

Santa Barbara County Sheriff's Office Custody Operations – Policy and Procedures Manual

CHAPTER 2 ADMINISTRATION	210. TRUTH Act (ICE)	
Page: 6 of 6	Revision Date:	Review Date: 7/2018
i Custody Records shall di	istribute notifications for	r all persons housed

- Custody Records shall distribute notifications for all persons housed ١. within Sheriff's facilities.
- Persons participating in Alternative Sentencing programs shall be ii. notified by documented case manager.

CHAPTER 2 ADMINISTRATIVE	220. Escapes	
Page 1 of 2	Revision Date: 01/2017	Review Date: 01/2019
Issued By:	Issued Date:	Effective Date:
1- thy C/ 4973		
Chief Custody Deputy		
Related Orders: Lexipol § 905		

Custody Operations – Policy and Procedures Manual

I. PURPOSE:

The purpose of this policy is to provide guidelines to Custody Operations and Law Enforcement Operations personnel in the event of an escape by an inmate. Sheriff's Office personnel should work cooperatively in the identification and apprehension of any escapee, within the guidelines of this policy.

II. POLICY:

The Sheriff's Office in addition to Custody Operations has a mission to protect the public. An escapee(s) can pose a significant threat to the citizens we protect. This policy is designed to assist in the successful investigation and apprehension of potentially dangerous individuals. This policy is in conjunction with the policy set forth for the Criminal Investigations Division (CID).

III. DEFINITIONS:

IV. PROCEDURES:

PROCEDURE FOR REPORTING AND INVESTIGATING ESCAPES:

The following procedure will be implemented in the event of an escape from the jail facility:

- 1. The person discovering the escape will notify the Main Control Room (MCR);
- 2. MCR will take the following steps:
 - a. Place the jail facility in a state of non-activity or freeze with a Code-33 restricting radio traffic to emergency traffic only. If an escape is in progress, state the location. All movement into or exiting the jail facility will cease. Inmates will be secured. All movement within the facility will cease.
 - b. Advise the supervisor / shift commander of the escape (if not already advised).
 - c. Advise the Dispatch Center and provide the basic immediate information for broadcast to local law enforcement agencies.
 - d. Advise all module deputies to lock all security doors, lock all inmates in their cells, and conduct an emergency count.

Custody Operations – Policy and Procedures Manual

CHAPTER 2 ADMINISTRATIVE	220. E	scapes
Page: 2 of 2	Revision Date: 01/2017	Review Date: 01/2019

- 3. The jail supervisor will take the following steps:
 - a. Organize a search of the interior and exterior of the jail facility including the area where the inmate was confined, or assigned.
 - b. Advise the adjacent facilities deputies of the escape.
 - c. Contact the Dispatch Center with a description and information of the escapee as soon as possible.
 - d. Begin established protocol, per <u>220. Escape Tracking Sheet.doc</u> for this emergency.
 - e. Provide an I.D. photo to be used in the preparation of an escape bulletin and send it to the on-duty patrol supervisor for dispersal to patrol and detectives.
 - f. The cell (or day area) will be immediately evacuated, locked and sealed until investigators complete evidence gathering and search of the area. **IMPORTANT:** <u>Prior</u> to removing inmates, note names of all present and provide names to CID.
 - g. Notify the Jail Operations Division Lieutenant who will notify the CID Lieutenant.
 - h. Ensure that an offense report is written and that any personnel having pertinent information write immediate supplemental reports.
- 4. Assign a deputy to:
 - a. Identify individuals who have visited the escapee within the last week. This involves a review of the JMS.
 - b. Contact the Classification Unit and attempt to identify whom the escapee has telephoned.
 - c. Research the Inmate's Custody Record File and classification file to determine information that might be of assistance to the detective assigned to the case. Prepare a "custody history" for an investigator, which gives all information about the original arrest and continued custody status; court appearance date(s) outcome of court hearing, court remands, next court appearance, etc.
 - d. Assign deputy(ies) to interview inmates who may have information regarding the escape (Coordinate with CID).
 - e. Prepare a package containing all pertinent information obtained from the inmate's personal effects (names and phone numbers from wallet, and other papers), and forward it to the detective assigned to investigate the case, per <u>220. Escape</u> <u>Tracking Sheet.doc</u>.
 - f. Include all jail reports in the package for the detectives.
 - g. Include a photo of the escapee and check if the detectives need additional copies.

CHAPTER 2 ADMINISTRATIVE	221. Response to Bomb Threats	
Page 1 of 2	Revision Date: 01/2017	Review Date: 01/2019
Issued By:	Issued Date:	Effective Date:
1- thy C/ 4973		
Chief Custody Deputy		
Related Orders: Lexipol § 416		

Custody Operations – Policy and Procedures Manual

I. PURPOSE:

These guidelines have been prepared to assist deputies in their initial response to incidents involving explosives, explosive devices, explosion/bombing incidents, and bomb threats. Under no circumstances should these guidelines be interpreted as compromising the safety of first responders or the public. When confronted with an incident involving explosives, safety shall always be the primary consideration. When in doubt concerning an unknown device/item, summon assistance from the Bomb Squad.

II. POLICY:

Custody Operations will treat all bomb threats as "serious threats," and take appropriate action. The primary concern during a bomb threat is for the safety of all staff, visitors and inmates.

III. DEFINITIONS:


IV. PROCEDURES:

IN THE EVENT OF A TELEPHONIC BOMB THREAT:

- 1. The person receiving the phone call will immediately notify the on-duty supervisor or designee, who shall assume duties as the Incident Commander (IC), <u>221 DHS Bomb</u> <u>Threat Telephone Checklist</u> will be initiated.
- 2. The IC will place the facility in a state of non-activity or freeze (Code 33). If a bomb threat has been received/reported, state the location. All radio traffic will be restricted to emergency radio traffic only. The Dispatch Center and adjacent facilities will be notified.
- 3. Ensure all visitors leave the building due to an emergency.
- 4.


Custody Operations – Policy and Procedures Manual

CHAPTER 2 ADMINISTRATIVE	221. Response to Bomb Threats	
Page: 2 of 2	Revision Date: 01/2017	Review Date: 01/2019



- 6. Upon being notified of the bomb threat, the Incident Commander will evaluate the request, if deemed necessary, have fire and rescue respond, and stand by in the event they are needed.
- 7. When the IC is satisfied that the facility is secure, he/she will announce, via the Main Control Room, that the emergency is over and place the jail back into normal operation. The IC will cause an incident report to be written. The IC will notify the Dispatch Center and have them release the patrol cars from their posts and notify them that it is clear.
- 8. In the event a bomb is located or any other suspicious object, the Shift Commander will immediately notify the Dispatch Center and request that the Bomb Squad respond to handle the device. Immediate evacuation of affected areas will be the responsibility of the Shift Commander. The Jail Operations Division Commander will be notified as soon as possible (The same evacuation plan will be used as in case of a fire).

THINGS TO REMEMBER:



3. <u>Shift Commander</u>: These procedures may be modified to fit the incident or situation at hand.

CHAPTER 2 ADMINISTRATIVE	222. Fire Suppression/Natural Disaster and Evacuation Plan	
Page 1 of 6	Revision Date: 1/2017	Review Date: 1/2018
Issued By:	Issued Date:	Effective Date:
1- thy C/ 4973		
Chief Custody Deputy		
Related Orders: Lexipol § 206; Title 15, CCR § 1032; Disaster Plan 1-08		

Custody Operations – Policy and Procedures Manual

I. PURPOSE:

This policy is developed to provide Custody Operations procedures for what to do in the event of a fire or natural disaster. The primary mission of Custody Operations is community protection. Custody Operations priority is to maintain security during emergencies, take necessary measures to ensure the safety of inmates and the community.

II. POLICY:

The assigned deputy at each shift change will conduct fire and life safety inspections by staff daily in each module. These inspections shall be logged on the 24-hour Module Recap. Any discrepancies will be reported to the shift commander or designee.

In the event of a fire or natural disaster, Custody Operations shall:

- 1. Maintain security of the facility;
- 2. Ensure safety of inmates and staff;
- 3. Control property damage; and
- 4. Limit "down-time."

Custody Operations recognizes when it takes on the function of incarcerating accused and convicted persons, it assumes the responsibility for the safety of those individuals in its care. In case of a natural disaster, it is the responsibility of custody staff to ensure the safety of all inmates confined in the facility.

III. DEFINITIONS:

IV. PROCEDURES:

FIRE:

Custody Operations – Policy and Procedures Manual

CHAPTER 2	222. Fire Suppression/Natural Disaste	
ADMINISTRATIVE	and Evacuation Plan	
Page: 2 of 6	Revision Date: 1/2017	Review Date: 1/2018

Fire is the single most life-threatening situation that can happen in a jail. Statistics show that death occurs not from the flames but from smoke inhalation. Deputies should remember the following:

- 1. Locations of the Self-Contained Breathing Apparatus (SCBA);
- 2. Stay close to the floor. There is less heat and smoke close to the floor;
- 3. Keep control of your keys; and
- 4. When in thick smoke, keep one hand in contact with the wall at all times. A wall will lead you to a door.

When a fire and/or smoke is discovered, the deputy(s) will notify the Main Jail Control Room (MCR) immediately, indicating the type of fire, location, and assistance needed. MCR will contact the Dispatch Center immediately to report the fire.

If the fire can be controlled by the use of an extinguisher or the fire hoses in the area, this action will be taken first. Consideration must be given to the fire's location (in or out of the security area) and that proper security is provided when necessary.

MCR will send additional deputies to the location to assist. The Shift Commander should be advised, but prime consideration should be to controlling the fire.

The deputy in charge of fire control will be the deputy who discovered the fire or the deputy assigned to the area or module involved. The deputy shall direct assistance unless relieved by supervisor or command personnel.

NOTE: During the emergency, and until announced by the MCR deputy, there will be no unauthorized movement within the jail by any personnel or inmates. If it becomes necessary for civilian personnel to evacuate, the Shift Commander will assign a deputy to escort the employees out of the facility.

The MCR deputy's primary responsibility during a fire, or other emergency, is the security of the jail and directing of assistance to the involved area. MCR will also be the designated command post with the Jail Operations supervisor and Fire Captain on scene.

The Fire Department is familiar with the fire suppression features of the jail but not the interior layout. Therefore, the Central Module Officer (CMO) and the Kitchen Deputy (KD) Post are not to respond to the fire, as their key sets may be needed for general interior perimeter

Custody Operations – Policy and Procedures Manual

CHAPTER 2	222. Fire Suppression/Natural Disaste	
ADMINISTRATIVE	and Evacuation Plan	
Page: 3 of 6	Revision Date: 1/2017	Review Date: 1/2018

security and to assist the Fire Department. The CMO, KD, or other deputy designated by the Shift Commander will respond to the related entrance door to assist the Fire Department.

The Fire Department units responding can enter the jail facility from the following areas, depending on the location of the fire:

- 1. <u>Lower Levels</u> the door to the kitchen area off the loading dock on the West Side or the entrance to staff dining, depending on the location of the fire.
- 2. <u>Northwest</u> Door leading from outside through the visitation lobby.
- 3. <u>Ground Level</u> Access to the East, Central and West module can be gained through the 86 door or through the bus hallway.

EVACUATION:

- 1. In the event evacuation of the jail or a module becomes necessary, the security steps previously outlined will be implemented.
- 2. The Jail Operations Lieutenant, Shift Commander or designee shall coordinate the evacuation process. All radio traffic will be restricted.
- 3. Inmates shall be moved from their modules to the Main Jail exercise yard in an orderly manner, keeping confusion and talking to a minimum.
- 4. When moving inmates through a smoke filled, area they will be instructed to keep one hand in contact with the wall at all times.
- 5. The Shift Commander shall make sure that a deputy is assigned to the tower prior to moving inmates into the exercise yard.
- 6. The MCR deputy will notify the Dispatch Center and request assistance from Patrol for extra security of the outer perimeter.
- 7. Should it become necessary to evacuate the exercise yard, the inmates should be moved to the parking area within the outer security fence. Prior to moving the inmates, the Reception Control Officer (RCO) shall be notified not to open the receiving gate for any vehicles other than the Fire Department and emergency service vehicles.

Custody Operations – Policy and Procedures Manual

CHAPTER 2	222. Fire Suppression/Natural Disaste	
ADMINISTRATIVE	and Evacuation Plan	
Page: 4 of 6	Revision Date: 1/2017	Review Date: 1/2018

8. If a portion of the jail is deemed uninhabitable, the Jail Operations Division Commander or designee will determine alternative housing by requesting the assistance of local, state or federal detention facilities.

NOTE: A count <u>will</u> be performed immediately after assembly at an evacuation point; all inmates shall be accounted for by conducting a formal count immediately after returning to their housing unit after any evacuation.

EARTHQUAKES:

During an earthquake, evacuation procedures would be the same as outlined above. Due to the construction of the jail facility, there would be more safety for the inmates within the modules than anywhere else, absent any fires.

EMERGENCY EQUIPMENT:



Custody Operations – Policy and Procedures Manual

CHAPTER 2 ADMINISTRATIVE	222. Fire Suppression/Natural Disaster and Evacuation Plan	
Page: 5 of 6	Revision Date: 1/2017	Review Date: 1/2018

EMERGENCY UTILITY SHUT-OFF: (Refer to 222. Emergency Utility Shut-Offs.doc)

MCR will turn off air circulators for the Main Jail. MCR deputy will note time of shut-down. The location of each emergency shut-off switch for natural gas is kept in the MCR Post Manual. Water shut-off is controlled electronically and is located in the Northwest Control Room.

Each shut-off control valve (or switch) has been painted with fluorescent paint that is easily visible in the dark. Each control valve has a tag affixed to it. When the valve is shut-off in an emergency, the custody personnel who shuts-off the valve is to remove the tag and submit it to the On-Duty Supervisor or person in charge at the time of the emergency. Using the tag system will ensure that the switch or valve has been turned off.

NOTIFICATIONS:

The Custody Lieutenant shall be notified of any fire or other jail emergency, if the Custody Lieutenant is not available, notifications should be made via the chain of command. Refer to 205. Significant Incident Alert Notification List.

SYSTEMS TESTING:

Twice a year or when deemed necessary by the Jail Operations Division Commander, fire drills will be conducted. A section or sections of the jail will be evacuated during a simulated fire. The scenario used in the drills will allow for the use and testing of the SCBA, evacuation routes and locations, utility shut downs, and security measures during emergencies.

The Jail Operations Division Commander or designee will schedule these drills and coordinate them with the Santa Barbara County Fire Department.

REPORTING REQUIREMENTS:

All fires, use of equipment and/or the loss of equipment, or other County property must be properly documented in an incident report.

1. Law requires a report of all fires;

Custody Operations – Policy and Procedures Manual

CHAPTER 2 ADMINISTRATIVE	222. Fire Suppressic and Evacu	-
Page: 6 of 6	Revision Date: 1/2017	Review Date: 1/2018

- 2. In cases of future possibility of legal action either criminal or civil; and
- 3. Justifies replacement.

HAZARDOUS MATERIALS SPILLS & EVACUATION:

- 1. In the event of a hazardous materials leak or spill within the jail, MCR is to immediately notify the Dispatch Center and request the County Hazardous Materials Team to respond.
- 2. MCR will notify the Shift Commander.
- 3. Should an evacuation of a housing area become necessary, the evacuation plan used in case of a fire shall be followed, as outlined in this procedure.
- 4. Many hazardous materials can give off dangerous fumes and personnel should remember to take appropriate precautions to protect themselves and inmates.

EVACUATION OF INMATES:

Inmates will be evacuated to the nearest safe and secure area as directed by the Incident Commander.

CHAPTER 2 ADMINISTRATIVE	223. Hosta	age Taking
Page 1 of 2	Revision Date: 1/2017	Review Date: 1/2018
Issued By:	Issued Date:	Effective Date:
1- thy C/ 4973		
Chief Custody Deputy		
Related Orders: Lexipol § 414		

Custody Operations – Policy and Procedures Manual

I. PURPOSE:

Hostage situations present unique problems for law enforcement/correctional agencies. The protection of the public and custody personnel is of the utmost importance. Proper planning and training will tend to reduce the risks involved with these situations.

II. POLICY:

When it has been determined that a hostage(s) have been taken, or is about to take place, the deputy or employee who first becomes aware of the occurrence shall immediately notify the Shift Commander. The Shift Commander shall evaluate the severity of the situation; take measures to ensure the safety of those inmates who are not involved in the occurrence; and attempt to keep the situation from spreading. Custody Operations has a "no hostage" policy.

III. DEFINITIONS:

Hostage – A person held by one party in a conflict as security so that specified terms will be met by the opposing party.

IV. PROCEDURES:

The Jail Operations Supervisor will take immediate steps to try to isolate and contain the incident. The Jail Operations Supervisor will contact the Jail Operations Lieutenant when feasible to determine what steps will be taken to bring the incident to a close with the least possible threat of injury or death to anyone.

PRIMARY NOTIFICATION:

In the event of a hostage situation, the notification procedure referenced in <u>205. Significant</u> <u>Incident Alert Notification List</u> will be followed.

Available jail staff on duty will be notified and will respond to the area in order to render necessary assistance without jeopardizing the security of their respective assignments.

Custody Operations – Policy and Procedures Manual

CHAPTER 2 ADMINISTRATIVE	223. Hosta	age Taking
Page: 2 of 2	Revision Date: 1/2017	Review Date: 1/2018

In the event of a hostage situation, the Special Enforcement Team (SET) and Hostage Negotiations Team (HNT) shall be notified to respond <u>first</u>, Special Operations Response Team (SORT) will be secondary due to lethal possibilities of a hostage situation. SORT will be activated to assist SET in movements within the facility and/or at the SET Team Leader's discretion.

Once the occurrence has been brought to a close, the deputy(ies) involved in the incident shall complete a supplemental report before the end of the shift. The Shift Commander shall also complete a supplemental report.

CHAPTER 2 ADMINISTRATIVE		ained Breathing aratus
Page 1 of 2	Revision Date: 1/2017	Review Date: 1/2018
Issued By:	Issued Date:	Effective Date:
1- thy C/ 4973		
Chief Custody Deputy		
Related Orders: Title 42 Code of Federal Regulations, Part 84, Subparts A, B, D, E, F, and G		

Custody Operations – Policy and Procedures Manual

I. PURPOSE:

Self-Contained Breathing Apparatus (SCBA) are available at locations throughout jail facilities and may be used to aid staff with facility evacuation. This policy identifies training, maintenance locations and storage expectations.

II. POLICY:

Custody Deputies will be trained in the use of the SCBA. It shall be the responsibility of the Custody Training Officer Coordinator make sure new employees are trained in the proper operation of the breathing apparatus upon assignment. All SCBA will be checked at each shift to ensure that they are in proper operating condition. Upon notification, Jail Maintenance will ensure air tanks are refilled and facilitate necessary repairs.

III. DEFINITIONS:

IV. PROCEDURES:

LOCATIONS:

- 1. Report Writing Room (3 with back-up tanks)
- 2. Main Control Room (1 with back-up tanks)
- 3. South Module Office (1)
- 4. East Module Office (2)
- 5. Reception Module Office (RMO) (2 with a back-up tank)
- 6. West Module Office (2)
- 7. Basement Office (Dorm 2) (1)
- 8. Basement Office (Dorm 3) (1)

CHAPTER 2 ADMINISTRATIVE		ained Breathing ratus
Page: 2 of 2	Revision Date: 1/2017	Review Date: 1/2018

Custody Operations – Policy and Procedures Manual

- 9. Northwest Module Office (1) and Control Room (2)
- 10. Key Box in the Shift Commander's Office (1)
- 11. IRC Control Room (1)
- 12. IRC Hallway by ID Room (1)
- 13. Medium Security Facility (2)
- 14. Female Medium Security Facility (1)
- 15. Laundry (1)
- 16. Santa Barbara Court Holding Facility (2)
- 17. Santa Maria Court Holding Facility (2)
- 18. Lompoc Holding Facility (2)
- 19. Kitchen Deputy, Cooks Office (1)

Page 1 of 2 4/2018 Revision Date: Review Date: 4/2018	
7/2010 7/2010	
Issued By: Issued Date: Effective Date:	
1- thy C/ 4973	
Chief Custody Deputy	
Related Orders: Lexipol § 414	

Custody Operations – Policy and Procedures Manual

I. PURPOSE:

Civil disturbances present unique problems for law enforcement/correctional agencies. The protection of the public and custody personnel is of the utmost importance. Proper planning and training will tend to reduce the risks involved with these incidents.

II. POLICY:

When it has been determined that a civil disturbance exists, or is about to take place, the deputy or employee who first becomes aware of the occurrence shall immediately notify the Shift Commander. The Shift Commander shall evaluate the severity of the situation; take measures to ensure the safety of those inmates who are not involved in the occurrence; and attempt to keep the occurrence from spreading.

III. DEFINITIONS:

CIVIL DISTURBANCE is an activity arising from a mass act of civil disobedience (such as a demonstration, riot, or strike) in which the participants become hostile toward authority, and authorities incur difficulties in maintaining public safety and order, over the disorderly crowd. It is, in any form, prejudicial to public law and order.

IV. PROCEDURES:

The Shift Commander will take immediate steps to try to isolate and contain the incident. The Shift Commander will contact the Jail Operations Lieutenant when feasible to determine what steps will be taken to bring the incident to a close with the least possible threat of injury or death to anyone.

PRIMARY NOTIFICATION:

In the event of a civil disturbance, the notification procedure referenced in <u>205. Significant</u> <u>Incident Alert Notification List</u> shall be followed.

Available jail staff on duty will be notified and will respond to the area in order to render necessary assistance without jeopardizing the security of their respective assignments.

Custody Operations – Policy and Procedures Manual

CHAPTER 2 ADMINISTRATIVE	225. Civil D	isturbances
Page: 2 of 2	Revision Date: 1/2017	Review Date: 1/2018

Once the occurrence has been brought to a close, the deputy(ies) involved in the incident shall complete a written report before the end of the shift. The Shift Commander shall complete a supplemental report.

CHAPTER 2 ADMINISTRATIVE		sonnel Evacuation an
Page 1 of 2	Revision Date: 4/2018	Review Date: 1/2019
Issued By:	Issued Date:	Effective Date:
1- tily C/ 4973		
Chief Custody Deputy		
Related Orders: N/A		

Custody Operations – Policy and Procedures Manual

I. PURPOSE:

One of the primary missions of Custody Operations is community protection. This includes operating the jail in a manner that eliminates, or greatly reduces the risk of escape. Thus, our priority is to maintain security during emergencies.

II. POLICY:

Custody Operations recognizes a responsibility for the safety of civilian personnel working in the facility; therefore the following procedures shall be implemented in the event of an emergency.

III. DEFINITIONS:


IV. PROCEDURES:

In the event of an emergency requiring evacuation of the Medical Offices and civilian personnel, the following procedure will be adhered to:

- 1. The Jail Administrative sections will be notified as directed by the Supervisor or deputy in charge at the scene. Such notification will be given only when the situation presents a danger to personnel in those sections.
 - a. Telephone and radio will be used to notify personnel in the affected areas. The staff will be notified that there is an emergency in progress, and to evacuate the building. If the electronic doors will not activate, notify MCR and stand-by for further instructions.
- 2. The Supervisor, or deputy in charge, will dispatch custody personnel to the area being evacuated.
 - a. Personnel will follow all instructions given by the deputy.



Custody Operations – Policy and Procedures Manual



Custody Operations – Policy and Procedures Manual	
---	--

CHAPTER 2 ADMINISTRATIVE	240. Hea	alth Care
Page 1 of 3	Revision Date: 01/2017	Review Date: 01/2019
Issued By:	Issued Date:	Effective Date:
1- thy C/ 4973		
Chief Custody Deputy		
Related Orders: Title 15, CCR Article 11; PC § 4011.2 and 4011.5; NCCHC – J-E-07, P&P 340		

I. PURPOSE:

The purpose of this policy is to establish guidelines for appropriate and adequate health care for inmates held at the Santa Barbara County Jail facilities.

II. POLICY:

Custody Operations contracts medical and mental health care services through a Health Care Services Provider. These services are offered within the confines of the Sheriff's Office jail facilities and are subject to all rules and regulations as described in the California Penal Code, Title 15 of the California Code of Regulations, and the National Commission on Correctional Health Care (NCCHC).

Inmates may request to visit their own personal physician by following the Inmate Physician Appointment protocol (<u>240 - Inmate Physician Appointments.doc</u>).

III. DEFINITIONS:

Sick-Call Request Form (CO-1067) – Document that is produced by Custody Operations and is used by inmates to request to see the doctor or nurse.

Health Care Maintenance – Requires health maintenance visit within an inmate's second anniversary and reasonable intervals thereafter.

IV. PROCEDURES:

HEALTH CARE REQUESTS:

To receive medical or mental health care, an inmate can submit a Sick-Call Request form to be placed on the sick-call list. The forms are available in each housing unit for this purpose. Medical staff will collect completed forms. The Sick-Call Request form is then triaged by a nurse. If the condition requires immediate attention and care, a nurse will see the inmate as soon as possible. If the condition does not require immediate attention, the inmate's name will be scheduled for the next available Clinician's sick-call. Sick-call is conducted daily; a doctor is available twentyfour hours a day, seven days a week, by telephone for consultation, and on-site emergencies

Custody Operations – Policy and Procedures Manual

CHAPTER 2 ADMINISTRATIVE	240. Hea	alth Care
Page: 2 of 3	Revision Date: 01/2017	Review Date: 01/2019

as needed. A nurse may triage inmates on request without a Sick-Call Request form. There is twenty-four (24) hour nursing coverage at the Main Jail. Dental services are available at a minimum of two (2) days per week.

HEALTHCARE REIMBURSEMENT:

The Sheriff is authorized to charge a fee in the amount of three dollars (\$3.00) for each inmateinitiated medical visit of an inmate confined in the County Jail, per <u>Penal Code</u> § 4011.2(a) Notwithstanding § 4011.1.

- 1. The fee shall be charged to the Inmate's Trust Account (see P&P 340 for further processing procedures). If the inmate has no money in his/her Inmate Trust Account, there shall be no charge for the medical visit.
- 2. An inmate shall not be denied medical care because of a lack of funds in his/her Inmate Trust Account.
- 3. The medical provider may waive the fee for any inmate-initiated treatment and shall waive the fee in any life-threatening or emergency situation, defined as those health services required for alleviation of severe pain or for immediate diagnosis and treatment of unforeseen medical conditions that if not immediately diagnosed and treated could lead to disability or death.
- 4. Follow-up medical visits at the direction of the medical staff shall not be charged to the inmate.
- 5. All currency received should be forwarded to the Sheriff's Business Office.

INTAKE MEDICAL SCREENING:

Intake Medical Screening at receiving is used to obtain important information about every new inmate's medical and mental health needs to ensure they are adequately addressed. The information is also beneficial because it enables Custody Operations to care for the safety and welfare of other inmates and jail staff.

It is the responsibility of the receiving Registered Nurse (RN) to conduct the Intake Medical Screening form on every new inmate. This includes those people who are remanded in court. If the RN is unable to complete the form, the receiving deputy completes the form based on visual observation of the inmate and on the inmate's answers to specific questions. Once completed, the receiving deputy will inform the RN. The RN will review the completed form and follow-up with the inmate.

Custody Operations – Policy and Procedures Manual

CHAPTER 2 ADMINISTRATIVE	240. Health Care	
Page: 3 of 3	Revision Date: 01/2017	Review Date: 01/2019

HEALTH CARE MAINTENANCE:

For inmates undergoing prolonged incarceration, an age appropriate and risk factor based health maintenance visit shall take place within the inmate's first anniversary of incarceration. The specific components of the health maintenance examinations shall be determined by the responsible physician based on the age, gender, and health of the inmate. Thereafter, the health maintenance examinations shall be repeated at reasonable intervals as determined by the responsible physician.

EMERGENCY MEDICAL TREATMENT:

It may be necessary for an inmate to be removed from the Main Jail and transported to a local hospital or clinic for treatment, as authorized under <u>Penal Code</u> § 4011.5 (a). If a sheriff or jailer determines that a prisoner in a county jail or a city jail under his or her charge is in need of immediate medical or hospital care, and that the health and welfare of the prisoner will be injuriously affected unless the prisoner is forthwith removed to a hospital, the sheriff or jailer may authorize the immediate removal of the prisoner under guard to a hospital, without first obtaining a court order as provided in Section 4011.

REQUESTS FOR SPECIAL MEALS:

Special meal requests will not be accommodated unless there is a legitimate medical or religious need. The jail's need to provide low cost meals is a legitimate penological concern that cannot be overcome unless the inmate has a valid first amendment (i.e. religious) or medical necessity.

Inmates requesting a special diet will submit an Inmate Request Form (SH-219) to the Compliance Sergeant. If it is based on a medical concern, the inmate will be instructed to submit a Sick-Call Request form and be examined by the doctor. If it is a legitimate medical necessity, the doctor will notify the Compliance Sergeant who will notify the kitchen and document approval in the Notes section in JMS.

Custody Operations – Policy and Procedures Manual	
---	--

CHAPTER 2 ADMINISTRATIVE	241. Mental Health Care	
Page 1 of 3	Revision Date:	Review Date:
	03/2018	01/2019
Issued By:	Issued Date:	Effective Date:
1- thy C/ 4973		
Chief Custody Deputy		
Related Orders: Title 15, CCR § 1052 and 1217; NCCHC-J-G-04; PC § 4011.6 and 1370.01; WIC § 5150		

I. PURPOSE:

Our health care services provider has established a mental health program to identify and provide treatment for mentally ill inmates. This includes those inmates suffering from conditions such as temporary depression, to severely disabled inmates who present a serious danger to themselves and/or others, and to evaluate those, when applicable, before safety cell placement.

II. POLICY:

Custody Operations will work with our health care services provider to provide appropriate treatment of inmates.

III. DEFINITIONS:

Mental Health Program – Services defined as providing mental health response, intervention, evaluation, treatment, and/or referral of qualified inmates to the Santa Barbara County Psychiatric Health Facility (PHF) as necessary.

IV. PROCEDURES:

JAIL SERVICES:

- 1. Screening The following are ways of identifying inmates needing mental health services:
 - a. Inmates who have been prior clients of Behavioral Wellness (BW);
 - i. Names of inmates booked and released are checked weekly by BW staff and associated clinic names are sent to the health care provider.
 - b. Inmates referred by jail staff members;
 - c. Inmates in safety cells;
 - d. Inmates identified through the Intake Screening Process;
 - e. Inmates identified by the health care provider's nursing staff or physician; and
 - f. Inmates referred by family members or community advocates.

Individuals identified will be triaged for assessment and treatment.

Custody Operations – Policy and Procedures Manual

CHAPTER 2 ADMINISTRATIVE	241. Mental Health Care	
Page: 2 of 3	Revision Date: 03/2018	Review Date: 01/2019

- 2. Identification of target population:
 - a. Inmates at risk for suicide;
 - b. Inmates at risk for violence due to mental disorder;
 - c. Inmates requesting mental health services;
 - d. Dual diagnosis inmates;
 - i. Mentally disordered and addicted to drugs and/or alcohol; and
 - ii. Mentally disordered and developmentally disabled;
 - e. Inmates for whom the court has ordered a psychiatric evaluation.
- 3. Treatment available:
 - a. Evaluations by Psychiatrist;
 - i. Based on assessment by mental health staff
 - b. Medication;
 - i. The health care provider's psychiatrist and/or physician evaluates and decides on the appropriate medication(s).
 - ii. The health care provider's staff administers all medication. It should be noted that a jail physician may order an inmate to be force medicated in the event of an emergency per Title 15, California Code of Regulations § 1217.
 - c. Referral of known patients to primary clinician;
 - d. Crisis counseling;
 - e. Evaluation for retention in or removal from safety cell;
 - f. Dual diagnosis referral;
 - g. Referral of developmentally disabled inmates; and
 - h. Release and discharge planning.
- 4. Assignment to PHF:
 - a. May be court ordered and must be accompanied by <u>Penal Code</u> § 4011.6 document or as evaluated by the South County Crisis Services for 5150 status. This will be coordinated with mental health staff.
 - i. Inmates identified as gravely disabled, a danger to self, and/or a danger to others per Welfare and Institutions Code § 5150; and
 - ii. Court ordered admissions due to competency concerns.

PHF:

When the decision has been made to transfer an inmate to PHF, the health care services provider will make the proper notifications to PHF and the Shift Commander. The Shift Commander will notify Custody Records so that the appropriate paperwork is completed.

Custody Operations – Policy and Procedures Manual

CHAPTER 2 ADMINISTRATIVE	241. Mental Health Care	
Page: 3 of 3	Revision Date: 03/2018	Review Date: 01/2019

The health care services provider will communicate with the PHF Director or representative concerning the inmate's mental health status daily.

When someone is ready to return to the jail, PHF will notify the health care services provider and the Shift Commander. Transport arrangements back to the jail will be made by the Shift Commander.

When an inmate housed at PHF is to be released from custody, PHF will notify the health care services provider, the Shift Commander, and Custody Records. Custody Records will process the appropriate release paperwork and the Shift Commander will ensure the inmate's personal property is taken to PHF.

CHAPTER 2 ADMINISTRATIVE	242. Suicide Prevention	
Page 1 of 2	Revision Date: 1/2017	Review Date: 1/2019
Issued By:	Issued Date:	Effective Date:
1- thy C/4973		
Chief Custody Deputy		
Related Orders: Title 15, CCR § 1219; WIC § 5150; NCCHC-J-G-05		

Custody Operations – Policy and Procedures Manual

I. PURPOSE:

To provide a comprehensive suicide prevention program within the jail by identifying those inmates who may be suicidal and have them evaluated by mental health staff as soon as possible.

II. POLICY:

Deputies will receive training on suicide prevention initially during the Custody Deputy Academy. Additional training is provided periodically through the Training Bureau and may be in conjunction with the Crisis Intervention Team (CIT).

Custody Deputies will be educated on the signs and symptoms of potential suicide risk and react appropriately. In all attempt suicides, or successful suicides, deputies are to be aware of and follow proper first aid, Cardio-Pulmonary Resuscitation (CPR), and emergency procedures.

III. DEFINITIONS:

IV. PROCEDURES:

IDENTIFICATION:

The first step in suicide prevention is the Intake Medical Screening process that takes place at intake. The Registered Nurse (RN) will ask the inmate a series of questions that, based on the responses, are intended to identify an inmate that may be suicidal. The RN will note anything observed that could indicate suicidal tendencies, notify the receiving deputy if appropriate, and notify the jail's mental health professionals.

ASSESSMENT:

If a deputy feels that a particular inmate is a suicide risk, mental health staff and the on-duty Supervisor are to be notified and an evaluation of the inmate requested. Once the mental health worker has completed an evaluation of the inmate, jail staff will consider the recommendations that mental health makes regarding precautions and housing.

Custody Operations – Policy and Procedures Manual

CHAPTER 2 ADMINISTRATIVE	242. Suicide Prevention	
Page: 2 of 2	Revision Date: 1/2017	Review Date: 1/2019

MONITORING:

Whenever possible, suicidal inmates will not be left alone within the facility. If placed alone in a camera cell, a log will be initiated, documenting the inmate's status twice, every thirty (30) minutes, in approximately fifteen (15) minute increments by using direct visual observation.

HOUSING:

If the Intake Medical Screening assessment indicates or the deputy(ies) feels an inmate may have suicidal tendencies, the inmate <u>should not</u> be placed in a single person cell. If the inmate exhibits behavior indicating an immediate danger to themselves or others, the inmate will be placed in a safety cell. The procedures for use of the safety cell will be adhered to and a Safety Cell Report shall be written.

REFERRAL:

After evaluation by mental health staff and South County Crisis Services (SCCS), the suicidal inmate may be transferred to the Santa Barbara County Psychiatric Health Facility (PHF) for treatment, per <u>Welfare and Institution Code</u> § 5150. If after twelve (12) hours the inmate is still in the safety cell, SCCS is to be called to conduct an evaluation even if the inmate's behavior does not meet the criteria of a WIC § 5150.

COMMUNICATION:

During the receiving process, if an inmate indicates they may be a suicide risk, the receiving deputy will notify the on duty medical and/or mental health staff via radio, who will respond to further evaluate the inmate. Mental health also receives information from the Classification Unit on a regular basis regarding housing assignments for mental health clients.

NOTIFICATIONS:

In the event of a jail suicide or attempt suicide involving serious injury, the notification procedure in the policy, <u>205. Significant Incident Alert Notification List</u>, will be followed.

REVIEW:

The Criminal Investigations Bureau or Risk Assessment Unit, as deemed appropriate shall investigate all jail suicides.

CHAPTER 2 ADMINISTRATIVE	243. Special	Care Inmates
Page 1 of 2	Revision Date: 1/2017	Review Date: 1/2019
Issued By:	Issued Date:	Effective Date:
1-th C/4973		
Chief Custody Deputy		
Related Orders: Title 15, CCR § 1052, 1057, 1207.5 and 1209, NCCHC- J-G-06, Custody Policy		
Manual § 209. Americans with Disabilities Ac	t (ADA)	

Custody Operations – Policy and Procedures Manual

I. PURPOSE:

The intent of this policy is that inmates with suspected mental disorders, who are a potential danger to themselves or others or appear to be gravely disabled, are promptly evaluated and, if clinically indicated, transferred to an appropriate psychiatric treatment facility. Although mental disorders are often evident at the time of initial booking, inmates may become symptomatic at any stage of incarceration. Regardless of the time of presentation, significantly disordered behavior should be evaluated promptly, within twenty-four (24) hours at the latest.

Developmental disabilities may be due to mental retardation, cerebral palsy, epilepsy, autism or a combination of disabilities. Regardless of the cause, inmates who have, or are suspected of having, developmental disabilities should be separated from the general population pending assessment to prevent their being victimized by potential predators.

II. POLICY:

Custody Operations will provide special care and housing for inmates who have physical and/or mental disabilities.

An additional mental health screening will be performed on women who have given birth within the past year and are charged with murder or attempted murder of their infants. Such screening will be performed at intake by a Registered Nurse (RN) and if the assessment indicates postpartum psychosis a referral for further evaluation will be made.

III. DEFINITIONS:

People with disabilities – Includes, but is not limited to, persons with a physical or mental impairment that substantially limits one or more of their major life activities or those persons with a record of such impairment or perceived impairment that does not include substance use disorders resulting from current illegal use of a controlled substance.

Custody Operations – Policy and Procedures Manual

CHAPTER 2 ADMINISTRATIVE	243. Special Care Inmates	
Page: 2 of 2	Revision Date: 1/2017	Review Date: 1/20198

IV. PROCEDURES:

When a person received into the jail fits the above criteria, jail staff shall:

- 1. Have medical staff respond and conduct the Intake Medical Screening process to evaluate the person for medical and/or mental health referral;
- 2. If the inmate is pre-trial, does not post bail, or is not eligible for citation release, notify Pre-trial Services and request an immediate evaluation for release;
- 3. If the inmate is not released, notify the Jail Operations Division Commander. The Jail Operations Division Commander or designee, will review the inmate's case with the health care provider's Administrator and mental health staff for possible alternate housing;
- 4. A physician's opinion will be secured within twenty-four (24) hours of identification or at the next daily Sick-Call;
- 5. The Classification Unit will assign appropriate housing with consideration to those inmates with physical and/or mental disabilities and/or special needs;
- 6. Segregate developmentally disabled inmates for their own safety;
- 7. If the inmate is a Tri-County Regional Center patient, contact Tri-County Regional Center in Oxnard at 1-805-485-3177 or the Santa Barbara office at 1-805-962-7881, and advise them when a developmentally disabled inmate is in our custody. This notification must occur within twenty-four (24) hours of the inmate's custody;
- 8. Issue extra bedding and/or clothing items as appropriate; and
- 9. Ensure specific documentation is noted in the "Person Alert" section of JMS.

CHAPTER 2 ADMINISTRATIVE	244. Communicable Diseases	
Page 1 of 6	Revision Date: 2/2019	Review Date: 1/2020
Issued By:	Issued Date:	Effective Date:
1 10011		

Related Orders: Title 15, CCR § 1051 and 1206.5; SBCPHD Online - Santa Barbara County Public

Custody Operations – Policy and Procedures Manual

I. PURPOSE:

Jail populations may have higher incidences of infectious diseases than the population at large. Diseases which inmates may be infected with include but are not limited to the following: tuberculosis (TB); sexually transmitted diseases; hepatitis; HIV/AIDS; measles, meningitis; MRSA, and others that pose serious management issues for both custody and health care staff. Because there are wide ranges of communicable diseases that can affect inmate populations and because incidence rates vary among jurisdictions, this policy directs Custody Operations with a plan that responds to infectious diseases most prevalent to local areas. This policy is established to provide guidelines for early identification, treatment, education and prevention of the spread of communicable disease in a custody setting. Part of this policy is to provide the following:

- 1. Types of communicable diseases to be reported;
- 2. Persons who shall receive the medical reports;
- 3. Sharing of medical information with inmates and custody staff;
- 4. Medical procedures required to identify the presence of disease(s) and lessen the risk of exposure to others;
- 5. Medical confidentiality requirements;

1 th 4973

Chief Custody Deputy

Health Department & Questions and Answers About TB; NCCHC-J-B-01

- 6. Housing considerations based upon behavior, medical needs, and safety of the affected inmates;
- 7. Provisions for inmate consent that address the limits of confidentiality; and
- 8. Reporting and appropriate action upon the possible exposure of custody staff to a communicable disease.

Custody Operations – Policy and Procedures Manual

CHAPTER 2 ADMINISTRATIVE	244. Communicable Diseases	
Page: 2 of 6	Revision Date: 2/2019	Review Date: 1/2020

II. POLICY:

Custody staff will work cooperatively with medical staff to establish development and implementation of an Infection Control Program. The program shall include, but not limited to, concurrent surveillance of inmates and staff, prevention techniques and treating/reporting of infections in accordance with local and state laws.

New arrests will be screened by medical staff upon intake to determine any potential for outbreaks by using the Intake Medical Screening form. All efforts will be made to identify any potential for communicable disease.

III. DEFINITIONS:

Infection Control Program – Includes procedures for identification, treatment, isolation, surveillance, immunization (when applicable), prevention, education, and follow-up.

Local Health Officer – Licensed physician who is appointed pursuant to <u>Health & Safety</u> <u>Code</u> § 101000 to carry out duly authorized orders and statutes related to public health within their jurisdiction.

Negative Airflow Cells – C-7 & C-8, Northwest cells 21-24, and all of new East addition (EI-25 through EI-38).

IV. PROCEDURES:

All inmates will be screened at the time of booking by a Registered Nurse (RN), using the Intake Medical Screening Form.

- 1. Any inmate suspected of having any infectious or communicable disease noted above, will immediately be reported to appropriate medical staff. Depending on the type of disease and until confirmation of the problem, in addition to accordance with appropriate recommendations, the inmate may be housed in a single person cell or negative airflow cell.
- 2. Should an inmate exhibit or verbalize any known airborne communicable disease, the deputies are to immediately use precautions by placing a mask on the inmate and use universal precautions.
 - a. If an inmate is placed in a cell, a warning sign will be posted on the door for all other staff to view.
 - b. The on-duty Jail Operations Lieutenant will be notified and will initiate the following:

Custody Operations – Policy and Procedures Manual

CHAPTER 2 ADMINISTRATIVE	244. Communicable Diseases	
Page: 3 of 6	Revision Date: 2/2019	Review Date: 1/2020

i. Consult with the health care provider's Administrator. The health care provider's Administrator will consult with the Local Health Officer/Public Health Officer on all inmates with reportable illnesses and whenever a condition of multiple spread occurs. Contact:

Disease Control and Prevention Manager Public Health Disease Control 345 Camino Del Remedio Santa Barbara, CA 93110 (805) 681-5121 or (805) 681-8286

- 3. If an individual is brought to the jail on a misdemeanor warrant for <u>Health & Safety Code</u> § 3285, or during the Intake Medical Screening process exhibits symptoms of active TB (excessive coughing, fever, coughing up blood, etc.), or discloses any active communicable disease, deputies will take universal precautions immediately and follow the above procedures.
 - a. For TB: If an inmate attempts to post bail, is eligible for citation release, or is due to be released through some other legal process, the Public Health Department, Disease Control and Prevention is to be contacted at the number above **prior to release**.

NEGATIVE AIRFLOW CELLS PROCEDURES:

The magnehelic gauges located outside the housing area to any negative airflow cell will be checked, once each shift, by the module deputy to ensure these cells remain in a negative airflow state. The gauges indicate the difference in pressure between the cell (identified by number) and the outside corridor.

Deputies shall follow the following procedures when checking the status of negative airflow cells:

- 1. Check the gauge reading:
 - b. For magnehelic gauges with ranges from 0 0.50, the gauge should read between 0.1 and 0.4.
 - c. For magnehelic gauges with ranges from 0 1.0, the gauge should read between 0.2 and 0.8.
- 2. If the range of any gauge is not within the prescribed range listed above, the deputy will ensure that all doors to the cell and living area are securely closed and check the gauge again after allowing the gauge to reset (approximately 3-5 minutes). If this process did not rectify the gauge reading, the deputy will move on to step 3.

Custody Operations – Policy and Procedures Manual

CHAPTER 2 ADMINISTRATIVE	244. Communicable Diseases	
Page: 4 of 6	Revision Date: 2/2019	Review Date: 1/2020

3. The deputy will inspect the interior of the cell whose gauge is out of range to attempt to locate any blockages associated with the air return or supply vents and will have the cell and/or vents cleaned to remove any material which may be interfering with negative airflow.

If the above steps do not rectify the gauge readings, the deputy will submit a work order documenting the gauge range discrepancy and will not utilize this cell for any inmates necessitating negative airflow precautions until the gauge reading is within normal ranges again and/or has been repaired.

These checks and any noted discrepancies will be documented on the Module Recap.

CONTACT INVESTIGATION FOR TB:

A Contact Investigation is the process to identify persons who have been exposed to a newly diagnosed case of TB or other communicable disease. Effective contact investigations require good teamwork.

In the event a deputy discovers an inmate has a communicable disease, the following protocol will be followed. **It is very important that this be a timely response**:

- 1. The deputy will notify medical staff immediately and isolate the inmate. Remember to **protect yourself**.
- 2. The on-duty Supervisor will be immediately notified.
- 3. Medical staff will confirm the disease as soon as possible to determine the level of contagiousness. Medical staff will notify the on-duty Supervisor.
- 4. If it is determined that the inmate is contagious, the on-duty Supervisor will initiate a "Contact Investigation" to assist the Public Health Department.
- 5. The Jail Operations Lieutenant is responsible for notifying support staff, contractors or any other related department that may have been exposed. This should be done in a timely fashion.
- 6. The goal of a contact investigation is to identify all persons who have been in contact with the inmate or source. The inmate may not be the original source.

Custody Operations – Policy and Procedures Manual

CHAPTER 2 ADMINISTRATIVE	244. Communicable Diseases	
Page: 5 of 6	Revision Date: 2/2019	Review Date: 1/2020

- 7. The on-duty Supervisor will provide medical staff and the Public Health Department with the names of all the inmates that were housed with the source since intake and the names of the deputies that may have been exposed.
- 8. The Contracts Management Lieutenant will work in conjunction with medical staff and the Public Health Department to identify which contacts are close and which are high risk.

Custody Operations, Custody Support, our health care provider and the Public Health Department will work in conjunction and cooperatively to make notification of all potential contacts and advise for treatment and containment.

ECTOPARASITE DECONTAMINATION/SEGREGATION:

If an inmate is identified by medical staff as having an ectoparasitic infestation, the following procedures shall be followed, unless specifically modified by medical staff:

- 1. The deputy responsible for supervising the inmate will initiate the forty-eight (48) hour medical observation log.
- 2. Initiate medical segregation of inmate(s) identified as having an ectoparasitic infestation to prevent the infestation from spreading. This medical segregation can occur in a single or two-person cell as long as inmates who are not infected are not exposed. If multiple inmates are identified with the same infestation, they can remain housed together. All other inmates housed with an individual who has been diagnosed with an infestation shall be screened by medical staff as soon as possible.
- 3. Inmate(s) shall be instructed to shower in warm water and will be given access to the shower if needed.
- 4. Inmate(s) will be issued replacement clothing, linen, sandals and a replacement mattress.
 - a. The inmate(s) mattress shall be taken to laundry and disinfected with permethrin spray and left to air dry for approximately one (1) hour before being re-issued.
 - b. The inmate(s) clothing, linen and sandals shall be placed in a yellow precautions bag and laundered separately from other linens on the hottest temperature setting by laundry workers.
- 5. Any cell or location the inmate has been housed in or will be housed in will be thoroughly cleaned and cleansed with permethrin spray. Staff or inmate workers cleaning each cell

Custody Operations - Policy and Procedures Manual

CHAPTER 2 ADMINISTRATIVE	244. Communicable Diseases	
Page: 6 of 6	Revision Date: 2/2019	Review Date: 1/2020

shall be provided with appropriate protective equipment to include a gown and N-95 mask.

- 6. Inmate will be administered medication as appropriate by medical staff.
- 7. Medical isolation timeline of forty-eight (48) hours will begin, unless specifically modified by medical staff.
- 8. After forty-eight (48) hours have transpired, the deputy will repeat steps 2-5 above and return the inmate to their original cell (medical segregation is no longer required, unless specifically indicated by medical staff)
- 9. After one week has transpired, the deputy will repeat steps 3-5 above (medical segregation is not required, unless specifically indicated by medical staff).

Once completed, the forty-eight (48) hour medical observation log will be returned to medical.

REPORTING:

The health care provider will be responsible for ensuring required confidentiality reporting is enforced. If any custody staff is exposed, they will immediately notify their supervisor for further action.

The health care provider will also report all mandatory reportable diseases as listed by the County of Santa Barbara Public Health Department. This list is provided to the health care provider and the Contracts Management Lieutenant from the Public Health Department.

Custody Operations –	Policy and	d Procedures Manual
----------------------	------------	---------------------

CHAPTER 2 ADMINISTRATIVE	245. Automated External Defibrillators (AED)	
Page 1 of 4	Revision Date: 1/2017	Review Date: 1/2019
Issued By:	Issued Date:	Effective Date:
1-th - 1/4973		
Chief Custody Deputy		
Related Orders: N/A		

I. PURPOSE:

The purpose of this policy is to provide staff the information needed to properly utilize the Automated External Defibrillator (AED).

II. POLICY:

Sheriff's Office employees shall serve as supplemental resources to the Emergency Medical Services (EMS) System delivery of care in the event of a sudden cardiac arrest situation.

III. DEFINITIONS:

IV. PROCEDURES:

DEPLOYMENT:

AED trained Sheriff's Office employees may be present at or in the vicinity of a critical incident involving possible cardiac arrest patients. Once on scene, the employee shall start rescue measures if the patient is suffering from a possible cardiac arrest. This shall only be done if other EMS System personnel (i.e., health care provider staff, Fire Department personnel or ambulance personnel/paramedics), are not at the scene at the time of the employee's arrival.

BASIC PROCEDURE FOR FIRST RESPONDER DEFIBRILLATION:

Confirm the patient is unconscious, no pulse, and not breathing, or unconscious, no pulse with agonal respiration AND that the patient is an adult or child weighing over 90 pounds.

IF TRAUMA EXISTS:

Prepare patient for immediate transport. As time permits, prior to paramedic arrival, initiate defibrillation protocol.

1. Initiate Cardio-Pulmonary Resuscitation (CPR) until the AED is attached to patient.

Custody Operations – Policy and Procedures Manual

CHAPTER 2 ADMINISTRATIVE		ated External tors (AED)
Page: 2 of 4	Revision Date: 1/2017	Review Date: 1/2019

- 2. The AED will audibly instruct the rescuer to place the AED electrode pads on the patient's bare chest. One electrode pad will be placed under the right collarbone and the other on the left side of the chest below the left breast. If the patient has thick chest hair, it may be necessary to shave areas where the electrode pads can be placed.
- 3. The AED will automatically analyze the heart rhythm. This process occurs in foursecond intervals. Do not touch the patient while the AED is analyzing the heart rhythm.
- 4. The AED will detect noise artifact in the ECG, noise could be introduced by excessive moving of the patient or electronic devices from external sources like cellular phones and radio telephones. The AED will prompt the rescuer "ANALYSIS INTERRUPTED, STOP PATIENT MOTION." Remove other electronic devices within a fifteen (15) feet radius. The AED will then proceed to reanalyze the rhythm.

UN-SHOCKABLE RHYTHM:

- 1. If the victim's heart rhythm is NOT in a shockable state, the AED will prompt "CHECK FOR SIGNS OF CIRCULATION. If no circulation, START CPR." If the rescuer hears the above message then the rescuer needs to check for a pulse and respirations. If absent, perform one minute of CPR.
- 2. After one minute of CPR, check for a pulse and respirations. If absent, the AED will analyze the heart rhythm again and audibly state "DO NOT TOUCH PATIENT, ANALYZING RHYTHM."
- 3. If the patient remains in a non-shockable rhythm, pulse less and non-breathing, continue CPR until the arrival of EMS personnel.

SHOCKABLE RHYTHM:

- 1. If the patient is in a shockable cardiac rhythm, the AED will audibly tell the rescuer(s) "SHOCK ADVISED", "STAND CLEAR, PUSH THE FLASHING BUTTON TO DELIVER SHOCK."
- 2. Clear bystanders and rescuer(s) away from the patient.
- 3. Press the flashing button to deliver shock.

Custody Operations – Policy and Procedures Manual

CHAPTER 2 ADMINISTRATIVE		ated External tors (AED)
Page: 3 of 4	Revision Date: 1/2017	Review Date: 1/2019

- 4. After delivering the shock, the AED will analyze the heart rhythm automatically, audibly telling the rescuer, "DO NOT TOUCH THE PATIENT, ANALYZING RHYTHM."
- 5. If the patient remains in a shockable rhythm (ventricular fibrillation or tachycardia), the AED will tell the rescuer, "SHOCK ADVISED, CHARGING." After the AED is fully charged and ready to deliver a shock, the AED will audibly tell the rescuer, "STAND CLEAR, PUSH FLASHING BUTTON TO DELIVER SHOCK" continue to deliver defibrillate shocks.
- 6. After three shocks, the AED will audibly prompt the rescuer "CHECK FOR SIGNS OF CIRCULATION, IF NO CIRCULATION, START CPR." If the patient remains in a shockable rhythm, perform one minute of CPR.
- 7. If after any of the shocks the patient exhibits a pulse with or without respiration maintain airway and assist ventilation as needed.
- 8. If the patient returns to a pulse less state, check pulse and respiration and allow the AED to analyze the patient.
- 9. The sequence is three shocks or one "no shock advised" followed by one minute of CPR, and then repeated.

CHAIN OF COMMAND:

- 1. Sheriff's Office AED trained employee will relinquish the patient to Fire Department personnel, ambulance personnel/paramedics and/or any other EMS personnel who arrive on scene. This transfer of the patient will be completed at the first opportunity available and/or under the direction of medical staff on scene.
- 2. After the rescuer has been relieved by on scene medical staff, the rescuer will determine if he/she needs to assist the medical staff on scene and notify his/her supervisor as soon as practical.

REPORTING:

1. After any incident which involves the use of an AED by an AED trained Sheriff's Office employee, an Incident Report will be completed detailing the circumstances under which the AED was used. Copies of these reports will be sent to the Department AED Quality Control Coordinator for review. All reports will then be forwarded to the Training Bureau.

Custody Operations – Policy and Procedures Manual

CHAPTER 2 ADMINISTRATIVE		ated External tors (AED)
Page: 4 of 4	Revision Date: 1/2017	Review Date: 1/2019

- 2. After an AED is used on a patient, the unit is to be delivered to the department's Quality Control Coordinator who will download the information collected by the AED regarding the patient's heart rhythm. The department AED Quality Control Coordinator will incorporate the data received from the AED into their report.
- 3. When the AED is returned to the Sheriff's Office from the department's Quality Control Coordinator, the receiving deputy/staff member will ensure that the AED is properly cleaned and visually inspected before placing it back into the Sheriff's Office vehicle or storage location.
- 4. When the yearly inventory of AED's is conducted, an inspection of all AED's will be completed. This inspection will included a visual inspection, functionality inspection, and battery inspection. The inspection will be completed by the Sergeant of Custody Maintenance and custody's healthcare services provider; preferably the Healthcare Services Administrator. The inspection will be documented in memorandum format and provided to the respective Lieutenant(s) for review.

CHAPTER 2 ADMINISTRATIVE	246. Inter-Facility Transfer of Medical/Mental Health Records	
Page 1 of 3	Revision Date: 1/2017	Review Date: 1/2019
Issued By:	Issued Date:	Effective Date:
1- th C/ 4973		
Chief Custody Deputy		
Related Orders: Title 15, CCR §§ 1205(c) and 1206 (n); NCCHC-J-E-02		

Custody Operations – Policy and Procedures Manual

I. PURPOSE:

The purpose of this policy is to ensure the proper, timely and confidential transfer of medical/mental health records when an inmate is transferred to another facility.

II. POLICY:

Custody Operations, in cooperation with the health care provider, will transfer individualized pertinent health care information to the health authority of another correctional system, medical facility, or mental health facility at the time the inmate is transferred. This information will be transferred in a consistent and confidential format.

III. DEFINITIONS:

IV. **PROCEDURES**:

NOTIFICATIONS:

When the transfer of an inmate is pending, Custody Records will notify the Medical Unit. Custody Records will also provide the Medical Unit a copy of the daily release roster. The information shall include the full name and booking number of the inmate; the name of the facility the inmate is being transferred to and the date/time of the transfer.

HEALTH CARE PROVIDER RESPONSIBILITIES:

Medical staff will fill out the Confidential Medical/Mental Health Information Transfer Form on each inmate. The information on the form shall include, but will not be limited to the following:

- 1. A list of all medications currently administered with all prescribing information: name of medication, dosage, frequency, start and stop date, etc.;
- 2. Date form completed;
- 3. A list of identified medical/mental health problems;

Custody Operations – Policy and Procedures Manual

CHAPTER 2	246. Inter-Facility Transfer of	
ADMINISTRATIVE	Medical/Mental Health Records	
Page: 2 of 3	Revision Date: 1/2017	Review Date: 1/2019

- 4. If applicable, information regarding pregnancy, lab work and pending appointments;
- 5. Pertinent test results requiring follow-up; and
- 6. Provide photocopy of any pertinent sections of the medical record, and the medical consent form signed by the inmate.

RECORDS SENT WITH TRANSPORTING DEPUTY:

Medical records <u>shall</u> be sent <u>with</u> the transporting deputy and the inmate. The medical staff is to complete the Transport Instructions (SH-204) form, which are to be attached to the outside of the sealed envelope containing the medical records. Necessary inmate medication and health care information shall be provided to the transporting staff, together with precautions necessary to protect staff and inmate passengers from disease transmission during transport. Transporting deputies should be advised of the following:

- 1. Diabetes;
- 2. Communicable diseases;
- 3. Potential mental health problems (violence);
- 4. Pregnancy;
- 5. Suicidal tendencies;
- 6. Incontinence/vomiting;
- 7. Seizures;
- 8. Asthma;
- 9. Heart problems/medications;
- 10. Open wounds;
- 11. Limitations on inmate movement;
- 12. Crutches, glasses, dentures or other prostheses;
- 13. Fractures;

Custody Operations – Policy and Procedures Manual

CHAPTER 2 ADMINISTRATIVE		ility Transfer of Health Records
Page: 3 of 3	Revision Date: 1/2017	Review Date: 1/2019

- 14. Back injuries; and
- 15. Possible need to seek medical treatment en route.

NOTE: When possible, the inmate should receive all essential medications prior to transport.

A copy of the Medical Information Transfer form is to be placed in the inmate's medical record at the Main Jail.

Santa Barbara County Sheriff's Office Custody Operations – Policy and Procedures Manual

CHAPTER 3 OPERATIONS

CHAPTER 3 OPERATIONS

Custody Operations – Policy and Procedures Manual

CHAPTER 3 OPERATIONS	300. Counts	
Page 1 of 5	Revision Date: 3/2019	Review Date: 1/2020
Issued By:	Issued Date:	Effective Date:
1- til C/ 4973		
Chief Custody Deputy		
Related Orders: Title 15, CCR § 1040	•	•

I. PURPOSE:

The purpose of the policy is to ensure inmate counts are conducted in a timely and accurate manner.

II. POLICY:

Custody Operations shall conduct two (2) separate counts: the formal or scheduled count, conducted twice in each twenty-four (24) hour period, and the unscheduled or informal count which can be conducted at any time.

III. DEFINITIONS:

Formal Count – At this time each inmate will be identified by armband and accounted for using the Housing Roster. Each shift will be responsible for conducting a formal count. A positive verification must be made that all inmates are present and accounted for and physical observation of the condition of each inmate.

Informal Count – This count is conducted at various times throughout a twenty-four (24) hour period, as often as possible. An informal count is performed by conducting a walk-through of the cell and inmate workers' area, observing and counting the inmates.

Housing Roster– Any computer-generated roster listing the names and identifying information of inmates housed within any of the Santa Barbara County Jail facilities. Housing rosters may or may not contain inmate photos.

IV. PROCEDURES:

Formal counts will be conducted once each shift. During count, inmate movement will be limited to emergencies and/or to accommodate the transport of inmates to court. Completed count sheets will be verified and discrepancies resolved. Copies of the count sheets shall be retained in the daily recap.

Custody Operations – Policy and Procedures Manual

CHAPTER 3 OPERATIONS	300. 0	Counts
Page: 2 of 5	Revision Date: 3/2019	Review Date: 1/2020

When conducting a formal count, the deputy shall use and compare the inmate's wristband and face to ensure they match. During the count, deputies are to ensure all inmates in Restrictive Housing units (Northwest, East Addition, and IRC) are in their assigned cell.

Inmates must be seen and identified. When counting inmates, the deputy will be certain they see "flesh" in <u>all cases</u>; this includes looking for indications that the inmate may be ill, injured, or signs of having attempted suicide, been involved in an altercation or in need of assistance.

If at any time these procedures cannot be followed, the Shift Commander will be notified immediately. Any action taken that deviates from policy shall be annotated in the module and shift commander recaps.

Dorm count procedures (S Dorm)

Refer to P&P 305 - Bed Assignment Policy.

1. Deputy will announce count time.

2. Count will be conducted with a printout of the current housing roster.

- 3. All inmates will be instructed to sit on their bunks.
- 4. Deputy walks through South dorm and completes count with the door secured or while another deputy stands by.
- 5. Deputy checks wristband, bunk assignments, and matches it to the housing roster. A visual safety check of the inmates and cell will be completed at this time.
- 6. Deputy checks no bunk assigned inmates wristband, face and matches it to the count sheet. If inmate's name is not listed on the housing roster, the deputy will need to add the inmates name and CID number to the housing roster.
- 7. Once all inmates are accounted for, the deputy announces that the count is clear.
- 8. Deputy will give a PREA announcement and communicate expectations.
- 9. Deputy documents any missing wristbands and is responsible for issuing a new wristband and documenting the issuance of a new wristband in the jail management system.

Custody Operations – Policy and Procedures Manual

CHAPTER 3 OPERATIONS	300. 0	Counts
Page: 3 of 5	Revision Date: 3/2019	Review Date: 1/2020

- 10. Once count is complete, the deputy shall highlight the names of inmates on the housing roster that were not accounted for.
- 11. Signature/body number/date/time at the bottom of the housing roster.

Dorm Count Procedures (MBD/S Tank/E23/E24)

1. Deputy will announce count time.

2. Count will be conducted with a printout of the current housing roster.

- 3. All inmates will be instructed to get properly dressed and line up.
- 4. Do not proceed with count until all inmates are up.
- 5. Deputy will provide instructions to inmates on how count will be conducted. (Example: When I call your name, come up, show me your wristband, and step back into the cell until count is complete.)
- 6. Deputy checks wristband, and verifies with the housing roster. A visual safety check of the inmates and cell will be completed at this time.
- 7. Do not proceed until inmate has stepped back. Continue with count until you have accounted for everyone on your housing roster. If there are inmates remaining that you have not verified with the housing roster you will need to add their name and CID number to the housing roster.
- 8. Once all inmates are accounted for, the deputy announces that the count is clear.
- 9. Deputy will give PREA announcement and communicate expectations.
- 10. Deputy documents any missing wristbands and is responsible for issuing a new wristband and documenting the issuance of a new wristband in the jail management system.
- 11. Once count is complete, the deputy shall highlight inmates on the housing roster that were not accounted for.

Custody Operations – Policy and Procedures Manual

CHAPTER 3 OPERATIONS	300. 0	Counts
Page: 4 of 5	Revision Date: 3/2019	Review Date: 1/2020

12. Signature/body number/date/time at the bottom of the housing roster.

Linear count procedures (East and West modules)

1. Deputy will announce count time.

2. Count will be conducted with a printout of the current housing roster.

- 3. All inmates will be instructed to sit on their bunks.
- 4. Deputy walks through the housing unit and completes count with the outer sally port door secured while a second deputy stands by.
- 5. Deputy checks wristband, and matches it to the housing roster. A visual safety check of the inmates and cell will be completed at this time. Cells will be inspected for graffiti, markings, damage of jail property, clothing or any other rule violation.
- 6. If an inmate's name is not listed on the housing roster, the deputy will need to add the inmates name and CID number to the housing roster.
- 7. Once all inmates are accounted for, the deputy announces that the count is clear.
- 8. Deputy will give PREA announcement and communicate expectations.
- 9. Deputy documents any missing wristbands and is responsible for issuing a new wristband and documenting the issuance of a new wristband in the jail management system.
- 10. Once count is complete, the deputy shall highlight inmates on the housing roster that were not accounted for.
- 11. Signature/body number/date/time at the bottom of the housing roster.

NW/IRC count procedures

- 1. A minimum of two deputies will conduct count.
- 2. **Count will be conducted with a printout of the current housing roster.**

Custody Operations – Policy and Procedures Manual

CHAPTER 3 OPERATIONS	300. 0	Counts
Page: 5 of 5	Revision Date: 3/2019	Review Date: 1/2020

- 3. Upon entering a cell, a deputy checks wristband, and verifies with the housing roster. A visual safety check of the inmates and cell will be completed at this time.
- 4. The second deputy will stand near the cell door to maintain officer safety.
- 5. Deputy will give PREA announcement and communicate expectations.
- 6. Deputy documents any missing wristbands and is responsible for issuing a new wristband and documenting the issuance of a new wristband in the jail management system.
- 7. Once count is complete, the deputy shall highlight inmates on the housing roster that were not accounted for.
- 8. Signature/body number/date/time at the bottom of the housing roster.

ACCURACY:

Each count must be completed accurately and promptly. If there is any doubt as to the accuracy of the count, do the count again. The count, in the final analysis, depends entirely upon the accuracy of each individual deputy who actively takes part in the count.

- 1. Do not let any phase of the count break down.
- 2. For formal counts, verify each inmate's identity against the photo on the inmate's wristband to ensure they match.
- 3. The module deputy(ies) responsible for the count should be firm and in complete control of the situation.

DISPOSAL OF HOUSING ROSTERS:

CHAPTER 3 OPERATIONS	301. Inmate	Classification
Page 1 of 6	Revision Date: 1/2017	Review Date: 1/2018
Issued By:	Issued Date: 6/29/2016	Effective Date: 6/29/2016
Chief Custody Deputy		
Related Orders: Title 15, CCR § 1050, 1051, 1052 CFR 115.15, 28 CFR 115.41, 28 CFR 115.42, 28 C	· · · · ·	

Custody Operations – Policy and Procedures Manual

I. PURPOSE:

The purpose of this policy is to ensure a written classification program is implemented, that properly assigns inmates to housing units and activities according to the categories of sex, age, criminal sophistication, seriousness of crime charged, physical or mental health needs, assaultive/non-assaultive behavior, and other criteria, which will provide safety and security for inmates, staff and the facility.

II. POLICY:

Inmate classification shall be in accordance and compliance with applicable laws and Title 15 of the California Code of Regulations. Classification shall be administered based on objective criteria and be uniformly understood and applied.

Classification assignments and housing decisions shall be supported by all available information, such as:

- 1. Prior criminal history;
- 2. Past behavior in custody;
- 3. Sophistication of crime(s);
- 4. Length of sentence;
- 5. Potential for violent or assaultive behavior;
- 6. Medical and/or mental health status, when appropriate, ADA requirements;
- 7. Age; and
- 8. Any other information that will provide for the safety of staff and other inmates.

Custody Operations – Policy and Procedures Manual

CHAPTER 3 OPERATIONS	301. Inmate	Classification
Page: 2 of 6	Revision Date: 1/2017	Review Date: 1/2018

Classification is separate from any discipline. Jail rule infractions, misconduct, and the resulting disciplinary actions may be considered in classification assignments, housing assignments, and program eligibility.

A classification record will be maintained on each inmate housed in the jail facilities. This record is separate from the inmate's custody records file. Classification records are initiated when the inmate is booked and are maintained for five (5) years after the inmate is released from custody. The classification record includes the following:

- 1. Interview and placement record, which consists of:
 - a. Initial Custody Assessment Scale and Classification Assessment Questionnaire;
 - b. Alerts and/or Cautions;
 - c. Custody and Housing Level;
 - d. Housing assignments and any changes; and
 - e. Information from the medical and/or mental health staff.
- 2. Copies of Inmate Disciplinary Reports (IDR);
- 3. Records of applicable jail incident reports;
- 4. Criminal history information; and
- 5. Any other information deemed necessary for safety and security reasons.

CONFIDENTIALITY:



III. DEFINITIONS:

Criminal history – Records and/or information obtained through the California Law Enforcement Telecommunications System (CLETS).

National criminal history (FBI) or (III) – Records and/or information obtained through the National Law Enforcement Telecommunications System (NLETS).

Custody Operations – Policy and Procedures Manual

CHAPTER 3 OPERATIONS	301. Inmate	Classification
Page: 3 of 6	Revision Date: 1/2017	Review Date: 1/2018

Pre-trial detainee – An offender whose case has not been adjudicated.

Sentenced inmate – Inmate that is sentenced on all local charges.

Transgender - A person whose gender identity (i.e., internal sense of feeling male or female) is different from the person's assigned sex at birth. (28 CFR 115.5)

Intersex – A person whose sexual or reproductive anatomy or chromosomal pattern does not seem to fit typical definitions of male or female. Intersex medical conditions are sometimes referred to as disorders of sex development. (28 CFR 115.5)

Gender Nonconforming - Behavior and/or gender expression by an individual that does not match traditional masculine or feminine gender norms.

IV. PROCEDURES:

CLASSIFICATION AT RECEIVING:

The receiving deputy plays an integral role in the inmate classification process. This deputy is the first member of the jail staff to come into contact with the inmate. Many times the receiving deputy may determine that an individual is intoxicated, under the influence of drugs, or mentally disoriented. The deputy shall communicate the appropriate information to the Shift Commander and to the Classification Unit Deputy.

INITIAL CLASSIFICATION INTERVIEW AND ASSESSMENT:

After it has been determined that the inmate will remain in custody and not be released, the inmate will be interviewed by a Classification Unit Deputy. The Classification Unit Deputy will complete the inmate questionnaire, including provisions for the Prison Rape Elimination Act or PREA within seventy-two (72) hours of arrival to the facility. (28 CFR 115.41 (b))

The intake screening shall consider, at a minimum, the following criteria to assess inmates for risk of sexual victimization: (28 CFR 115.41 (c) 1; 28 CFR 115.41 (d); 28 CFR 115.42 (c))

- 1. Whether the inmate has a mental, physical, or developmental disability;
- 2. The age of the inmate;
- 3. The physical build of the inmate;

Custody Operations – Policy and Procedures Manual

CHAPTER 3 OPERATIONS	301. Inmate	Classification
Page: 4 of 6	Revision Date: 1/2017	Review Date: 1/2018

- 4. Whether the inmate has previously been incarcerated;
- 5. Whether the inmate's criminal history is exclusively nonviolent;
- 6. Whether the inmate has prior convictions for sex offenses against an adult or child;
- 7. Whether the inmate is or is perceived to be gay, lesbian, bisexual, transgender, intersex, or gender nonconforming;
- 8. Whether the inmate has previously experienced sexual victimization;
- 9. The inmate's own perception of vulnerability; and
- 10. Whether the inmate is detained solely for civil immigration purposes.

An inmate's risk level shall be reassessed when warranted due to a referral, request, incident of sexual abuse, or receipt of additional information that bears on the inmate's risk of sexual victimization or abusiveness. Inmates assigned to involuntary segregated housing units shall only remain in segregated housing until an alternative means of separation from likely abusers can be arranged, and such an assignment shall not ordinarily exceed a period of thirty (30) days. Inmates may not be disciplined for refusing to answer or for not disclosing complete information in response to questions asked during the initial screening process. (28 CFR 115.41; 28 CFR 115.42 (c) 1)

If the screening indicates that a jail or prison inmate has experienced prior sexual victimization, whether it occurred in an institutional setting or in the community, staff shall ensure that the inmate's Classification status is reassessed within thirty (30) days and is offered a follow-up meeting with a medical or mental health practitioner within fourteen (14) days of the intake screening. (28 CFR 115.41 (f); 28 CFR 115.41 (g) 1; 28 CFR 115.81)

If the screening indicates that, a jail or prison inmate has previously perpetrated sexual abuse, whether it occurred in an institutional setting or in the community, staff shall ensure that the inmate is offered a follow-up meeting with a mental health practitioner within fourteen (14) days of the intake screening. (28 CFR 115.81) An immediate referral shall be made to the agency PREA coordinator. Standing Together to End Sexual Assault (STESA) Counseling Services shall be offered in addition to services provided by Jail Medical/Mental Health.

Any information related to sexual victimization or abusiveness that occurred in an institutional setting shall be strictly limited to medical and mental health practitioners and

Custody Operations – Policy and Procedures Manual

CHAPTER 3 OPERATIONS	301. Inmate	Classification
Page: 5 of 6	Revision Date: 1/2017	Review Date: 1/2018

other staff, as necessary, to inform treatment plans and security and management decisions, including housing, bed, work, education, and program assignments, or as otherwise required by federal, state, or local law. (28 CFR 115.41 (a) 1; 28 CFR 115.42 (a) 1; 28 CFR 115.42 (b) 1; 28 CFR 115.43 (a) 1; 28 CFR 115.81)

Medical and mental health practitioners shall obtain informed consent from inmates before reporting information about prior sexual victimization that did not occur in an institutional setting, unless the inmate is under the age of eighteen (18). (28 CFR 115.81)

During initial intake interview, the Classification Deputy will issue the inmate a Jail Discharge Planning/EM Application with brief summary of conditions.

CLASSIFYING THE INMATE:

The first variable in classification is the inmate's legal status. The Classification Unit Deputy will make a determination as to whether the inmate is:

- 1. A pre-trial detainee;
- 2. Sentenced inmate;
- 3. Sentenced to state prison;
- 4. Civil inmate only (including SVP);
- 5. Juvenile;
- 6. Witness only; or
- 7. Other classification.

The Classification Unit Deputy shall initiate a search for information to obtain the following:

- 1. Criminal history (CII);
- 2. National criminal history (FBI) or (III);
- 3. Previous classification records; and
- 4. Gang affiliations or nicknames.

Custody Operations – Policy and Procedures Manual

CHAPTER 3 OPERATIONS	301. Inmate	Classification
Page: 6 of 6	Revision Date: 1/2017	Review Date: 1/2018

The above information will be incorporated into the inmate's classification record.

Based on all the information obtained, the Classification Unit Deputy shall assign the inmate an initial classification and housing assignment. (28 CFR 115.43 (d))

Classification assignments and housing decisions continue beyond the initial assessment process. Classification is a continual process that follows the inmate through the entirety of their incarceration and provides avenues for grievances and appeals.

A comprehensive classification plan is maintained in a separate manual.

CHAPTER 3 OPERATIONS	302. Inmate Movement	
Page 1 of 2	Revision Date: 1/2017	Review Date: 1/2018
Issued By:	Issued Date:	Effective Date:
1- thy 1/4973		
Chief Custody Deputy		
Related Orders: P&P § 334		

Custody Operations – Policy and Procedures Manual

I. PURPOSE:

The purpose of this policy is to ensure the safety and security of inmates and deputies during inmate movement. The security level required for the safe movement of all inmates shall vary according to the inmate's classification.

II. POLICY:

Custody Operations shall ensure that all movement of inmates within the security corridors of the jail is accomplished in a safe, secure, and consistent manner.

III. DEFINITIONS:

Immediate Housing Area – Any single person and two person cells are the occupying inmate's immediate housing area. The secure dayroom of the Restrictive Housing unit is also part of the immediate housing area.

IV. PROCEDURES:

There are two major categories of inmate classification that determine the security level required for each inmate. In addition, any special instructions or requirements noted in the Jail Management System (JMS) should be followed, regardless of their classification or housing. ALL INMATE MOVEMENT WILL BE ESCORTED (with the exception of work crews under supervision).

The following are the two (2) major security categories, and the movement guidelines apply to each:

GENERAL MOVEMENT;

Custody Operations – Policy and Procedures Manual

CHAPTER 3 OPERATIONS	302. Inmate Movement	
Page: 2 of 2	Revision Date: 1/2017	Review Date: 1/2018

Whenever an inmate is moved from one location to another, the inmate will be fully dressed and wearing one set of issued clothing. Shirts will be tucked in; pants will be worn around the waist and will not be rolled up above the ankles. Inmates shall move in an orderly fashion following the directions of the custody deputy with their hands down at their side. When stopped they will remain facing in the direction of travel-unless otherwise directed. Inmates shall remain silent and in that position until directed to resume walking. In all cases, inmates shall follow the specific instructions of the escorting deputy.

RESTRICTIVE HOUSING:

All Restrictive Housing inmates will be handcuffed to the rear prior to being removed from their cell or other secure area such as a shower. If approved by a supervisor, under unusual circumstances, Restrictive Housing inmates may be handcuffed in the front **and** moved with two (2) deputies.

SPECIAL INSTRUCTIONS:

Some inmates in the Restrictive Housing category may have specific movement requirements noted in JMS. These instructions shall be per inmate, considered direct orders, and must be adhered to under all circumstances. In all cases, these requirements supersede any other guidelines and procedures for inmate movement and must be applied to these designated inmates. These inmates shall not be moved in a group, or with any other inmate under any circumstances.

This policy may be modified only by the Incident Commander during an emergency situation.

CHAPTER 3 OPERATIONS		ng, Observation, and ion Cells
Page 1 of 4	Revision Date:	Review Date:
	1/2017	1/2018
Issued By:	Issued Date:	Effective Date:
1- thy C/4973		
Chief Custody Deputy		
Related Orders: Title 15, CCR § 1056; NCCHC-J-	G-06	

Custody Operations – Policy and Procedures Manual

I. PURPOSE:

The purpose of this policy is to ensure inmates booked into the jail, who are a threat to themselves or others due to their state of impairment, are appropriately housed and monitored. This policy will also be followed for those inmates placed in a sobering cell for medical or mental health observation.

II. POLICY:

Arrestees who appear to be intoxicated and/or unresponsive shall be assessed and screened by medical staff prior to being accepted for booking.

Cells H-9, H-1 and H-2 in the Inmate Reception Center (IRC) will be utilized as sobering/observation cells.

III. DEFINITIONS:

Intoxicated Inmates – Individuals whose mental and physical abilities are impaired because they are under the influence of drugs or alcohol.

Observation Cell – Used for the temporary placement of inmates, who must be monitored closely for either medical or mental health concerns.

Sobering Cell – Utilized for the management and observation of inmates, who are under the influence of any intoxicant to the extent that it temporarily impairs their mental or physical ability to function normally.

Transition Cell – When applicable, H-1 and H-2 have been outfitted to be used as transition cells from safety cells. Transition cells are to be used in-lieu of a safety cell when indicated by our health services provider (medical or mental health).

IV. PROCEDURES:

Sobering Cells:

Custody Operations – Policy and Procedures Manual

CHAPTER 3 OPERATIONS	303. Use of Sobering/Observation Cell	
Page: 2 of 4	Revision Date: 1/2017	Review Date: 1/2018

To be placed in a sobering cell, the inmate must be conscious, respond to simple commands, have no difficulty breathing, and not appear to be acutely ill, or have apparent injuries. In order to be allowed to "sober up" in the sobering cell, inmates must be able to respond verbally to stimulation and walk to the cell with minimal assistance. When in doubt about an inmate's suitability for placement in the sobering cell, obtain a medical assessment as soon as possible.

When an inmate is booked into custody on one or more of the following charges: <u>Vehicle Code</u> § 23152(a) and 23152(b), <u>Penal Code</u> § 647(f) or <u>Health & Safety Code</u> § 11550, or is obviously intoxicated, the receiving deputy will evaluate and determine if the inmate should be placed in the sobering cell based on the following criteria:

- 1. ODOR OF ALCOHOL: Deteriorated, strong, weak, moderate, or absent.
- 2. SPEECH: Deteriorated, slurred, slowed, or normal.
- 3. ATTITUDE: Deteriorated, hallucinating, confused, belligerent, cooperative, boisterous, or difficult to waken.
- 4. WALKING: Deteriorated, falling, staggering, unsteady, slow, swaying, or deliberate.
- 5. TREMOR: Deteriorated, severe, moderate, or mild.
- 6. ORIENTATION: Deteriorated, unaware of [location of jail/city], easily distracted [but not confused], able to provide booking information.

Inmates will be placed in the sobering cell as soon as a deputy determines them unable to care for themselves based on the criteria listed above.

Observation Cells:

To be placed in an observation cell, the inmate must be conscious, respond to simple commands, have no difficulty breathing, and not appear to be acutely ill.

Inmates must be placed in an observation cell when they return from the hospital or Santa Barbara County Psychiatric Health Facility (PHF) and cannot be immediately examined by medical staff and/or when requested by medical and mental health staff.

When an inmate is placed into a cell under observation, the following shall occur:

1. An Observation Log will be initiated upon immediate placement into the cell, noting the condition of the inmate;

Custody Operations – Policy and Procedures Manual

CHAPTER 3 OPERATIONS	303. Use of Sobering/Observation Cell	
Page: 3 of 4	Revision Date: 1/2017	Review Date: 1/2018

- 2. Medical staff will be notified and are required to document within the first hour of placement. In no case shall an inmate remain in a sobering cell or observation cell more than six (6) hours without recorded observation by a medical staff person;
- 3. Intermittent and random, direct visual supervision is the responsibility of the receiving deputy and shall be conducted and logged in writing no less than twice (2x) every thirty (30) minutes;
- If an inmate appears to be sleeping during these checks, the deputy should note the position the inmate is in, and that they observe they are breathing by the rise and fall of their chest. If they are in the same position for two (2) or more hours, the deputy shall conduct a physical check to ensure the inmate can be roused, and to determine level of consciousness
- 4. Deputies will review the condition of inmates placed in sobering cells, noting condition and ability to arouse to determine whether or not they have improved enough to be suitable for release, or movement to other appropriate housing. This check will be indicated on the log;
- 5. Inmates placed in sobering cells shall be removed from the cell when it has been determined that they are able to continue with processing and with approval from medical staff, when appropriate.
 - a. Inmates placed in observation cells shall be removed when it has been determined by medical or mental health staff the reason for observation no longer exists.

Inmates may be placed in H-1 or H-2 for transition from a safety cell to their respective housing as part of the Safety Cell De-Escalation Plan in <u>304</u>. Use of Safety Cells. The use of these cells is to provide de-escalation services to inmates within zero (0) to twelve (12) hours (and thereafter if applicable) in-lieu of placement in a safety cell with the goal of stabilization and return to regular housing.

As with observation cells and after placing the inmate in the cell, the following shall occur:

1. In no case shall an inmate remain in an transition cell more than six (6) hours without recorded observation by medical staff with the initial observation occurring within the first hour of placement;

Inmates placed in transition cells shall be removed when it has been determined by medical or mental health staff the reason for observation no longer exists.

Custody Operations – Policy and Procedures Manual

CHAPTER 3 OPERATIONS	303. Use of Sobering/Observation Cell	
Page: 4 of 4	Revision Date: 1/2017	Review Date: 1/2018

It is important to have the observation cell cleaned on a regular basis during the retention of an inmate housed in these cells. The inmate should also be permitted to shower at least every other day and receive weekly linen exchanges while housed in this cell.

DOCUMENTATION:

The observation log, <u>303</u>. Declaration in Support of Safety Cell Use.doc is the official record of the physical checks made on the inmate during retention in a sobering and/or observation cell. This will be posted at the cell and shall contain the following information about the inmate. It is imperative that any deviations to the observation log be explained and recorded on the log.

- 1. Name;
- 2. Date of birth;
- 3. Booking number (if available);
- 4. Date and time of placement in sobering/observation cell;
- 5. Name and body number of the medical staff assessing the inmate at the time of placement into cell;
- 6. Description of any evidence of physical injury prior to placement into the cell;
- 7. <u>Document</u> on the observation log that food/fluid is offered and/or given and if the inmate refused such offerings;
- 8. Space for name and body number of medical staff re-assessing inmate's condition if retained for six (6) hours or longer; and
- 9. Description of the inmate's clothing or other obvious identifier when there are multiple occupants in the sobering cell.

Once the inmate has been removed from a sobering or observation cell, the log(s) will be collected and turned in to the Shift Commander. A supervisor will review the log(s) and submit them to the Operations Lieutenants. These logs will be maintained in file folders organized by month and will be retained for a minimum of three (3) years.

CHAPTER 3 OPERATIONS	304. Use of Safety Cells	
Page 1 of 5	Revision Date: 1/2017	Review Date: 1/2018
Issued By:	Issued Date:	Effective Date:
1- thy C/ 4973		
Chief Custody Deputy		
Related Orders: Title 15, CCR § 1055; NCCHC-J-	G-05	

Custody Operations – Policy and Procedures Manual

I. PURPOSE:

The purpose of this policy is to provide guidelines for the appropriate use of the safety cells.

II. POLICY:

Custody Operations shall follow the guidelines set forth by Title 15, California Code of Regulations, whenever an inmate:

- 1. Exhibits behavior or reveals intent to cause self-inflicted physical harm;
- 2. Are believed to be suicidal, based on statements or behavior; or
- 3. Pose an immediate danger to themselves, other inmates, or jail staff.

NOTE: Under no circumstances are the safety cells to be used as punishment or as a disciplinary action against an inmate.

III. DEFINITIONS:

Safety Cell 1 (SC1) and Safety Cell 2 (SC2) – Cells located in the Main Jail.

Safety Cell 3 (SC3) and Safety Cell 4 (SC4) – Cells located in the Inmate Reception Center.

Safety Cell De-Escalation Plan - To provide de-escalation services to inmates prior to placement into a safety cell or within zero to twelve (0-12) hours (and thereafter if applicable) of placement in a safety cell with the goal of stabilization and return to regular housing.

IV. **PROCEDURES**:

Housing units SC1, SC2, SC3, and SC4, are designated safety cells that shall be used to temporarily house inmates who pose a threat to themselves or others.

1. No inmate shall be placed in a safety cell without prior approval of the Shift Commander or designee.

Custody Operations – Policy and Procedures Manual

CHAPTER 3 OPERATIONS	304. Use of Safety Cells	
Page: 2 of 5	Revision Date: 1/2017	Review Date: 1/2018

- 2. The deputy placing the inmate into the safety cell shall notify medical staff <u>upon</u> <u>placement</u> and notify mental health as soon as possible.
- 3. A <u>303</u>. Declaration in Support of Safety Cell Use form will be completed by the Shift Commander or designee and an Observation Log will be initiated upon immediate placement of the inmate into the cell.
- 4. The module deputy is responsible for direct visual observation of the inmate, a minimum of twice every thirty (30) minutes. All observations will be documented on an Observation Log, located outside of the cell. These checks should be done in approximate fifteen (15) minute random increments.
- 5. The Shift Commander shall review the continued retention of each inmate assigned to a safety cell at least once every four (4) hours and document it on the log. The Shift Commander will verify appropriate remarks regarding the retention, current activity of the inmate, medical and mental health checks, and current status of the meals and fluids which have been provided, and if not ensure that corrective action is immediately taken.
- 6. A medical opinion on placement and retention should be obtained within <u>one</u> (1) hour after placement into a safety cell. A medical assessment should be completed within six (6) hours after placement. Continued medical assessments should occur every six (6) hours thereafter. The inmates shall be medically cleared for continued retention every twenty-four (24) hours thereafter. All medical observations and assessments shall be documented on the Observations Logs.
- 7. A mental health assessment shall be completed within twelve (12) hours of placement and upon request. All mental health observations and assessments shall be documented on the logs.
- 8. Inmates who are believed to be suicidal, based upon statements or behavior or pose an immediate danger to themselves, shall have all of their clothing removed and be provided with a suitably designed safety smock to provide for their personal privacy. All other inmates placed into a safety cell shall be permitted to retain sufficient clothing to provide for their personal privacy unless specific identifiable risks to the inmate's safety or to the security of the facility are documented on the Observation Log.

NOTE: No belts, shoes, strings, drawstrings, jewelry items, matches, cigarettes or burning materials shall be allowed to be retained.

Custody Operations – Policy and Procedures Manual

CHAPTER 3 OPERATIONS	304. Use of Safety Cells	
Page: 3 of 5	Revision Date: 1/2017	Review Date: 1/2018

- 9. Staff assigned to the MCR and RCO will assist in the visual monitoring of inmate(s) in safety cells by video cameras installed in each cell. Any unusual activity or suspicious circumstances are to be reported as soon as possible to the Module deputy.
- 10. The safety cells are strict isolation cells designed to temporarily house only one (1) inmate at a time.
- 11. Nutrition and fluids: Inmates in safety cells must be provided all the necessary food and fluids. Inmates in safety cells are likely to have unusually high fluid replacement needs because of elevated physical exertion.
 - a. Inmates in safety cells shall be offered food and/or fed during scheduled feeding times for the jail population, three (3) times a day. One of the three daily meals shall consist of a hot safety cell meal. Offers and refusals shall be documented on the Observation Log; and
 - b. Fluids are to be given upon request and should be offered every two (2) hours while the inmate is awake, or as needed. Offerings and amounts, along with refusals, shall be documented on the Observation Log.
- 12. Sanitation: The fact that an inmate is placed in a safety cell does not change any of the personal hygiene needs.
 - a. Inmates in safety cells should be provided an opportunity to wash their hands or shower, when circumstances warrant.
 - b. Safety cells shall be cleaned after each use. If the inmate is in the safety cell for an extended period of time (longer than twenty-four (24) hours), attempts should be made to have the cell cleaned.

NOTE: Safety smocks must be laundered after each use before issuing to another inmate. Four (4) safety smocks will be kept in a medical treatment room when not in use.

Safety Cell De-Escalation Plan

This plan was developed to provide de-escalation services to inmates within zero to twelve (0-12) hours (and thereafter if applicable) of placement in a safety cell with the goal of stabilization and return to regular housing.

- 1. <u>0 to 12 Hours in a Safety Cell</u>:
 - a. Whenever possible, mental health personnel will provide <u>immediate</u> intervention **prior** to placement into a safety cell for those inmates who display signs of psychosis or verbalize an intention to harm themselves or others.

Custody Operations – Policy and Procedures Manual

CHAPTER 3 OPERATIONS	304. Use of Safety Cells	
Page: 4 of 5	Revision Date: 1/2017	Review Date: 1/2018

- b. If not evaluated prior to placement in a safety cell, mental health personnel will assess inmates within the first hour of placement.
- c. During scheduled duty hours of 0700 to 2300 hours daily, mental health personnel will evaluate an inmate for continued retention every six (6) hours in a twenty-four (24) hour period.
- d. An evaluation for retention will be completed at the end of each day by 2300 hours.
- e. During scheduled duty hours of 0900 to 1700 Monday through Friday, the psychiatrist will examine inmates in safety cells. On-call psychiatry services are available 24/7.
- f. Mental health personnel will document current mental health status, risk assessment, and therapeutic interventions at every interaction with inmates.
- g. At or before twelve (12) hours in a safety cell, mental health personnel will complete the "Safety Cell Step Down" form.
- 2. <u>12 or more hours in a safety cell</u>:
 - a. The "Safety Cell Step Down" form is completed. H-1 and H-2 are available as transition cells in-lieu of safety cell placement.
 - b. South County Crisis Services (SCCS) will be called for an evaluation.
 - c. Mental Health personnel will also work in conjunction with SCCS for appropriate treatment for inmates.
 - d. Mental Health personnel will continue with the steps listed in Number 1 until the inmate is cleared from the safety cell.
 - e. Mental Health personnel will follow up regularly with SCCS to inquire about pending evaluation and placement.

All SCCS assessments will take place in a professional visitation booth, as long as it can be done so without having to do a forced cell extraction. In those cases when the inmate cannot safely be moved to a PV booth, SCCS should consult with the on-duty Shift Commander as to how to best facilitate the evaluation. The goal is to eliminate the assessment taking place at the safety cell door front/cell.

DOCUMENTATION:

The Observation Log is the official record of the physical checks made on the inmate during retention in the safety cell. This will be posted at the cell and shall contain the following information about the inmate. Absent exigent circumstances, it is imperative that any deviations to the Observation Log must be explained and recorded on the log.

1. Name;

Custody Operations – Policy and Procedures Manual

CHAPTER 3 OPERATIONS	304. Use of Safety Cells	
Page: 5 of 5	Revision Date: 1/2017	Review Date: 1/2018

- 2. Date of birth;
- 3. Booking number (if available);
- 4. Date and time of placement in safety cell;
- 5. Name and body number of the medical staff assessing the inmate at the time of placement into cell;
- 6. Description of any evidence of physical injury prior to placement into the cell;
- 7. <u>Document</u> on the observation log that food/fluid is offered and/or given and if the inmate

refused such offerings;

8. Space for name and body number of medical staff re-assessing inmate's condition if retained for six (6) hours or longer

Once the inmate has been removed from a safety cell, the log(s) will be collected and turned in to the Shift Commander. A supervisor will review the log(s) and submit them to the Operations Lieutenants. These logs will be maintained in file folders organized by month and will be retained for a minimum of three (3) years.

CHAPTER 3 OPERATIONS	305. Bed Assignment	
Page 1 of 6	Revision Date: 1/2017	Review Date: 1/2018
Issued By:	Issued Date: 6/29/2016	Effective Date: 7/18/2016
Chief Custody Deputy Related Orders: Classification Plan		

Custody Operations – Policy and Procedures Manual

I. PURPOSE:

The Santa Barbara County Sheriff's Office recognizes the need to reserve accessible bunk space for individuals identified as having an immediate medical necessity or persons recognized with limited mobility as defined by the Americans with Disabilities Act (ADA.)

II. POLICY:

It is the policy of Custody Operations to; reasonably accommodate the needs of persons with medical limitations and/or limited mobility.

In order to accomplish this, Custody Operations shall reserve the right to assign lower bunks within each housing unit of the Main Jail and the Medium Security Facility (MSF) for medical/physical necessities as recommended by the facility Health Services provider.

Due to the proximity of medical services, all bunks in the South Dormitory (S-Dorm) shall be assigned by the Classification Unit through recommendations provided by the facility health care provider. The bunk assignments shall be documented in JMS.

A Medical Slip shall be maintained in the module office for the duration of the inmate's incarceration, documenting the necessity of a "Lower Bunk" assignment.

III. DEFINITIONS:

Housing Units: Any defined space for the purpose of providing living quarters for the inmate population while incarcerated in the Santa Barbara County Sheriff's Office custodial facilities.

Main Jail Facility: Contains all housing assignments within the main facility complex: IRC, Main Jail (Front Central, Back Central, East, West, South, and Male Basement), and Northwest housing units.

<u>Inmate Reception Center (IRC):</u> 100, 200, 300 and 400; modular-style, multiple occupancy housing units.

Custody Operations – Policy and Procedures Manual

CHAPTER 3 OPERATIONS	305. Bed A	ssignment
Page: 2 of 6	Revision Date: 1/2017	Review Date: 1/2018

<u>Main Jail:</u> Area consisting of six (6) developed housing units: Front Central, Back Central, East, West, South and Male Basement.

- 1. <u>Front Central</u> consists of two (2) single occupancy cells and one dormitorystyle housing unit.
- 2. <u>Back Central</u> consists of two (2) linear-style, multiple occupancy housing units that provide twenty-four (24) bunks.
- 3. <u>East</u> consists of two (2) Dormitory units, four (4) linear units, and twenty-five (25) Restrictive Housing cells.
- 4. <u>West</u> consists of twelve (12) Restrictive Housing cells and seven (7) linearstyle locations.
- 5. <u>South</u> consists of two (2) Dormitory units; two (2) multiple occupancy cells; and seventeen (17) Restrictive Housing cells.
- 6. <u>Male Basement</u> consists of three (3) dormitory-style housing units.

<u>Northwest:</u> A, B, C and D-Mod; modular-style, multiple occupancy housing units; twenty (20) double occupancy; four (4) single occupancy; and one (1) multiple occupancy cell locations.

IV. PROCEDURES:

BUNK ASSIGNMENTS:

The assignment of a lower bunk shall be at the recommendation of the facility Health Services provider. The housing assignment shall be at the discretion of the Classification Unit following established policies and procedure.

The Classification Unit shall assign designated lower bunk locations upon receiving Health Services recommendation, provided such placement does not interfere with the safety and security of the facility or pose unnecessary risk to staff or inmate population.

The assignment shall be documented in the Jail Management System (JMS) defined by housing and bunk location for applicable locations.

Due to the linear design of a large portion of the facility, classification limitations may pose challenges beyond the ability and scope of standard classification practices. It is not the intent of this policy to define the classification of any persons being assigned a lower bunk.

There shall not be disciplinary action taken upon inmates choosing not to utilize the provided bunk space within the linear housing units throughout the facility.

Custody Operations – Policy and Procedures Manual

CHAPTER 3 OPERATIONS	305. Bed Assignment	
Page: 3 of 6	Revision Date: 1/2017	Review Date: 1/2018

It shall be noted that inmates occupying lower bunks are subject to being relocated to meet the needs of inmates who qualify for a lower bunk.

HOUSING UNITS BY LOCATION:

IRC:

In the IRC, all lower bunks located in first floor cells, eight (8) per unit, are subject to being assigned at any time.

Front Central: Total of four (4) available lower bunks.

- <u>C-7:</u> Single occupancy location
- <u>C-8:</u> Single occupancy location
- <u>C-17:</u> Two (2) lower bunks

Back Central: (LINEAR UNITS)

All lower bunks located in the linear sections of the facility shall be subject to being utilized as assigned bunk space.

East: Housing unit consisting of Linear, Dormitory and Restrictive Housing units.

LINEAR UNITS:

All lower bunks located in the linear sections of the facility shall be subject to being utilized as assigned bunk space.

DORMITORY UNITS: Total of twelve (12) assignable locations.

East-23: All lower bunks are subject to being assigned East-24: All lower bunks are subject to being assigned

RESTRICTIVE HOUSING UNITS:

"Old" East Restrictive Housing has a total of six (6) available lower bunk locations.

"New" East Restrictive Housing contains a total of fourteen (14) lower bunk locations as follows: EI-25 through *EI-38. *Special reference: EI-38 is defined as "Handicap Accessible."

Custody Operations – Policy and Procedures Manual

CHAPTER 3 OPERATIONS	305. Bed Assignment	
Page: 4 of 6	Revision Date: 1/2017	Review Date: 1/2018

West: Housing consists of Linear and Restrictive Housing units.

LINEAR UNITS:

All lower bunks located in the linear sections of the facility shall be subject to being utilized as assigned bunk space.

RESTRICTIVE HOUSING UNITS:

West Restrictive Housing has a total of six (6) available lower bunk locations.

South: Housing consists of Dormitory, Restrictive Housing and Multiple Occupancy housing units.

DORMITORY UNITS:

<u>S-Dorm:</u> All bunk locations within this housing unit shall be assigned. A total of eighteen (18) of which are lower bunk locations.

<u>S-Tank:</u> All lower bunk locations are subject to being assigned.

RESTRICTIVE HOUSING UNITS:

Total of nine (9) single occupancy units.

MULTIPLE OCCUPANCY UNITS:

<u>SI-20:</u> is a Multiple Occupancy housing unit that provides two (2) lower bunks. <u>SI-17:</u> is a Multiple Occupancy housing unit that provides two (2) lower bunks.

<u>Male Basement Dorms</u>: Consists of three (3) separate Dormitory housing units.

<u>Male Basement Dorm-1 (MBD-1):</u> All lower bunk locations are subject to being assigned.

<u>Male Basement Dorm-2 (MBD-2):</u> All lower bunk locations are subject to being assigned.

Male Basement Dorm-3 (MBD-3):

All lower bunk locations are subject to being assigned.

Custody Operations – Policy and Procedures Manual

CHAPTER 3 OPERATIONS	305. Bed A	ssignment
Page: 5 of 6	Revision Date: 1/2017	Review Date: 1/2018

Northwest: Housing consists of modular and restrictive housing units.

MODULAR UNITS: (A, B, C and D-Mods)

All lower bunks located in first floor cells are subject to being assigned

RESTRICTIVE HOUSING UNITS (double and single occupancy):

Double Occupancy Restrictive Housing Cells:

NWI-1 through NWI-20 are double occupancy housing cells with lower bunks.

NWI-25 has two (2) lower bunks available.

Single Occupancy Restrictive Housing Cells:

The following cells are lower bunk locations: NWI-21, NWI-22, NWI-23 and NWI-24.

MONITORING BUNK ASSIGNMENTS:

Monitoring bunk assignments shall be the responsibility of the deputy(ies) assigned to each housing module. The responsible deputy shall intervene whenever bunk reassignment is required to meet the needs of any person being assigned bunk space.

No Disciplinary action shall be exercised in cases where refusal to utilize an assigned bunk exists, with the exception of an inmate's refusal to relinquish any bunk designated as assignable space.

Monitoring Modular Locations:

Monitoring locations in the modular housing units shall be conducted by verbal communication during counts and/or in-cell feeding. If a conflict exists, it shall be the responsibility of the assigned deputy to intervene.

Monitoring Linear Locations:

Monitoring locations in the linear housing units shall be conducted by verbal communication during counts and/or in-cell feeding. If an inmate refuses to utilize an assigned bunk, it shall be documented in JMS under the notes section.

Custody Operations – Policy and Procedures Manual

CHAPTER 3 OPERATIONS	305. Bed Assignment	
Page: 6 of 6	Revision Date: 1/2017	Review Date: 1/2018

Monitoring Multiple Occupancy Locations:

Multiple Occupancy units (SI-17, SI-20, C-17 and NWI-25). It shall be the module deputy's responsibility to intercede when a person requiring a lower bunk is introduced into a Multiple Occupancy location.

Monitoring Dormitory Locations: (S-Tank, E-23, E-24, MBD-1, 2 and 3)

Dormitory-assigned locations should have limited effect on the inmate population in most housing units. The use of temporary bunks should be implemented if a deficient number of available lower bunks exist.

It shall be the module deputy's responsibility to verify an inmate's refusal to utilize a lower assigned bunk. The use of temporary bunks should not be permitted, providing a suitable lower bunk is readily available unless a medical recommendation for use of a temporary bunk exists.

S-DORM:

S-Dorm is the only location all- bunks are to be assigned. Odd numbered bunks are "upper" positions. Even numbered bunks are "lower" positions.

It shall be the responsibility of the module deputy to verify bunk assignments. This process should be conducted during count, by use of the Inmate Roster, to verify bunk assignments. Any discrepancies shall be documented and or corrected in JMS at the conclusion of the count.

CHAPTER 3 OPERATIONS	320. Cell Extractions	
Page 1 of 3	Revision Date: 10/2017	Review Date: 1/2019
Issued By:	Issued Date:	Effective Date:
1- thy C/4973		
Chief Custody Deputy		
Related Orders: Lexipol § 300		

Custody Operations – Policy and Procedures Manual

I. PURPOSE:

The purpose of this policy is to ensure the safety and security of inmates and deputies during cell extractions. An inmate, or inmates, who will not cooperate and respond to deputy orders, or who may be armed or potentially dangerous, and who is reasonably believed to pose a threat of serious bodily injury or death to self, staff or others may be extracted from a cell. Deputies who find themselves faced with such a situation must consider the subject's physical and mental condition and take necessary and appropriate action.

II. POLICY:

Whenever possible, all efforts will be made to peacefully resolve an incident through calm interaction and to seek voluntary compliance from the inmate(s).

Any use of force must be compliant with the department's use of force policy.

III. DEFINITIONS:

Cell Extraction – Removal from a cell or housing area by means of physical force.

IV. PROCEDURES:

DEPUTY RESPONSIBILITIES:

In the event an inmate or inmates refuse to cooperatively exit a cell or cell areas, the deputy will immediately notify the on-duty Supervisor.

SUPERVISOR RESPONSIBILITIES:

The on-duty supervisor will make the final decision to extract an inmate from a cell. Prior to extracting any inmate from a cell, every effort shall be made to seek voluntary compliance from the inmate. The on-duty supervisor shall make the final attempt to seek compliance before the inmate is forcibly removed.

Custody Operations – Policy and Procedures Manual

CHAPTER 3 OPERATIONS	320. Cell Extractions	
Page: 2 of 3	Revision Date: 1/2017	Review Date: 1/2019

Once the on-duty supervisor has determined a cell extraction will take place, he or she will develop an extraction plan. When possible, a Special Operations Response Team (SORT) member should be consulted. Unless some type of emergency exists, there should be no hurry to remove the inmate. Safety and security shall be considered first.

The plan will adhere to all Sheriff's Office policies and procedures. The plan will include, but is not limited to the assignment of staff and destination of extracted inmate. If placed in a safety cell, the <u>304</u>. Use of Safety Cells policy will be adhered to.

The on-duty supervisor shall evaluate every situation and utilize a sufficient number of deputies to safely and securely extract the inmate. All other deputies shall remain at their posts unless called by a supervisor. Use of force will be documented in accordance with the Use of Force policy. Compliant cell extractions shall be considered a Level I Use of Force as defined in Lexipol Policy §300.4.1(b). All cell extractions should be videotaped when possible.

FOR GENERAL POPULATION HOUSING:

Should the incident occur in a general population, multi-cell or dayroom housing unit, all inmates will be ordered to lock down in their respective cells. In the event more than one inmate refuses to lock down, the on-duty Supervisor will immediately notify the Operations Lieutenant.

All water, phones, TV's and radios will be immediately turned off. If compliance is not met within a reasonable time, the Operations Lieutenant will notify the Jail Operations Division Commander who may authorize a SORT call out.

Upon completion of a cell extraction, the team members will conduct a de-briefing, which will include the on-duty supervisor. A reference to the original report number will be noted in the Inmate's Classification File. Information to include, but is not limited to:

- 1. Who;
- 2. What;
- 3. When;
- 4. Where;
- 5. Why;
- 6. Deputies involved;

Custody Operations – Policy and Procedures Manual

CHAPTER 3 OPERATIONS	320. Cell E	xtractions
Page: 3 of 3	Revision Date: 1/2017	Review Date: 1/2019

7. Any injuries, complaints of pain, or allegations of inappropriate behavior; and

8. Any reports/documentation to follow (if needed).

Should an inmate decide to cooperate after the on-duty Supervisor has determined a cell extraction is necessary, an offense report will still be generated to document the outcome.

CHAPTER 3 OPERATIONS	321. Door Security	
Page 1 of 2	Revision Date: 1/2017	Review Date: 1/2018
Issued By:	Issued Date:	Effective Date:
1- thy C/ 4973		
Chief Custody Deputy		
Related Orders: N/A		

Custody Operations – Policy and Procedures Manual

I. PURPOSE:

The purpose of this policy is to provide guidelines for the proper door protection to maintain safety and security within all jail facilities.

II. POLICY:

Custody Operations shall maintain firm security throughout the jail. To accomplish and maintain this, the following procedures have been established to guarantee positive identification of those seeking entry, and to ensure that access to any jail facility is limited to only those who are authorized. All persons requesting entrance to the secured area of the jail will have appropriate identification visible and authorization available when requested.

III. DEFINITIONS:

Appropriate Identification – Proof of identity, which includes, but is not limited to: Sheriff's identification badge, Sheriff's badge, visitor badge, Jail Access Security badge.

Visitors will be required to check in with Custody Records or the Programs Unit to receive a visitor's badge. This access shall be governed by <u>322. Facility Access</u>.

IV. PROCEDURES:

Whenever a Control Room operator requests identification, the person requesting entry will respond with the authorized code or identity. When viewed on camera, the operator will seek visible identification. Anyone entering any secured area will wear proper identification badges in full view. Should a question arise as to the validity of the individual requesting entrance; a deputy will respond to the area and confirm the individual's identification.

Civilian staff, regardless of authorization to conduct business within housing units, must have a Custody Deputy present when entering and exiting all housing units.

Santa Barbara County Sheriff's Office Custody Operations – Policy and Procedures Manual

CHAPTER 3 OPERATIONS	321. Door Security	
Page: 2 of 2	Revision Date: 1/2017	Review Date: 1/2018

7

Custody Operations – Policy and Procedures Manual

CHAPTER 3 OPERATIONS	322. Facil	ity Access
Page 1 of 8	Revision Date:	Review Date:
	1/2017	1/2018
Issued By:	Issued Date:	Effective Date:
1- thy C/ 4973		
Chief Custody Deputy		
Related Orders: PC §§ 4570.5, 4573, 4573.5, 4573.6, 4573.8, 4573.9, 4574 and 4575; Title 15, CCR § 825.5 and 1062; P&P 209, 330		and 4575; Title 15,

I. PURPOSE:

Custody Operations shall maintain firm security throughout the jail. To accomplish and maintain this, the following procedure has been established to guarantee positive identification of those seeking entry and ensure that access to any facility is limited to only those that are authorized.

II. POLICY:

All visitors wishing entrance to the security area of the jail will have appropriate identification visible and authorization available when requested. <u>ALL VISITORS</u> <u>ACCESSING THE SECURITY PORTIONS OF THE JAIL MAY BE SUBJECT TO A</u> <u>SEARCH.</u>

III. **DEFINITIONS**:

Contact Visit – A contact visit is defined as a "face-to-face" visit between an attorney or court-ordered medical professional and the inmate.

Visitor – Refers to any persons working in the employ of the Sheriff's Office not assigned to Custody Operations, any member of other law enforcement agencies, and all members of the general public seeking to enter any jail facility.

There are three types of allowed visitation access to areas of the jail facilities. Each type has its own requirements and limitations. Anyone entering a jail facility is subject to a search of their persons and property. Any person found violating any law may be arrested and prosecuted.

Personal Visitors – Friends and family of inmates.

Professional Visitors – Attorneys, physicians, social service providers, law enforcement, or persons who must regularly visit inmates in the process of adjudicating their legal cases.

Custody Operations – Policy and Procedures Manual

CHAPTER 3 OPERATIONS	322. Facil	ity Access
Page: 2 of 8	Revision Date: 1/2017	Review Date: 1/2018

Service Visitors – Contractor or vendor for construction/maintenance. Volunteer or paid contract provider of programs/services for inmates.

IV. **PROCEDURES**:

All visitors are required to check-in at the Custody Records counter. Whenever a Control Room operator requests identification, the person desiring entry or exit will respond with their authorized code or identity. When viewed on camera, the operator will seek visible identification. Visitors entering any security area will wear proper identification badges in full view noting that they are only visiting. Should a question arise as to the validity of the individual wishing entrance a deputy will respond to verify the visitor's identity and approval for access.

Jail staff routinely assigned to the jail may utilize an alternate means of identification rather than have an identification badge worn. Employees of Santa Barbara County General Services (assigned to perform jail maintenance) and employees of Courts Pre-Trial Services are issued an official polo type shirt bearing their department issued identification. These shirts will constitute acceptable identification for these personnel for routine entry and egress from security areas of the jail. However, these personnel will have their department issued identification badges in their possession and visible, if possible, at all times while in the security areas of the jail and produce it upon request by any deputy.

<u>Unless pre-approved by the Jail Operations Division Commander or designee, ALL ELECTRONIC DEVICES ARE PROHIBITED.</u> This includes, but not limited to: cameras, radios, music players, laptops, two-way radios, pagers and cell phones. All visitors are responsible for the security of all personal items. Personal items should be left in a vehicle.

The on-duty supervisor shall have authority to refuse facility access or visitation to any person for just cause, or for legitimate governmental interests.

Any person, including any attorney, peace officer, or probation officer, approved to conduct interviews with inmates shall be subject to revocation of this access privilege, if found to be in violation of this policy, or for other penological interest.

Dependent upon the circumstances, any violation of the following rules may result in the revocation of the visitor's access and/or future restricted access to the jail facilities. These rules may only be waived by written approval of a Lieutenant or designee.

Custody Operations – Policy and Procedures Manual

CHAPTER 3 OPERATIONS	322. Facil	ity Access
Page: 3 of 8	Revision Date: 1/2017	Review Date: 1/2018

- 1. Visitation with inmates must be for legitimate purposes. Visitors who are a personal friend, acquaintance or relative of an inmate will be required to utilize the procedures outlined in the Personal Visitors section of this policy.
- 2. It is prohibited to visit or communicate with inmates other than those for whom the visit/interview has been granted.
- 3. Unless pre-approved by the Jail Operations Division Commander, wireless communication devices (pagers, cell phones, laptops), are not permitted inside the secure areas of jail facilities.
- 4. Physical contact with inmates is prohibited.
- 5. Visitors are restricted to those areas necessary to complete the visit.
- 6. Visitors shall follow the directions of jail staff at all times, and shall show respect to all jail staff members.
- 7. Visitors shall not provide inmates with anything other than written or printed legal material which has been previously inspected and approved by jail staff.
- 8. Visitors are responsible for the proper care and retention of visitor badges. Badges shall not be altered in any way, and if lost, shall be immediately reported to the Shift Commander.
- 9. Visitors shall not damage or remove any County property at a jail facility.
- 10. Visitors shall not initiate, aid, or encourage any violation of law or Jail Rules by inmates or others who enter the jail facilities.
- 11. Visitors shall not solicit or offer money or favors from jail staff or inmates.
- 12. Professional and volunteer visitors shall not utilize their access privileges for the purpose of contacting relatives and/or personal acquaintances.
- 13. Visitors shall not engage in any activity considered to be a threat to jail staff, inmates, safety, or facility security.

Custody Operations – Policy and Procedures Manual

CHAPTER 3 OPERATIONS	322. Facility Access	
Page: 4 of 8	Revision Date: 1/2017	Review Date: 1/2018

PROFESSIONAL VISITOR ACCESS:

Professional visitations shall be accorded privacy and will not be eavesdropped upon or recorded. When a professional visitor requests to visit an inmate in the Professional Visitation Booths (PV Booths), regardless of the time of day, every reasonable effort should be made to ensure that the visit occurs within an acceptable amount of time. Professional visitors must be cognizant that routine custody functions, such as counts, safety checks, feeding, processing court buses, or unforeseen circumstances and emergencies may create delays or cause cancellation of the visit. In the event of an extended delay, a Shift Commander or designee, will contact the visitor and explain the reason for the delay. Professional visitors must sign out at the Custody Records counter prior to exiting the facility.

Members of the public whose profession or vocation requires access to inmates for the purpose of providing legal, religious, medical, mental health or educational services pertaining to the inmates' incarceration may be permitted access to the designated professional visitation areas.

- 1. Upon request, attorneys are required to produce their valid state bar card.
- 2. Upon request, licensed private investigators and bondsmen must produce a copy of their valid and current license.
- 3. Upon request, defense experts who meet the criteria of <u>Penal Code</u> § 825.5 may be required to produce documents. A copy of the expert's license or license number shall suffice as proof of licensure.
- 4. Law clerks, unlicensed investigators, certified law students, and paralegals are required to produce a letter from the attorney, indicating their employment by that firm and their assignment to a particular case.
- 5. Interpreters shall produce a letter from the office of the attorney, court, law firm, or interpreter service, indicating their employment as an interpreter and assignment to a particular case.
- 6. Representatives from substance abuse programs shall obtain and produce a letter from the Sheriff's Treatment Program supervisor.
- 7. Only those items necessary to conduct business are allowed. No purses or bags are allowed within the security areas of the jail.

Custody Operations – Policy and Procedures Manual

CHAPTER 3 OPERATIONS	322. Facility Access	
Page: 5 of 8	Revision Date: 1/2017	Review Date: 1/2018

- 8. Professional visitors may bring in briefcases, with the understanding the briefcase will be presented to jail staff for inspection for contraband and should only contain necessary court documents, discovery materials, written or printed legal material.
- 9. Unless pre-approved, wireless communication devices (pagers, cell phones, laptops), are not permitted inside the secure areas of the jail facilities.

CONTACT VISITS:

Attorneys and Court Appointed Medical Professionals requesting a contact visit shall notify the Administrative Custody Deputy, at least one (1) week in advance, to request a specific date and time for the contact visit. The designated contact visit rooms will be utilized. If the Administrative Custody Deputy is not available, the Administrative Sergeant will be notified. Should a request be made for a contact visit without prior notice and scheduling, the Administrative Sergeant or Operations Lieutenant or designee, will determine if the visit can be accommodated, based upon availability of the contact visit room, staffing, and workload factors. Psychiatrists and psychologists appointed by the court who are ordered to conduct psychiatric or psychological testing on behalf of the court, shall present a copy of the court order and show proper identification. A letter from the inmate's attorney is not required. The above guidelines shall be applied should a doctor require a contact visit for testing purposes. All visitors utilizing a contact visit will check-out at the Custody Records counter prior to exiting the jail facility.

All persons requesting tours or requiring contact visits shall complete the Custody Facility Access Waiver Agreement form.

CONTACT VISIT RESTRICTIONS:

- 1. In the event an inmate is deemed a safety or security threat, the request for a contact visit may be denied and a PV Booth shall be used.
- 2. **NO** sharp objects or other items that may be considered contraband will be allowed into the contact room.
- 3. Safety Flex pens will be provided by jail staff if the professional visitor requests a pen. These pens are to be returned to the jail staff upon completion of the visit.
- 4. No purses or personal bags are allowed within the security areas of the jail. Allowable items are only those necessary to conduct business.

Custody Operations – Policy and Procedures Manual

CHAPTER 3 OPERATIONS	322. Facil	ity Access
Page: 6 of 8	Revision Date: 1/2017	Review Date: 1/2018

5. Professional visitors may bring in briefcases, with the understanding the briefcase will be presented to jail staff for inspection for contraband and should only contain necessary court documents, discovery materials, written or printed legal material.

INMATE RESTRAINTS

For the safety of the interviewer, all inmates will be placed in full restraints. At the request of the interviewer, and upon approval of the Shift Commander, one hand may remain free. During contact visits security eye bolts are to be used in conjunction with leg irons.

PERSONAL VISITOR ACCESS AND RULES:

Governed by <u>364. Inmate Visitation</u>

SERVICE VISITOR ACCESS:

Service providers can be Program Unit volunteers, employees, either of the Sheriff's Office, other County agencies, or contracted private providers, that require access to security areas of the jail facilities to fulfill their job function. All such service providers will be screened before they are granted access. This process may consist of a criminal history, NCIC, and Warrant checks.

- 1. County employees or long-term contract employees assigned to Custody Operations for the purpose of providing contract services for medical/mental health, Inmate Services, and General Services Facilities Management/Communications who are responsible for maintaining facilities or equipment in the jail facilities, are required to submit Security Clearance forms authorizing the Sheriff's Office to conduct a background check that shall include an investigation into their personal lives and criminal history.
 - a. Any member of the Sheriff's Office not assigned to Custody Operations, any member of any other local, state and County Law Enforcement/Emergency Services Agency may be approved for access into security areas with specific prior approval of the Jail Operations Division Commander or designee. They must wear their department issued identification badge, department issued work shirt or appropriate designation visitor badge affixed to the outer most layer of clothing, at chest level and in plain view, at all times while they are in the jail facilities.
 - b. No information regarding an individual's criminal history shall be revealed to anyone other than the individual conducting the request and the individual(s) responsible for approving access, per department policy.

Custody Operations – Policy and Procedures Manual

CHAPTER 3 OPERATIONS	322. Facil	ity Access
Page: 7 of 8	Revision Date: 1/2017	Review Date: 1/2018

- C.
- d. Program providers will be granted access only during the scheduled times for their programs. As part of the clearance process, they will be required to attend a security orientation meeting.
- e. Upon being hired, new program providers shall be given the security orientation by the program provider supervisor or designee.
- 2. Private employees of a contractor or vendor, hired to perform services within a specific time frame, are permitted access to the areas required by the scope of work. Unless approved by the Jail Operations Division Commander or designee, access may be limited to escort only.
 - a. All contractor and vendor visitors are required to submit security clearance forms authorizing the Sheriff's Office to conduct a criminal history check.
 - b. No information regarding an individual's criminal history shall be revealed to anyone other than the individual conducting the request and the individual(s) responsible for approving access.
 - c. Once approved for access, visitors will be issued an appropriate identification badge. It shall be worn affixed to their outer most layer of clothing, at chest level and in plain view, at all times while they are in the jail facilities. Contractor or vendor visitors will be provided with a copy of the security orientation for contract personnel before being allowed access to the jail facilities.
 - d. Contract or vendor visitors may register at the maintenance dock.

SERVICE VISITOR RESTRICTIONS:

A background check may be conducted at the discretion of the approving deputy when an application is submitted requesting access into the jail facilities for any reason.

The following circumstances may result in the application for access being denied:

1. Applicant has been convicted of a felony, is under investigation for a felony or has been refused a license as a private investigator.

Custody Operations – Policy and Procedures Manual

CHAPTER 3 OPERATIONS	322. Facility Access	
Page: 8 of 8	Revision Date: 1/2017	Review Date: 1/2018

- 2. Applicant has been charged with or convicted of any crime committed in or at a correctional facility.
- 3. Applicant is on probation or parole, or is currently a sentenced inmate at any correctional facility.
- 4. If applicant has in their application, fraudulently represented their credentials, employment, or criminal arrest record, either by false statements or omissions.
- 5. Applicant has no valid purpose for entering the jail facilities.
- 6. Applicant has documented any other information that would jeopardize the safety of jail staff, inmates, or jail facilities.

Custody Operations – Policy and Pro	cedures Manual
-------------------------------------	----------------

CHAPTER 3 ADMINISTRATIVE	323. Hospital Transport and Guard Procedures	
Page 1 of 8	Revision Date: 1/2017	Review Date: 1/2019
Issued By:	Issued Date:	Effective Date:
1- thy C/ 4973		
Chief Custody Deputy		
Related Orders: Lexipol § 300, 304 & 312; PC § 4011; P&P § 605		

I. PURPOSE:

The purpose of this policy is to establish guidelines for the safe transport and security of inmates to the hospital, and while at the hospital.

II. POLICY:

Inmates booked into custody are the responsibility of the Sheriff's Office. All avenues of safety and security will be considered when assessing an inmate going to the hospital for an emergency medical situation. All inmates will be restrained in a manner which provides maximum security and minimal impact on the specific medical condition, to ensure the safety of the general public, medical staff and transporting deputy. Transporting without restraints requires approval by the Shift Commander or designee. All inmates transported by ambulance will be safely secured/restrained prior to transportation to ensure the safety of themselves, the transporting deputy and ambulance personnel.

In addition, Custody Operations will screen all inmates that are sent to the hospital to determine criteria for security needs. This criteria shall be used to determine if a guard will be assigned to the inmate, or if the inmate's status may be monitored using a hospital log without a guard present. The hospital log shall be documented once per shift, at approximately twelve (12) hour intervals.

This policy will apply to all hospitals within the County.

III. DEFINITIONS:

Emergency medical situations – Those situations where immediate services are required for the alleviation of severe pain, immediate diagnosis, and/or treatment of unforeseeable medical conditions are required, if such conditions would lead to serious disability or death if not immediately diagnosed and treated.

Hospital Guard – A deputy assigned to provide security and monitor the inmate, when admitted to the hospital.

Custody Operations - Policy and Procedures Manual

CHAPTER 3	323. Hospital Tra	nsport and Guard
OPERATIONS	Proce	dures
Page: 2 of 8	Revision Date: 1/2017	Review Date: 1/2019

Hospital Guard Packet – A folder containing all pertinent and relevant information regarding the inmate.

Hospital Log – Used to document an unguarded inmate's status while at the hospital.

Radio codes – Used in radio communications for the sake of brevity.

IV. PROCEDURES:

SCREENING:

Consideration will be given to the potential for releasing the inmate from custody. The following alternative options will be considered:

- 1. Eligibility for citation release;
- 2. Alternative Sentencing;
- 3. Utilize Pre-Trial Services; and/or
- 4. Court orders.

In the event an inmate must be transported to a hospital, the following criteria will be used to determine the necessity of assigning a guard(s) with the inmate. It will be the responsibility of the Classification Unit deputy to review the classification file on the individual and make an appropriate recommendation to the Shift Commander or designee, who will make the final decision. For inmates housed at the Santa Barbara County Psychiatric Health Facility (PHF), staff at PHF may request a guard.

Risk factors will be taken into consideration when determining the necessity for sending a guard with the inmate. These include, but are not limited to the following:

- 1. Current charges:
 - a. High bail/flight risk; and
 - b. Two/Three strike inmate.
- 2. Sentence status;
- 3. Criminal history;
- 4. Mental Health issues; and

Custody Operations – Policy and Procedures Manual

CHAPTER 3 OPERATIONS	•	nsport and Guard dures
Page: 3 of 8	Revision Date: 1/2017	Review Date: 1/2019

5. Past custody problems and/or any information indicating an escape risk, violence, violation of court orders, restraining orders, i.e.: <u>Penal Code</u> § 273.6 and 166.4.

If the inmate poses neither a detectible threat of escape, nor any of the above, the Classification Unit deputy will forward a recommendation to the Shift Commander or designee, that the inmate may be monitored by the hospital log instead of placing a guard at the hospital after the inmate is admitted. Notification regarding the hospital log shall be provided to hospital staff, which will include contact information for jail staff as well as a notice that the inmate is not to be released to the streets and is to return to custody if they are to be released from the hospital.

Control Room deputies will be responsible for maintaining the hospital log. This log will be coordinated with a call to the nursing station asking the status of the inmate, per hospital log requirements at approximately 0700 hours and 1900 hours daily.

TRANSPORTING AN INMATE:

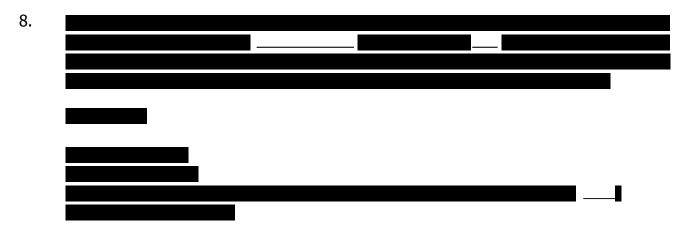
All inmate movement from one location to another will be regulated and controlled.

- 1. The transporting deputy assigned to guard an inmate will be weapons qualified in accordance with department policy.
- 2. Prior to departure, the deputy will ensure all pertinent booking/arrest information regarding the inmate is in the file marked "Hospital Guard Packet". The packet shall include the following:
 - a. Information describing the type of classification, i.e.: escape risk, violent, criminal history, in-custody behavior, gang affiliation, status on current charge(s), 2nd or 3rd strike information, prior escape attempts, etc.;
 - b. Copy of these P&P <u>323 Hospital Transport and Guard Procedures;</u>
 - c. Contact information for Hospital Security;
 - d. Contact information for local police agency with jurisdiction over the hospital.
- 3. The packet shall be updated with additional information as it becomes available. Additional information shall include:
 - a. Documentation of incidents that have occurred at the hospital that is of a security concern and the action taken.
 - b. Updates on the security status of the inmate.
 - c. If transporting the inmate to the hospital, the Shift Commander (or designee) or transporting deputy will call Hospital Security and notify them prior to transport.

Custody Operations – Policy and Procedures Manual

CHAPTER 3	323. Hospital Tra	nsport and Guard
OPERATIONS	Proce	dures
Page: 4 of 8	Revision Date: 1/2017	Review Date: 1/2019

- 4. The transporting deputy will contact the Dispatch Center by telephone, advising of the estimated departure time and request a call sign.
- 5. Identify the route to hospital and notify the Shift Supervisor of the chosen route.
- 6. The transporting deputy will inspect and search the designated vehicle prior to transport.
- 7. All inmates transported will be restrained in a manner which provides maximum security and minimal impact on the specific medical condition. Unless otherwise approved by the Shift Commander or designee, restraints will be employed at all times and during treatments.
 - a. Restraint devices may include handcuffs, leg irons, waist chains, or any combination thereof.
 - b. When medically required, inmates transported by ambulance may be restrained using the soft restraints in the ambulance.
 - i. Inmates deemed too dangerous to be restrained by soft restraints only and are transported by ambulance, shall be restrained as noted above.
 - ii. In such situations, a deputy shall accompany the inmate inside the ambulance to the point of treatment. A second deputy will be required to follow behind in a separate vehicle and render assistance, as needed.
 - 1) A pregnant inmate in labor, during delivery, or in recovery after delivery, shall not be restrained by the wrists, ankles, or both, unless deemed necessary for the safety and security of the inmate, staff, or the public.



9. Upon arrival, the deputy will advise via radio 10-97 (arrived at scene) at hospital. Upon returning from the hospital, the same radio procedure as above will be followed except the deputy will be en route to Station 38.

Custody Operations – Policy and Procedures Manual

CHAPTER 3	323. Hospital Tra	nsport and Guard
OPERATIONS	Proce	dures
Page: 5 of 8	Revision Date: 1/2017	Review Date: 1/2019

- 10. Emergencies or problems with an inmate or vehicle encountered during the transport will be reported via radio to the Dispatch Center. If unsure of the codes, use plain English. If assistance is needed on arrival at the hospital, ask the Dispatch Center to contact Hospital Security to meet the deputy. Advise the Dispatch Center of your estimated time of arrival and specific destination.
- 11. Once at the hospital, the transporting deputy will make contact with Hospital Security and advise them of status and location. If the inmate is admitted, Hospital Security will be notified and advised of room location. Hospital Security will be used to relieve the deputy during restroom breaks.
- 12. While at the hospital, the deputy will remain with the inmate at all times. Deputies will not allow distractions and will remain alert and maintain control. Deputies will allow the inmate as much privacy as necessary, when needed, while still maintaining proper and adequate security. The area within reach of the inmate shall be searched for anything that could be used as a weapon. The deputy should make sure to place him/herself between the inmate and the avenue of escape. Deputies are not to interfere with examinations; however, the security of the inmate is priority. Upon completion of the examination, the deputy should search the inmate, if possible.

GUARDING THE INMATE:

Deputies assigned as Hospital Guard are on-duty for the sole purpose of maintaining the lawful custody of the inmate.

- 1. Inmates can receive/send mail while in the hospital subject to approval of the Shift Commander or designee. If the mail is sent to the inmate at the Main Jail, it will be held at the Main Jail and transported to the inmate via the Hospital Guard. All mail that is sent to the inmate at the hospital is subject to inspection prior to giving it to the inmate.
- 2. Inmates will not be allowed to use the telephone. Any exceptions will be approved by a Jail Operations Lieutenant. If approved, conversations will be monitored for security concerns. Telephone usage shall be limited to a reasonable amount of time. The Hospital Guard will determine what is reasonable. Security issues regarding the use of the phone should be reported immediately to the Shift Commander or designee.
- 3. The inmate will be provided with hygiene items only. Inmates are not allowed any additional items, i.e., extra food (other than hospital food), games, etc., without the prior approval of the Jail Operations Lieutenant or designee.

Custody Operations – Policy and Procedures Manual

CHAPTER 3 OPERATIONS	-	nsport and Guard dures
Page: 6 of 8	Revision Date: 1/2017	Review Date: 1/2019

4. Restraints will be placed and remain on the inmate: leg iron, and/or handcuffs unless otherwise instructed by the Shift Commander or designee.

RESTRAINT OF PREGNANT INMATES:

Governed by P&P <u>334 - Use of Restraints</u>

STORAGE OF JAIL TRANSPORT WEAPONS:

Firearms qualified deputies who have not been issued a department weapon, or possess an optional department approved weapon, will use weapons assigned to Custody Operations stored in designated gun lockers. SORT is responsible for ongoing maintenance of these weapons. These weapons will be stored following each use in accordance with the following guidelines:

1.	

PHF GUARDS:

Deputies assigned to PHF are to provide security and monitor the inmate. PHF staff will request a Hospital Guard for escape risks or violent inmates.

Inmates at PHF are in the custody of the Sheriff's Office and security and safety will take priority. Deputies will coordinate with PHF staff to determine the level of security needed. The following protocol will be adhered to:

Custody Operations - Policy and Procedures Manual

CHAPTER 3	323. Hospital Tra	nsport and Guard
OPERATIONS	Proce	dures
Page: 7 of 8	Revision Date: 1/2017	Review Date: 1/2019

- 1. Deputies are not to assist PHF staff with other patients; however, should an exigent situation occur which may be life threatening, the deputy will use sound judgment regarding involvement. Call 911 immediately and request assistance;
- 2. Deputies will retain sight of the inmate at all times (including in the patio area);
- 3. While the inmate is using the restroom, deputies of the same gender will keep visual observation of the inmate. Deputies of the opposite gender will maintain visual observation to the extent possible, while providing a modest amount of privacy;
- 4. Because the inmate is also a patient, patient rights apply to the inmate; however, safety and security will be the priority;
- 5. The uniform for PHF guards will consist of Class D uniform pants, a PHF black T-Shirt (embroidered with a yellow Sheriff's Star on the front left breast pocket and the word "SHERIFF" on the back). An approved Sheriff's jacket is optional;
- 6.
- 7. Should an inmate need to be restrained, nursing staff may assist the deputy to subdue the inmate; and
- 8. Should a question or concern arise, the deputy shall immediately contact the Shift Commander or designee.

SUPERVISOR RESPONSIBILITIES:

The Shift Commander or designee will communicate regularly with deputies assigned to Hospital/PHF Guard. Communication will take place at least twice each twelve (12) hour shift. If possible, the Shift Commander or designee will make at least one (1) on-site visit per twelve (12) hour shift.

ADDITIONAL INFORMATION:

Scheduled Assignments – Deputies are responsible for their meal(s).

Non-Scheduled Assignments – Deputies assigned to Hospital Guard can purchase meals from the hospital at the deputy's expense. The deputy may submit an internal Sheriff's Office Travel Expense – Per Diem form, via chain of command, to the Business Office to request

Custody Operations – Policy and Procedures Manual

CHAPTER 3	323. Hospital Transport and Guard	
OPERATIONS	Procedures	
Page: 8 of 8	Revision Date: 1/2017	Review Date: 1/2019

reimbursement of the meal, an itemized receipt is required, and shall not exceed current per diem rates.

Cottage Health Systems will provide a meal for any law enforcement officer guarding an inmate if the meal is ordered at the same time as the inmate's meal. Meals ordered outside of normal meal times may not be accommodated and/or may be subject to a fee.

Deputies may also request a meal be provided from Main Jail staff dining.

If a deputy needs to leave the inmate for any reason, they shall contact Hospital Security and have them stand by.

Custody Operations – Policy and Procedures Manual

CHAPTER 3 ADMINISTRATIVE	324. Incident and Offense Reports	
Page 1 of 2	Revision Date: 1/2017	Review Date: 1/2019
Issued By:	Issued Date: 6/29/2016	Effective Date: 6/29/2016
Chief Custody DeputyRelated Orders: Title 15, CCR § 1044; PC § 6030; Lexipol § 344; Minimum PerformanceStandards\Forms & Misc. Documents\Protocol for Investigating Certain In-Custody FelonyCrimesUpdate.doc; PREA: 28 CFR 115.11, 28 CFR 115.22		

I. PURPOSE:

The purpose of this policy is to establish guidelines and protocol for the submission of incident and offense reports. This policy provides guidance for complying with the Prison Rape Elimination Act of 2003 (PREA) established standards (PREA Rule) to report acts/allegations of sexual abuse against detainees or inmates in the Santa Barbara County Sheriff's Offices, Custody facilities. (28 CFR 115.11; 28 CFR 115.22 (a) 1)

II. POLICY:

Custody Operations will document all incidents resulting in physical harm, serious threat of physical harm, death, sexual abuse or injury to an inmate, or any other person. Documentation shall include the names of the persons involved, a description of the incident or injury, witness statements, the actions taken, date and time of occurrence, and any other pertinent facts. Photo documentation and video recording is strongly encouraged when appropriate. The document shall be prepared, approved, and submitted as soon as possible to the appropriate on-duty supervisor or designee.

III. DEFINITIONS:

Serious felony – crimes which result in great bodily injury to the victim or that result in admittance to a hospital.

In Custody Deaths – All In Custody Deaths require initial reports completed by responding custody staff members. Supervisors report shall document notifications to the Risk Assessment Unit (RAU) and the Criminal Investigation Bureau (CIB) refer to <u>205. Significant</u> <u>Incident Alert Notification List</u>.

NOTE: Felony crimes, which <u>are not investigated by the Criminal Investigation</u> <u>Division (CID)</u> and all misdemeanor in-custody crimes are to be handled by Custody Operations staff.

Custody Operations – Policy and Procedures Manual

CHAPTER 3 OPERATIONS	324. Incident and Offense Reports	
Page: 2 of 2	Revision Date: 1/2017	Review Date: 1/2019

IV. PROCEDURES:

Reports shall be written for the following reasons, but are not limited to:

- 1. Erroneous releases;
- 2. Combative inmates;
- 3. Use of force
- 4. Inmates transported to a hospital as a result of a fight, disturbance, attempted escape, criminal activity, sexual abuse, accident or serious injury requiring medical treatment;
- 5. In compliance with the Prison Rape Elimination Act to include referrals from other institutions or third party reporting agents.
- 6. Lost or found property;
- 7. Lost keys;
- 8. Facility damage;
- 9. Crimes against deputies and/or inmates; and
- 10. In Custody Deaths.

Custody Deputies shall investigate and complete reports involving most felonies and all misdemeanor offenses. Custody Operations shall ensure that an administrative or criminal investigation is reported for all allegations of sexual abuse and sexual harassment.

All offense reports shall be reviewed and approved by the on-duty supervisor in the Automated Reporting System.

NOTE: A Report Writing Manual is available for reference, at the link below, on the correct procedure and protocol for writing the report.

http://sbsohome/sbsohome/Library/ProcOpsGuides/PDF/RPTWRITE.pdf

CHAPTER 3 ADMINISTRATIVE	325. Key Control	
Page 1 of 2	Revision Date: 1/2017	Review Date: 1/2019
Issued By:	Issued Date:	Effective Date:
1- thy C/ 4973		
Chief Custody Deputy		
Related Orders: N/A		

Custody Operations – Policy and Procedures Manual

I. PURPOSE:

Key Control is a critical element of facility security. Custody Operations staff will maintain control over all jail keys and keep all jail keys away from inmates. Keys which are used by various personnel on a day-to-day basis are retained in the key box under the control of the on-duty Supervisor. Spare keys are to be secured in an area where only Deputies have access.

II. POLICY:

Personnel will only carry those keys that are necessary for the operation of their post or module. The only acceptable place to leave a key unattended is the key box. No keys are to be taken outside the building when not on-duty, except in those cases where a deputy has keys assigned to them permanently which are not accounted for in a key box.

III. DEFINITIONS:

IV. PROCEDURES:

CHECKING OUT KEYS:

Custody Operations utilizes the "chit system" for key control and accountability. Only department issued chits will be used. **Deputies shall not make, alter or customize chits.** Keys will be issued and exchanged by an on-duty Supervisor or their designee. Key sets are attached to rings according to assignment. Key sets will not be altered without prior approval. One (1) chit is exchanged for each key or key set issued. The chit(s) will be placed in the key slot designated for each key or key set issued.

An inventory of all MSF keys will be conducted at the beginning of each shift. This inventory shall be documented on the MSF Daily Recap.

CONTROL OF KEYS:

1. Accountability for keys is critical to security. Only on-duty Supervisors or their designees are authorized to possess the key to the key box.

Custody Operations – Policy and Procedures Manual

CHAPTER 3 OPERATIONS	325. Key Control	
Page: 2 of 2	Revision Date: 1/2017	Review Date: 1/2019

- 2. Deputies are responsible for maintaining control of all keys issued to them.
- 3. Inmates are never allowed to handle keys.
- 4. If it is necessary for a deputy to leave the Sheriff's campus, keys will be returned to the key box.
- 5. Keys shall not be taken home or placed in a locker. If a deputy inadvertently does this, he/she shall immediately report it to the on-duty Supervisor and make arrangements to return the key(s) as soon as possible.

LOST KEYS:

In the event a key or key set is lost, the Jail Operations Lieutenant and Jail Operations Division Commander shall be notified and a report completed immediately.

MISCELLANEOUS INFORMATION:

- 1. Personnel should never force a key into a lock as it could damage the tumblers. If a deputy experiences difficulty with any locking mechanism, report it immediately to the on-duty supervisor.
- 2. Personnel shall not place marks for identification purposes on keys. Notching, scratching or marking keys with tape is forbidden.

CHAPTER 3 OPERATIONS	326. Use of Restraint Chair	
Page 1 of 3	Revision Date: 1/2017	Review Date: 1/2018
Issued By:	Issued Date:	Effective Date:
1- thy C/ 4973		
Chief Custody Deputy		
Related Orders: Title 15 CCR § 1058 and 1052; IMQ #315; P&P § 331		

Custody Operations – Policy and Procedures Manual

I. PURPOSE:

The purpose of this policy is to provide guidelines for the appropriate and safe use of the restraint chair. This policy is developed in conjunction with the responsible medical services and shall be addressed in the Medical/Mental Health Procedures manual. The responsible physician must be instrumental in developing these, as medical and mental health backgrounds are necessary to identify the range of behaviors and signs that an inmate has a significant medical or mental health problem.

II. POLICY:

The restraint chair will be used by custody staff only, under the direction of a Shift Commander. The restraint chair will be used to restrain inmates who display behavior, which results in destruction of property, or reveals the intent to cause physical harm to themselves or others. The restraint chair will only be used for the placement and retention of an inmate when less restrictive methods of restraint, such as a Safety Cell, have been deemed to be inadequate. The restraint chair may be used to restrain inmates who have demonstrated a high violence potential or who pose an immediate threat to others during movements. Upon determination to use the restraint chair, the placement, exercising, and removal of the inmate will be videotaped using the jail camcorder, refer to <u>331</u>. Use of Video Recording Devices. Use of the restraint chair requires immediate access to an Automated External Defibrillator (AED).

Any use of the restraint chair shall be documented on the Declaration in Support of Use of Restraint Chair form and forwarded to the Jail Operations Division Commander. All written documentation and video recordings of the restraint chair usage shall be collected and booked into evidence.

III. DEFINITIONS:

IV. PROCEDURES:

- 1. Restraint Chairs shall be used to temporarily hold inmates whose actions fit the following criteria:
 - a. Reveals an intent to cause physical harm to self or others;
 - b. Behavior which results in the destruction of property; and

Custody Operations – Policy and Procedures Manual

CHAPTER 3 OPERATIONS	326. Use of Restraint Chair	
Page: 2 of 3	Revision Date: 1/2017	Review Date: 1/2018

- c. Inmates who fall under the provision of Title 15, <u>California Code of Regulations</u> § 1052; or
- d. Whose actions were **<u>not controllable</u>** by placement in a safety cell.
- 2. Inmates shall be placed in the restraint chair only with the approval of the on-duty Supervisor or designee. An Observation Log will be initiated upon immediate placement of the inmate in the restraint chair.
- 3. Continued retention in the restraint chair shall be reviewed a minimum of every hour by the Supervisor. The On-Duty Supervisor shall approve the continued retention of the inmate in the restraint chair.
- 4. Medical staff's opinion on the placement and retention shall be secured immediately upon placement in the restraint chair, absent exigent circumstances. The inmate must have a medical assessment to determine whether he/she has a serious medical condition, which is being masked by the aggressive behavior. A medical review for continued retention shall occur at a minimum of every four (4) hours.
- 5. Use of the restraint chair shall not exceed eight (8) hours. After eight (8) hours, the inmate shall be taken to a medical facility for further evaluation.
- 6. A mental health consultation shall be completed as soon as possible, but in no case longer than eight (8) hours from the time of placement to assess the need for mental health treatment. If mental health staff is not available, South County Crisis Services (SCCS) will be notified. The inmate must be evaluated by a mental health professional to assess whether or not the inmate needs immediate and/or long-term mental health treatment.
- 7. Direct visual observation shall be maintained while the inmate is on the restraint chair to ensure that the restraints are properly employed, and to ensure the safety and well-being of the inmate.
- 8. All checks of the inmate must be documented, with actual time recorded, along with any pertinent observations of the inmate's behavior. Any action taken should be noted on the Observation Log. The observations documented by the staff should be reviewed by the Shift Commander or designee.
- 9. While in the restraint chair, the inmate shall be housed alone, in either a safety cell or an H-cell, which makes provisions to protect the inmate from abuse.

Custody Operations – Policy and Procedures Manual

CHAPTER 3 OPERATIONS	326. Use of Restraint Chair	
Page: 3 of 3	Revision Date: 1/2017	Review Date: 1/2018

10. In no case shall the restraint chair be used as a punishment, or as a substitute for treatment.

EXERCISING EXTREMITIES:

Deputy(ies), with the assistance of a medical staff member, will exercise the inmate's extremities in the following manner for at least ten (10) minutes every two (2) hours:

- 1. LEGS:
 - a. Release one leg at a time, controlling it with the restraint strap;
 - b. Extend the leg from the knee so it is as straight as possible, without undue force; and
 - c. Exercise each leg in this manner ten (10) times.
- 2. ARMS:
 - a. Release one wrist at a time, controlling it with the restraint device;
 - b. Straighten the arm from the elbow as much as possible, without undue force;
 - c. Exercise each arm in this manner ten (10) times; and
 - d. If the inmate becomes violent as the restraints are being removed, staff shall not release the inmate and shall try again in thirty (30) minutes.
- 3. Custody staff shall monitor any inmate placed in a restraint chair and work with medical staff to ensure the inmate receives adequate fluids and nutrition, and provisions must be made to accommodate the toilet needs of the inmate.

NOTE: At no time is a fully restrained inmate to be left unsupervised in a cell.

Custody Operations – Policy and Procedures Manual

CHAPTER 3 OPERATIONS	327. Safety Checks	
Page 1 of 3	Revision Date: 1/2017	Review Date: 1/2019
Issued By: Issued By: Issued By: Apply 1973 Chief Custody Deputy	Issued Date: 6/29/2016	Effective Date: 6/29/2016
Related Orders: Title 15, CCR § 1027; PREA: 28 CFR 115.13, 28 CFR 115.15 (d)		

I. PURPOSE:

The intent of safety checks is to provide for the health and welfare of inmates through regular, intermittent and prescribed direct visual observations without the aid of audio/video equipment.

II. POLICY:

Custody Operations will conduct and document safety checks in all inmate housing, holding, and recreation areas. Safety checks shall be conducted at least hourly through direct visual observation of all inmates, identifying if anything appears out of order and looking for obvious signs of distress or trauma. There shall be no more than a 60-minute lapse between safety checks.

Each facility Commander shall ensure that intermediate level or higher supervisors and managers conduct unannounced rounds to identify and deter staff sexual abuse and sexual harassment. These rounds must be conducted during both day shift and night shifts if the facility operates during both shifts. These rounds shall be documented on the facility recap. Staff are prohibited from alerting other staff members that these supervisory/managerial rounds are being conducted, unless such announcement is related to the legitimate operational functions of the facility. (P&P 208 - Prison Rape Elimination Act; 28 CFR 115.13)

III. DEFINITIONS:

Safety checks – Regular, intermittent, random, and prescribed direct visual observation to provide for the health and welfare of inmates.

IV. **PROCEDURES**:

Custody Operations uses two (2) different methods to document a safety check. Each area of the jail has been specifically designated as to which method is used to document a safety check. One method is a handwritten log. The deputy completing the safety check will make a log entry of the time of the check and the body number of the deputy making the check. The other method of documenting safety checks is the use of the "Pipe" data collector. Proximity checkpoints have been installed at key locations throughout the housing units and other

Custody Operations – Policy and Procedures Manual

CHAPTER 3 OPERATIONS	327. Safety Checks	
Page: 2 of 3	Revision Date: 1/2017	Review Date: 1/2018

areas within the jail. Safety checks should be conducted in a random order and each checkpoint will be scanned.

Staff of the opposite gender shall announce their presence when entering the housing unit of an opposite gender inmate. (28 CFR 115.15)

- 1. Safety checks that use handwritten or computer generated logs:
 - a. Male Basement Modules (MBD-1, 2, & 3);
 - b. Medium Security Facility;
 - c. Court Holding Facilities;
 - d. Basement Prowler (BP);
 - e. Safety cells;
 - f. Sobering/Observation cells; and
 - g. Restraint chairs.
- 2. Safety checks using the "Pipe" Data Collector:
 - a. A direct visual safety check shall be conducted and checkpoints scanned in all inmate housing areas located in the East, West, South, IRC, and the Northwest Modules. These checks shall be conducted at least once every hour, with no more than 60 minutes between each check.
 - b. Inspection of the recreation yards in the South Module, the IRC, Northwest and East Isolation should be completed prior to inmates being placed in the yards and upon the removal of each yard group from the yards. In addition, all yard checkpoints should be scanned at least one (1) time per shift.

Each deputy assigned to a Main Jail post (excluding Male Basement, Basement Prowler, Tower and Control Room) shall chit out a "Pipe" Data Collector device upon assuming duties.

Each deputy assigned to Male Basement Dorms 2 & 3 will be required to perform a minimum of one (1) walk-through (safety check) per hour, with no more than sixty (60) minutes between each check. These should be random in nature and are to be logged on the post recap. During safety checks another deputy is required to stand by.

Deputies assigned to an inmate housing unit shall document in the module post recap the time they assumed duties, their body number and the number of the Data Collector ("Pipe") they were issued. Any instances of exigent circumstances where a checkpoint is not scanned within the allotted one (1) hour time frame will be documented in the module post recap citing the reason for the deviation.

SAFETY CHECK DEVIATION DOCUMENTATION AND ACCOUNTABILITY PROCEDURE:

Custody Operations – Policy and Procedures Manual

CHAPTER 3 OPERATIONS	327. Safety Checks	
Page: 3 of 3	Revision Date: 1/2017	Review Date: 1/2018

The on-duty supervisor will ensure that all Data Collectors ("Pipes") are downloaded at approximately 2400 hours each night.

- 1. Deviation reports for each module will be printed for the 24 hour period, as follows:
 - a. 0600-1800
 - b. 1800-0600
- 2. Deviation reports will be reviewed by the appropriate supervisor and he/she will evaluate the deviations and determine whether or not the deviation is justified.
 - a. Deviation occurred during exigent circumstances (responding to an emergency).
 - i. If justified, the Shift Commander will document the deviation report stating reason for justification.
 - b. Each deviation that is not justified will be addressed with the responsible deputy(ies) and noted on the deviation report.
 - i. The responsible deputy(ies) will initial the deviation report. The deviation report will be forwarded to the Jail Operations Lieutenants for review and logging on the quarterly deviation tracking spreadsheet. Deviation reports will be retained for two (2) years.
 - ii. On the eighth (8th) deviation within a quarter, the deputy is given a written Work Evaluation and Review (WEAR) file entry. The WEAR file entry will explain expectations of compliance.
 - iii. If a deputy receives twelve (12) deviations within a quarter, a Letter of Reprimand will be recommended.

Jail Operations Lieutenants will be responsible for conducting daily reviews of the Deviation Reports and ensure the documentation/accountability procedures are being followed.

Custody Operations – Policy and Procedures Manual		
CHAPTER 3 OPERATIONS	328. Searches	
Page 1 of 11	Revision Date: 1/2017	Review Date: 1/2019
Issued By: Issued By: Issued By: 4973 Chief Custody Deputy	Issued Date: 6/29/2016	Effective Date: 6/29/2016
Related Orders: PC § 4030; 4th Amendment - U	.S. Constitution; PREA: 28	CFR 115.15

I. **PURPOSE:**

The intention of this policy is to establish and maintain a lawful process for the searching of arrestees, inmates, inmate property, inmate housing areas and jail facilities for the purpose of protecting staff, public, and inmates to ensure the security of the jail facilities by reducing contraband.

TT. **POLICY:**

All searches performed at the Santa Barbara County Jail facilities shall be based on the legitimate need to maintain security and to prevent the introduction of weapons and contraband into the facilities. All strip searches and visual body cavity searches shall be conducted in accordance with all applicable state and federal guidelines. Searches will be performed in an atmosphere of professional dignity and with a full appreciation of the extent, however necessary, of the intrusion upon what would otherwise be the privacy of the inmate being searched.

All facilities and inmates under the control of Custody Operations shall be subject to a search at any time, to maintain security and ensure the safety of inmates and staff.

III. **DEFINITIONS:**

Clothed Search (Pat Down) – An inspection by sight, touch, and/or electronic scanning device, of an inmate's hair, mouth, ears, clothed body and outer clothing; this includes, but is not limited to: coats, hats, wigs, pockets, socks, and footwear. Female inmates should only be searched by female deputies unless exigent/safety circumstances exist (exigent circumstances must be articulated and documented in an incident report).

Contraband – Weapons, drugs, any other items that can pose a threat to the safety and security of the jail, or persons in the jail, or any item or article not issued by the facility, purchased from commissary, purchased through other approved channels or approved by the Jail Operations Division Commander or designee. Any authorized item found altered in any way will be considered contraband and confiscated.

Custody Operations – Policy and Procedures Manual

CHAPTER 3 OPERATIONS	328. Searches	
Page: 2 of 11	Revision Date: 1/2017	Review Date: 1/2018

Physical Body Cavity Search – A thorough physical inspection conducted by medical professionals in a hospital, by either instrument or manual means of an inmate's anal and/or vaginal body cavities. This search may only be conducted pursuant to a court order (warrant).

Reasonable Suspicion – Based on specific and articulable facts that would cause a reasonable deputy to suspect that a particular person may be concealing contraband. The facts may include current charges, criminal history, or any other factors that would lead a reasonable deputy to conclude that a strip search may result in the discovery of contraband. The legal standard to be met is "reasonable suspicion", not probable cause.

Security Searches – Searches conducted of jail facilities, housing units, jail grounds and perimeters to detect potential contraband and illegal activities. These searches may be conducted based on reasonable suspicion or on a random basis, to ensure the safety and security of the facility, staff, and inmates.

Strip Search – A thorough visual inspection of an inmate's, undergarments or unclothed body, including a visual inspection of the inmate's anal and/or vaginal body cavity. A thorough inspection by sight and touch of the inmate's clothing shall also be completed.

Transgender - A person whose gender identity (i.e., internal sense of feeling male or female) is different from the person's assigned sex at birth. (28 CFR 115.5)

Voyeurism by a staff member, contractor, or volunteer – An invasion of privacy of an inmate, detainee, or resident by staff for reasons unrelated to official duties, such as peering at an inmate who is using a toilet in his or her cell to perform bodily functions; requiring an inmate to expose his or her buttocks, genitals, or breasts; or taking images of all or part of an inmate's naked body or of an inmate performing bodily functions. (28 CFR 115.15 (d))

IV. GENERAL INFORMATION:

All searches will be initiated with the single purpose of finding weapons, drugs or other contraband. Under no circumstances shall searches of any kind be conducted as a punitive measure, or to determine an individual's genitalia. All strip searches will be conducted with justification and in a professional manner in a private location not accessible or visible by other inmates, staff not participating in the search, or within sight of a video recording device.

When performing a strip search it is important to be respectful, meticulous, distinct, and focused. Strip searches should not be interrupted by any other task. Learning to do a strip search in a professional and methodical fashion is essential.

Custody Operations – Policy and Procedures Manual

CHAPTER 3 OPERATIONS	328. Searches	
Page: 3 of 11	Revision Date: 1/2017	Review Date: 1/2018

Any unnecessary or continued viewing of inmates while showering, performing bodily functions, or the changing of clothing with the intent of viewing exposed genitalia shall be considered acts of **voyeurism** and not tolerated in compliance of Policy and Procedure 208-PREA (28 CFR 115.15 (d) 1)

PAT DOWN SEARCHES:

All arrestees and inmates will be subject to a clothed pat down search, without specific cause in the following instances:

- 1. AT INTAKE:
 - a. The search should be conducted in a systematic method while the arresting/transporting deputy is present. All clothing will be thoroughly searched.
 - b. To conduct a strip search on an arrestee at Intake, the below criteria "STRIP SEARCHES" shall be followed.
- 2. DURING MOVEMENT:
 - a. Any time an inmate is moved from one location to another, the inmate may be subject to a pat down search.
- 3. AT CLOTHING EXCHANGE:
 - a. All inmates housed, and arrestees who will be housed, may be subject to a pat down search during clothing exchange.

STRIP SEARCHES:

Prior to or at Intake/Booking - An inmate may be strip searched prior to booking only if:

- 1. There is reasonable suspicion and supervisor approval on the Strip Search Authorization Form prior to the search; or
- 2. Supervisor approval is NOT required if the inmate:
- 3. Inmate/Inmate is charged with a crime of drugs, (except when arrested for violation of H&S 11550 only), weapons and/or violence; or

Custody Operations – Policy and Procedures Manual

CHAPTER 3 OPERATIONS	328. Searches	
Page: 4 of 11	Revision Date: 1/2017	Review Date: 1/2018

- 4. Inmate/Inmate has been convicted or arrested within the last 5 years for drugs, (except when arrested for violation of H&S 11550 only), weapons and/or violence as documented in the criminal history information system; or
- 5. Inmate/Inmate is charged under PC 3056 or booked with a State Parole hold; or
- 6. Inmate/Inmate is charged under California Penal Code Sections 3451, 3454(b), or 3455(a); or
- 7. Inmate/Inmate is charged under PC 1203.2; or
- 8. Inmate/Inmate is in the custody of another agency and is booked into the jail for safekeeping, including a person booked on a U.S. Marshall hold.

Pre-Sentenced Booked Inmates - Pre-sentenced booked inmates may be strip searched at the time of booking only if:

- 1. There is a reasonable suspicion and supervisor approval on the Strip Search Authorization Form prior to the strip search
- 2. Prior supervisor approval for the strip search is not required if the inmate:
- 3. Was strip searched at booking but a legitimate reason such as a security search of their housing unit exists to conduct another search; or
- 4. Has been found to possess contraband during a prior search, as documented on the housing card; or
- 5. Is returning from a work detail, a court-ordered pass, a hospital appointment, court appearance, contact visit, interview, or other activities occurring outside their assigned housing unit.

Sentenced Inmates –

- 1. Sentenced inmates may be strip searched at any time as part of a security search.
- 2. Inmates shall be not be strip searched as part of their final discharge and release to the community.

Supervisor Approval -

Custody Operations – Policy and Procedures Manual

CHAPTER 3 OPERATIONS	328. Searches	
Page: 5 of 11	Revision Date: 1/2017	Review Date: 1/2018

Requires reasonable suspicion; i.e., a degree of knowledge based on specific and articulable facts sufficient to induce a cautious and reasonable officer to believe that an individual is in possession of a weapon or other items of contraband. A "hunch", without more, is insufficient. A fact or observation, giving rise to a reasonable inference, is necessary. Reasonable suspicion includes, but is not limited to, physical observations or information received from a reliable source that indicate that a person is concealing contraband on their person.

LIMITS TO CROSS GENDER VIEWING AND SEARCHES (28 CFR 115.15):

The facility shall not conduct cross-gender strip searches or cross-gender visual body cavity searches (meaning a search of the anal or genital opening) except in exigent circumstances or when performed by medical practitioners.

- 1. The facility shall document all cross-gender strip searches and cross-gender visual body cavity searches, and shall document all cross-gender pat-down searches of female inmates.
- 2. The facility shall not search or physically examine a transgender or intersex inmate for the sole purpose of determining the inmate's genital status. If the inmate's genital status is unknown, it may be determined during conversations with the inmate, by reviewing medical records, or, if necessary, by learning that information as part of a broader medical examination conducted in private by a medical practitioner. (28 CFR 115.15 (e) 1)
- 3. The agency shall train security staff in how to conduct cross-gender pat-down searches, and searches of transgender and intersex inmates, in a professional and respectful manner, and in the least intrusive manner possible, consistent with security needs.
- 4. Requests to remove appearance-related items such as prosthetics, clothing that conveys gender identity, wigs, and cosmetics shall be consistent with requirements for removal of similar items for non-transgender individuals.
- 5. Assigning an appropriate staff member to conduct any physical search of a transgender and/or intersex inmates should be determined by preferences made by the transgender or intersex inmate. Prior to conducting any search of transgender identifying persons, the deputy shall ask the person to be searched if there is a preference to be searched by a male or female staff member. Their stated preference should be documented in JMS. If the person's gender request can be reasonably and

Custody Operations - Policy and Procedures Manual

CHAPTER 3 OPERATIONS	328. Searches	
Page: 6 of 11	Revision Date: 1/2017	Review Date: 1/2018

expeditiously accommodated without risk to officer safety, the request should be granted.

6. An agency member shall not refuse to search a transgender person based upon the individual's choice to be identified as transgender.

USE OF FORCE TO REMOVE CLOTHING:

In the event an arrestee or inmate refuses to comply with the strip search/visual body cavity search, force SHALL NOT be used unless each of the following conditions applies:

- 1. The arrestee, inmate, or introduction of suspected contraband poses a significant threat to himself or herself, to jail staff, or jail security; and
- 2. It is authorized by the Shift Commander or designee.

Should force be used to conduct a strip search on an arrestee or inmate, all staff involved will submit timely documentation of the incident by completing a report.

DISPOSITION OF DISCOVERED EVIDENCE AND CONTRABAND:

- 1. The arresting or transporting deputy, or officer if from a different agency, will be responsible for any evidence or contraband discovered during a search at Intake. This includes additional charges, if applicable, and disposition resulting from the discovery of evidence or contraband.
- 2. Once the receiving deputy has taken custody of an arrestee, anything discovered during a search becomes the responsibility of the deputy conducting the search. The initiating deputy will complete all reports required, including booking of evidence/contraband and adding charges, if applicable.

PHYSICAL BODY CAVITY SEARCHES:

Physical body cavity searches will only be conducted under the following circumstances:

- 1. A valid search warrant must be obtained.
- 2. If a valid search warrant is obtained which authorizes a physical body cavity search, the Operations Lieutenant or designee shall be notified.
- 3. The search must be conducted under sanitary conditions.

Custody Operations – Policy and Procedures Manual

CHAPTER 3 OPERATIONS	328. Searches	
Page: 7 of 11	Revision Date: 1/2017	Review Date: 1/2018

- 4. The search may only be performed by an authorized and appropriately licensed medical professional.
- 5. All staff members present during a physical body cavity search will be of the same sex as the inmate being searched, except for medical staff; unless exigent circumstances exist (exigent circumstances must be articulated and documented in an incident report).
- 6. Only those staff members necessary to maintain security shall be present and/or observe during a physical body cavity search as deemed necessary by the Shift Commander.
- 7. All physical body cavity searches shall be conducted in an area of privacy so that the search cannot be observed by staff not participating in the search.
- 8. A report will be written documenting all physical body cavity searches. This report will denote the authority for the search, those present during the search, and the medical staff who conducted the search.

DOCUMENTATION:

A Strip Search Authorization form shall be completed on each strip search or physical body cavity search (<u>328. Strip Search Authorization Form.doc</u>).

- 1. In the event evidence or contraband are discovered during a search, the Shift Commander will assign a primary deputy to appropriately conduct the disposition of the evidence/contraband and write a Sheriff's Offense/Arrest/Incident (OAI) report with any supplemental reports, if needed.
- 2. The original Strip Search Authorization form will be kept in a file (annual) in the Administrative Custody Sergeant's Office. A copy is to be retained in the Inmate's Custody Record File.
- 3. An annual audit of the Strip Search file will be conducted by the Administrative Custody Sergeant to ensure compliance with all applicable department policies, state and federal regulations. The date and person conducting the audit will be noted in the file. It will be the responsibility of the assigned Administrative Custody Sergeant to ensure audits are completed annually.

FACILITY, HOUSING UNITS AND CELL SECURITY SEARCHES:

Custody Operations – Policy and Procedures Manual

CHAPTER 3 OPERATIONS	328. Searches	
Page: 8 of 11	Revision Date: 1/2017	Review Date: 1/2018

_	

V. PROCEDURES:

Preparing for a Strip Search:

- 1. A strip search is a visual inspection of an individual's body. If contraband is found that does not freely fall to the ground or the individual will not or cannot remove contraband items, notify the watch commander.
- 2. Ensure the area dedicated for use when conducting a search is clear of contraband and other items.
- 3. Ensure space is available to place the individual's clothes onto after searching the clothing.

Custody Operations – Policy and Procedures Manual

CHAPTER 3 OPERATIONS	328. Searches	
Page: 9 of 11	Revision Date: 1/2017	Review Date: 1/2018

- 4. Don personal protective equipment (PPE) as needed to safely conduct the strip search.
- 5. Escort the individual to the designated search area and direct the individual stand a safe distance but close enough to observe the individual.
- 6. Ask if the subject has contraband or weapons on their person. When searching clothing, use your fingers to feel for any inconsistencies in the clothing making sure to keep your eyes on the individual to ensure your safety, the safety of those around you, and that the individual does not discard any contraband.
- 7. While performing a strip search, go at your pace and do not allow the individual to hand you multiple items of clothing at one time. The individual might do this because they are uncomfortable or they are trying to keep contraband hidden on their person.
- 8. A strip search also provides an excellent opportunity to provide the individual with properly fitted clothing should they be wearing items that are too large for their frame.
- 9. When applicable, new clothing should be given to the individual being strip searched. Such instances are at intake/booking or during security searches often referred to as "shakedowns."

Conducting the Strip Search - Removal of Clothing:

- 1. Starting with the shoes:
 - a. Ask the individual to remove their shoes, one at a time, and hand them to you.
 - b. At no point do you bend over to pick anything up.
 - c. Thoroughly examine the shoes, bending and squeezing them to ensure there are no stiff objects inside that could be considered contraband.
 - d. If the insole can be removed, do so and examine the inside of the shoe; otherwise, examine the inside of the shoe with the insole inside.
 - e. Bang the shoe against a hard surface to knock anything loose that may be inside the toe area of the shoe.
 - f. Check the overall integrity of the shoe and verify that it will continue to hold up to daily routine activities. If the shoe is beyond its useful life, contact your watch commander. Complete this task for both shoes.
 - g. Place the shoes on the floor offset from the individual you are strip searching. Inmates being strip searched at intake will have to surrender their shoes. Their shoes along with their clothing will be stored in the property room.
- 2. Ask the individual to remove their outer garment (sweater, jacket, etc.) and hand it to you.

Custody Operations – Policy and Procedures Manual

CHAPTER 3 OPERATIONS	328. Searches	
Page: 10 of 11	Revision Date: 1/2017	Review Date: 1/2018

- a. Feel the cuffs and waistband of the outer garment to ensure contraband has not been hidden inside the cuffs or waistband.
- b. Also check the neckline to ensure contraband has not been hidden inside.
- c. Ensure a change of clothing is given to the inmate/inmate when applicable.
- 3. Ask the individual to remove their pants/shorts and hand them to you. Inspect the waistband and the overall integrity of the pants/shorts.
- 4. Ask the individual to remove their socks and turn them inside out, one at a time.
- 5. Ask for their shirt or t-shirt. Inspect the shirt for contraband and serviceability.
- 6. Ask for the underwear. Inspect the underwear (briefs, boxers, panties, bra, etc.) for contraband and serviceability.
 - a. Men's underwear has a "pouch" in the front that doubles as a hiding place for contraband.
 - b. Open the pouch and look inside to ensure there is no hidden contraband.
- 7. You may need to carefully inspect the following items prior to or at intake/booking:
 - a. sewn or glued in hair extensions (weaves)
 - b. Wigs
 - c. Prosthetics

Conducting a Strip Search - Visually Inspecting the Individual's Body:

- 1. The individual standing in front of you should be nude and facing you. During each step of the process, you are going to watch the area of the body you ask the individual to move, open, or otherwise manipulate to ensure there is no contraband hidden on their body. Tell the individual exactly what you want them to do and move at your pace. A strip search should never be rushed.
- 2. Direct the individual to perform the following steps:
 - a. Reach or raise their hands out in front of them, parallel to the ground and wiggle their fingers
 - b. Flip their hands over and visually inspect the other side
 - c. Raise their arms above their head while visually inspecting their armpits
 - d. Run a finger between their wristband and wrist (If applicable)
 - e. Open their mouth to inspect the inside (Use a flashlight if necessary.)
 - f. Have the subject lift their tongue up and out of their mouth to inspect inside (Use a flashlight if necessary.)

Custody Operations – Policy and Procedures Manual

CHAPTER 3 OPERATIONS	328. Searches	
Page: 11 of 11	Revision Date: 1/2017	Review Date: 1/2018

- g. Using their own fingers, have the subject pull their lips back and out to inspect the inside their mouth (Use a flashlight if necessary.)
- h. Have the person run their index finger (or other finger) inside their mouth along the gum line (Use a flashlight if necessary.)
- i. Have the person turn their head to the side, while they pull their hair back from their ear with one hand (if necessary), and with their other hand, pull back on their ear (This opens up the ear for a more complete visual inspection.)
- j. Have them turn their head to the other side and repeat with the other ear
- k. Have them bend slightly forward at the waist and run their fingers through their hair from back to front and then from front to back
- I. Lift any rolls of skin or areas of the torso, stomach, waist and abdomen that require inspection.
- m. This inspection includes breasts on any gender.
- n. Have person lift each of their breasts and look underneath for contraband.
- 3. Persons with a Penis:
 - a. Have the person lift up their penis
 - b. If the individual is uncircumcised, direct them to pull back the foreskin from the head.
 - c. Have the person lift up their scrotum and penis together
 - d. Have the person face away from you and bend at the waist, have them spread their buttocks with their hands, and cough hard twice
 - i. The coughs must be strong enough so that any item that may be hidden in the rectum will become visible.
 - e. The buttocks must be spread wide enough so that you can clearly see the anus
 - f. Have the inmate squat and repeat the process
 - g. Have the inmate lift one foot at a time and wiggle their toes
- 4) Persons with a Vagina:
 - a. Have the person turn around
 - b. While the person is turned away, have them squat close to the ground and cough hard three times.
 - c. Then while the individual is turned away from you, have them bend at the waste and spread their buttocks and vagina and cough again twice.
 - i. The coughs must be strong enough so that any item that may be hidden in the rectum and / or vagina will become visible.
 - ii. Have the inmate bend at the waist and repeat the process
 - d. Have the inmate lift one foot at a time and wiggle their toes
- 5) Direct the individual to get dressed.

CHAPTER 3 OPERATIONS	329. Storage and Use of Less Lethal Equipment	
Page 1 of 3	Revision Date: 1/2017	Review Date: 1/2019
Issued By:	Issued Date:	Effective Date:
1- thy C/ 4973		
Chief Custody Deputy		
Related Orders: Lexipol § 308 and 309		

Custody Operations – Policy and Procedures Manual

I. PURPOSE:

To reduce and minimize altercation-related injuries to deputies and suspects, the department authorizes the use of selected less-lethal and control devices. These devices are provided in order to control violent or potentially violent subjects. It is anticipated that the use of these devices will generally result in fewer altercation-related injuries to deputies and violent or potentially violent subjects. The below procedures are for the storage of less-lethal devices; i.e., chemical agents, kinetic energy projectiles (40mm), Pepper Ball projectiles.

II. POLICY:

The policy of Custody Operations will be that no weapons, ammunition or chemical agents be brought inside the security areas of the jail without the permission of the Jail Operations Division Commander or designee. Deputies bringing inmates into the jail may store weapons in the gun lockers provided. Keys to the weapon lockers where Custody Operations weapons are stored will be secured in the key room.

III. DEFINITIONS:

Chemical Agents – Any toxic chemical or its precursor that can cause death, injury, temporary incapacitation or sensory irritation through its chemical action.

CS – Chlorobenzalmalononitrile (Tear Gas)

Kinetic Energy Projectiles – A projectile that does not contain an explosive charge or any other kind of charge.

- **OC** Oleoresin Capsicum (Pepper) spray
- **PBL** Pepper Ball Launchers (PBL)

Custody Operations – Policy and Procedures Manual

CHAPTER 3	329. Storage and Use of Less Lethal	
OPERATIONS	Equipment	
Page: 2 of 3	Revision Date: 1/2017	Review Date: 1/2019

CHEMICAL AGENTS:

- 1. Any use of chemical agents for cell extractions, riot situations or hostage recovery must be approved by the on-duty Lieutenant, or in his/her absence, the on-duty Supervisor;
- 2. Chemicals with an active ingredient of OC spray or CS gas may be used within the jail facilities. This policy does not restrict those chemicals which have a manufacturers mixture or combination of the two chemicals listed above;
- 3. All chemical agents may only be used in compliance with manufacturers recommendations (cell area vs. length of deployment must be considered). All personnel involved in extractions, riots and hostage recovery involving chemical agents will be equipped with approved chemical agent masks; and
- 4. Any inmates exposed to chemical agents will receive medical treatment for such exposure as soon as practical after the incident, as stated within Lexipol § 308.4.4

PEPPER BALL LAUNCHERS (PBL):

PBL will be staged in

At the Medium Security Facility (MSF)

- 1. Any use of PBL's for cell extractions, riot situations or hostage recovery must be approved by the on-duty Operations Lieutenant or in his/her absence, the on-duty Supervisor.
- 2. Use of the PBL's will comply with <u>Lexipol</u> § 300 and 308.4.3.

Any inmate exposed to chemical agents will receive medical treatment for such exposure as soon as practical after the incident. Refer to <u>Lexipol</u> § 308.4.4

KINETIC ENERGY PROJECTILES:

Custody Operations – Policy and Procedures Manual

CHAPTER 3	329. Storage and Use of Less Lethal	
OPERATIONS	Equipment	
Page: 3 of 3	Revision Date: 1/2017	Review Date: 1/2019

40MM Launchers and their munitions, included 40MM OC burst rounds, will be secured within the weapons locker located inside the Special Operations Response Team (S.O.R.T.) locker room. These devices may only be deployed at the discretion of the Jail Commander or their designee. Only deputies who have completed department approved training on this equipment shall be authorized to deploy the 40MM launcher.

CHAPTER 3 OPERATIONS	331. Use of Video Recording Devices	
Page 1 of 2	Revision Date: 1/2017	Review Date: 1/2019
Issued By:	Issued Date:	Effective Date:
1- thy C/ 4973		
Chief Custody Deputy		
Related Orders: N/A		

Custody Operations – Policy and Procedures Manual

I. PURPOSE:

The purpose of this policy is to provide guidelines for the use of video recording devices.

II. POLICY:

Jail video recording devices are to be used when deemed necessary by the Operations Lieutenant or designee. The camcorder or control room recorders supplement the current emergency equipment and strengthen our documentation of unusual or potentially litigious incidents.

III. DEFINITIONS:

Jail Video Recording Devices – Any electronic device used for the purpose of recording.

IV. PROCEDURES:

The video recorder will be kept in the Shift Commander's Key Box with fully charged batteries and an empty memory card. Each supervisor will be responsible for checking and managing routine maintenance. The date and time must be checked to ensure they are set properly prior to use.

The Shift Commander will issue the order to deploy/activate the video recorder. The video recorder will be used as directed by the Shift Commander or designee.

The video recorder shall be deployed/activated, absent exigent circumstances, for the following incidents:

- 1. Riot or major disturbance;
- 2. Hostage situations;
- 3. Cell extractions;
- 4. Restraint chair use; and

Custody Operations – Policy and Procedures Manual

CHAPTER 3 OPERATIONS	331. Use of Video	Recording Devices
Page: 2 of 2	Revision Date: 1/2017	Review Date: 1/2019

5. Any situation the on-duty supervisor deems appropriate.

Once the video recorder has been used, the supervisor will be responsible for ensuring that the data is downloaded and burned to a CD/DVD disk. The memory card will be cleared and the used battery recharged.

Any footage or recording should be treated as potential evidence. After recording, turn the memory card directly over to the on-duty supervisor. Should it be determined that the memory card could be potential evidence, the following steps shall be taken:

- 1. The video will be saved in the **Fileroom** in the **Custody-Forensics Photos-Videos** folder. The video should be saved under the Case number.
- Pictures and video associated with the report will also be saved in the **!!Video and** Pictures for Reports folder located in the Fileroom / Custody / Jail Operations / Main Jail Operations folder. The pictures and video should be saved under the Case number.

The on-duty supervisor will ensure the pictures and video recordings for the report are placed in both the above-mentioned folders.

****CHAIN OF CUSTODY MUST BE MAINTAINED AND DOCUMENTED**** Any footage or recording done for training purposes will be reviewed, by Custody Administration prior to releasing it for distribution or forwarding to the Training Bureau. Should the video footage not be used as evidence, it will be forwarded to Jail Administration for storage.

At no time shall the video recorder or control room recorders be used for other than official purposes.

Custody Operations – Policy and Procedures Manual		
CHAPTER 3 OPERATIONS	332. Metal Detector (Magnetometer)	
Page 1 of 4	Revision Date:	Review Date:
5	1/2017	1/2019
Issued By:	Issued Date:	Effective Date:
1- thy 1/4973		
Chief Custody Deputy		
Related Orders: PC § 4030, 4570.5, 4573, 4573.	5, 4573.6, 4573.8, 4573.9), 4574, 4575, 6350;
Title 15, CCR; P&P § 322 and 328; 4 th Amendment of the U.S. Constitution; Americans with		
Disabilities Act		

Custody Operations – Policy and Procedures Manual

I. PURPOSE:

To provide a safe and secure environment for inmates, visitors and staff within the Santa Barbara County Jail facilities, a metal detector (magnetometer) may be utilized to screen inmates and visitors for contraband.

II. POLICY:

All visitors accessing the secure portions of the jail are subject to a search. This search may be performed utilizing a walk-through metal detector (magnetometer) or a handheld magnetometer, if directed by the Jail Operations Division Commander or designee. This type of search is an administrative search protected under the 4th Amendment to the U.S. Constitution. Those visitors refusing to be subjected to a search shall not be granted access to county jail facilities without the approval of the Jail Operations Division Commander or designee. All deputies utilizing this equipment will be properly trained in its operation prior to use.

III. DEFINITIONS:

Contraband – Weapons, drugs, or any other items that can pose a threat to the safety and security of the jail facility, or persons in the jail facility. This includes any item or article not issued by the facility, purchased from commissary, purchased through other approved channels or approved by the Jail Operations Division Commander or designee. Any authorized item found altered in any way will be considered contraband and will be confiscated.

Implantable Cardioverter-Defibrillator or Defibrillator – A device implanted beneath the skin, which monitors an individual's heart rate for an abnormally rapid heart rhythm. If an unusually rapid rhythm is detected the device sends an electric shock to the individual's heart to restore a normal rhythm.

Magnetometer – A device used to detect the presence of ferrous or magnetic materials (metals). For purposes of this policy, magnetometer and metal detector will be synonymous and refer to both the handheld metal detector and the walk-through metal detector.

Custody Operations – Policy and Procedures Manual

CHAPTER 3 OPERATIONS	332. Metal Detecto	or (Magnetometer)
Page: 2 of 4	Revision Date: 1/2017	Review Date: 1/2019

Pacemaker – An electronic device implanted beneath the skin which provides a normal heartbeat by electrically stimulating the heart muscle.

Sterile Area – An area in which all persons and objects located in this area have been searched for the presence of weapons or contraband.

IV. PROCEDURES:

Walk-through and handheld metal detectors may be utilized to screen potential visitors to county jail facilities with the approval of the Jail Operations Division Commander or designee. The walk-through metal detector will be stored in a secure location. All deputies utilizing this equipment will be responsible for ensuring that this device is functioning properly prior to and after each use and will be trained in its use.

VISITORS:

A sign advising visitors that they will be passing through a metal detector shall be posted in view of potential visitors. This sign should include a warning for people with justifiable medical conditions (such as the presence of a pacemaker or defibrillator) to avoid passing through the walk-through metal detector. In this instance, a handheld metal detector shall be used instead (as the handheld metal detectors emit a much smaller magnetic field which will not adversely affect pacemakers or defibrillators).

At no time shall an individual who has been successfully screened for contraband have direct contact with another individual who has <u>not</u> been screened within the sterile area. Should this occur, all visitors who have had direct contact with an individual who has not been screened will need to be screened again to ensure that no unauthorized items were passed.

Visitors will be advised to empty their pockets of all metallic items prior to passing through the walk-through metal detector. These items will be placed in a tray or bowl next to the detector. These items will be searched by a deputy for contraband prior to returning these items to the visitor.

The visitor will be directed to walk through the metal detector at a normal pace. A deputy will monitor the visitor's movement through the device and observe the device for evidence of an alarm. Should a visitor trigger an alarm on the device (a visual light sequence with a corresponding auditory alarm), the visitor will be asked to return to the entrance of the walk-through metal detector and once again relinquish all metallic objects. The visitor will be allowed a second pass through the walk-through metal detector. A visitor triggering the walk-

Custody Operations – Policy and Procedures Manual

CHAPTER 3 OPERATIONS	332. Metal Detector (Magnetometer)	
Page: 3 of 4	Revision Date: 1/2017	Review Date: 1/2019

through metal detector alarm on the second pass through will be subjected to a handheld metal detector search.

In compliance with the Americans with Disabilities Act (ADA), those visitors who utilize movement assistance devices (wheelchairs, crutches, walkers, canes, etc.) will be allowed access to visitation provided they are adequately screened. A visitor who enters the facility in a wheelchair or who utilizes another device which appears to contain metal components will be given the option of exiting their wheelchair, or other device, and walking through the metal detector or be searched with a handheld metal detector while standing near their wheelchair or device. A deputy will also search the wheelchair or other device prior to allowing it into the sterile area.

Any visitor refusing to submit to a search of their person will be restricted access to the facility unless authorized by the Jail Operations Division Commander or designee.

INMATES:

A sign advising inmates that they will be passing through a metal detector shall be posted in view of the inmates. This sign should include a warning for people with justifiable medical conditions (such as the presence of a pacemaker or defibrillator) to avoid passing through the walk-through metal detector. In this instance, a handheld metal detector shall be used instead (as the handheld metal detectors emit a much smaller magnetic field which will not adversely affect pacemakers or defibrillators).

Inmates passing through the walk-through metal detector should not be restrained with handcuffs, waist chains or leg irons. Inmates will walk through the walk-through metal detector at the direction of a deputy. Should an inmate trigger an alarm on the walk-through metal detector, he/she will be subjected to a search utilizing the hand-held metal detector. Following this search, the inmate will be subjected to a pat-down search. If the cause of the initial alarm is still unresolved, a supervisor will be notified and this inmate will be monitored by custody staff until a determination for a strip search can be made by a supervisor.

Inmates utilizing mobility assistance devices (wheelchairs, crutches, walkers, canes, etc.) will be given the option of exiting their wheelchair, or other device, and walk through the metal detector or be searched with a handheld metal detector while standing near their wheelchair or device. Deputies administering the search will ensure that all searches are performed with regard to the inmate's safety and potential for injury. All mobility assisting devices will be searched thoroughly prior to allowing the inmate to continue past the metal detector(s).

All uses of metal detectors in county jail facilities will be documented in the shift commander's recap or in the respective module deputy's recap. Any found

Santa Barbara County Sheriff's Office Custody Operations – Policy and Procedures Manual

CHAPTER 3 OPERATIONS	332. Metal Detecto	or (Magnetometer)
Page: 4 of 4	Revision Date: 1/2017	Review Date: 1/2019

contraband will be documented in said recap as well as on an Inmate Disciplinary Report (IDR), Offense/Arrest/Incident report, or citation as applicable.

CHAPTER 3 OPERATIONS	333. Possession or Use of Electronic Devices While on Duty	
Page 1 of 2	Revision Date: 1/2017	Review Date: 1/2019
Issued By:	Issued Date:	Effective Date:
1- thy C/4973		
Chief Custody Deputy		
Related Orders: N/A		

Custody Operations – Policy and Procedures Manual

I. PURPOSE:

To establish guidelines for custody staff to follow regarding the possession and use of electronic devices while on-duty, which may cause a distraction in the performance of their duties.

II. POLICY:

Custody Operations has developed and implemented guidelines addressing the use of electronic devices by custody staff while in the performance of their duties. No personal cell phones, laptop computers and/or other electronic or wireless communication devices are allowed in the secure areas of the Santa Barbara County Jail facilities without prior authorization from the Division Commander.

III. DEFINITIONS:

Electronic devices – Any non-departmental issued device that emits audible, visual signals; displays messages, or otherwise summons a possessor by use of Wi-Fi, Blue Tooth, cellular technology and/or any device that provides or requires a connection to the Internet.

IV. PROCEDURES:

Custody staff is not to engage in any activity that may distract from the performance of their duties while on post or assignment such as a module, control room, tower, Hospital Guard or other area where attention should be on inmate activity.

Examples of these distractions include, but are not limited to the following:

- 1. Reading books, periodicals or magazines;
- 2. Watching television;
- 3. Using office computer for non-work related viewing or communication;

Santa Barbara County Sheriff's Office Custody Operations – Policy and Procedures Manual

CHAPTER 3 OPERATIONS		r Use of Electronic nile on Duty
Page: 2 of 2	Revision Date: 1/2017	Review Date: 1/2019

- Listening to music at a level that impairs your ability to hear your department issued 4. radio, inmates, intercoms, etc.; and
- 5. Using headphones to listen to music players **is strictly prohibited.**

CHAPTER 3 OPERATIONS	334. Use of Restraints	
Page 1 of 4	Revision Date: 02/2018	Review Date: 02/2019
Issued By:	Issued Date:	Effective Date:
1- thy C/ 4973		
Chief Custody Deputy		
Related Orders: Lexipol § 354; PC § 3407 and 5007.7; P&P § 302, 323 and 326		

Custody Operations – Policy and Procedures Manual

I. PURPOSE:

This policy is to provide guidelines for the use of restraint devices within and outside of jail facilities. Restraint devices include handcuffs, leg irons, waist chains, Flex-cuffs, and security eye bolts

II. POLICY:

All divisions and units of Custody Operations for the Santa Barbara County Sheriff's Office shall follow this policy. The use of restraint devices shall be consistent with the design and function recommended from the manufacturer. Uses of restraint devices shall be for the sole purpose of maintaining the safety, security, control and order. At no time will the use of restraints be acceptable as a form of punishment. Handcuffs shall be the only restraint used on pregnant inmates, unless there is a justified safety concern; handcuffing pregnant inmates to the front shall be the common practice, unless exigent circumstances exist.

An inmate known to be pregnant or in recovery after delivery shall not be restrained by the use of leg irons, waist chains, or handcuffs behind the body unless exigent circumstances exist and must be documented for each occurrence.

The security eye bolts located in the floor of the IRC interview room will be used to secure inmates during interviews. No less than two (2) deputies are required to secure and remove the inmate to and from the security eye bolts.

III. DEFINITIONS:

Full Restraints - Leg irons, waist chains and handcuffs.

Non-Departmental Restraint Device – Any restraint device staff has not received interdepartmental training for and/or any device not currently approved for use.

Restraining Inmate with Disabilities (ADA) - Inmates with disabilities as described by the Americans with Disabilities Act (ADA). Special considerations for restraining/transporting persons with a diagnosed or presumed disability. Restraints for persons with disabilities shall

Custody Operations – Policy and Procedures Manual

CHAPTER 3 OPERATIONS	334. Use of	Restraints
Page: 2 of 4	Revision Date: 02/2018	Review Date: 02/2019

be least restrictive in nature while maintaining the safety and security of staff, the person and the facility.

Security eye bolts – Eye bolts recessed into the floor in the Inmate Reception Center (IRC) interview room used to secure inmates to ensure the safety of the interviewer.

IV. PROCEDURES:

The application of restraint devices will be consistent with the manufactures suggested use, applied in the most secure method, double locked, affixed in a manner to maintain the proper amount of tension, without causing undue discomfort.

HANDCUFFING FOR COURT/PRISON TRANSPORTS:

- 1. Before any handcuffing of inmates takes place, Transportation Unit deputies will review the Information Notations of the Court Roster and check the inmate's wristband.
- 2. All inmates placed on a court chain will have both hands secured to the security chain unless exigent circumstances exist.
- 3. Deputies will ensure each cuff is snug against the exposed skin of the wrist with no clearance and/or clothing between the wrist and the handcuff. Only inmates with medical or physical impairments preventing the proper application of wrist restraints would constitute an exception. Applying restraint devices in these instances would be at the discretion of the Transportation Deputies with the interest in preserving safety and security during transports.

NOTE: Consult Medical staff prior to transport.

- 4. Individual inmates will be secured with a waist chain, lock box and leg irons who are classified as high risk for reasons including, but not limited to:
 - a. Bizarre or unpredictable behavior;
 - b. Combative/aggressive behavior; and
 - c. Escape risk.
- 5. Transportations will make the determination of proper restraint devices after assessment of the Jail Management System (JMS), the inmate's armband and/or the recommendations of the Classification Unit.
- 6. Inmates being transported to a non-secure unloading area and are not handcuffed to a multi-chain, will be transported with leg irons. The only exceptions will be inmates with

Custody Operations – Policy and Procedures Manual

CHAPTER 3 OPERATIONS	334. Use of	Restraints
Page: 3 of 4	Revision Date: 02/2018	Review Date: 02/2019

medical restrictions, physical limitations and/or existing exigent circumstances. For example, the Santa Barbara Court Holding facility is a non-secured unloading area.

7. All inmates transported outside the facility for reasons other than court appearances, should be in full restraints. The only exceptions will be inmates with medical restrictions, physical limitations and/or existing exigent circumstances.

RESTRAINT OF PREGNANT INMATES:

- 1. All pregnant female inmates shall receive, in writing, the standards and policies governing pregnant inmates.
- 2. Handcuffs shall be the only restraint used on pregnant inmates, unless an identified safety concern exists and/or a shift supervisor deems it necessary. All instances in which other restraints are utilized, the deputy utilizing restraints must document the reason(s) for the use of restraints:
 - a. Securing of pregnant inmate's arms shall be in the front of the body, by use of properly affixed handcuffs.
 - b. An inmate known to be pregnant or in recovery after delivery, shall not be restrained by the use of leg irons, waist chains, handcuffs behind the body, or to another person.
- 3. All pregnant inmates in labor, during delivery, or in recovery after delivery, shall not be restrained by the wrists, ankles or both, unless deemed necessary for the safety and security of the inmate, staff or the public.
- 4. Removal of restraint devices shall be at the discretion of medical professionals providing medical care of pregnant inmates during medical emergencies, labor, delivery or recovery after delivery, determines that the removal of restraints is medically necessary.

Restraining Inmates with Disabilities (ADA):

- 1. Inmates with disabilities may require special transport by use of ADA vehicle transport. Limitations as observed or diagnosed shall be considered to meet the requirements of safe transport for all persons incarcerated under the authority of the Sheriff.
- 2. The use of restraints for persons meeting ADA criteria shall be of the least restrictive in nature, providing safety and security to officers and the individuals themselves.

Custody Operations – Policy and Procedures Manual

CHAPTER 3 OPERATIONS	334. Use of	Restraints
Page: 4 of 4	Revision Date: 02/2018	Review Date: 02/2019

- 3. The level/type of restraint devices implemented shall be considerate of the physical limitations for all individuals regardless of ADA status.
- 4. Medical may provide suggestions, after assessment, for specific limitations related to physical impairments that may be compromised by use of restraint devices.
- 5. The ultimate decision in the application of restraint devices shall be at the discretion of the responsible transporting officer with a focused interest for maintaining safety and security.

Non-Departmental Restraint Devices:

- 1. Any inmate received from an outside agency, restrained by a device not approved by the Santa Barbara County Sheriff's Office, shall remain in such restraint until which time the transporting agency can safely remove the restraint devices.
- 2. Any restraint device staff has not received interdepartmental training in the application and function shall be removed by the arresting agency at the time of intake and/or at the request of the Receiving Deputy.
- 3. Staff shall not assist in the removal of any non-departmentally approved restraint device unless exigent circumstances exist, at the discretion of the on-duty shift commander.

SECURITY EYE BOLTS:

The security eye bolts are to be used in conjunction with leg irons. The chain of the leg irons will pass through the eye bolt prior to securing to the inmate's ankles. This is the only authorized means of securing the inmate to the security eye bolts.

Custody Operations – Policy and Procedures Manua	l£
--	----

CHAPTER 3 OPERATIONS	335. Move	ment Chair
Page 1 of 3	Revision Date:	Review Date:
	10/2017	1/2019
Issued By:	Issued Date:	Effective Date:
1- thy C/ 4973	10/5/2017	10/5/2017
Chief Custody Deputy		
Related Orders:		•

I. PURPOSE:

The purpose of this policy is to provide guidelines for the appropriate and safe use of the SAFETY RESTRAINT CHAIR (movement chair). This policy applies to the use of restraints on inmates who display behavior that is assaultive towards staff, or overtly threatens physical harm to themselves or others while being moved.

II. POLICY:

It is the policy of the Santa Barbara Sheriff's Office Custody Operations Branch to utilize the movement chair only as a last resort method of safely escorting combative or self-injurious inmates. Authorization for the use of the movement chair shall be obtained from the on duty Shift Commander prior to placement. The movement chair shall only be used by those Custody Deputies, who have been trained in the use of the movement chair. The movement chair shall only be used when it is deemed that the inmate poses an imminent threat to staff or other inmates during an inmate movement. Inmates shall only be secured into the movement chair using the manufacturer's instructions and approved techniques.

No inmate shall be left in the movement chair unsupervised, and the inmate shall be removed immediately when he/she has reached the desired location and can be safely removed. The movement chair will not be used as a form of punishment or as a substitute for treatment. Whenever feasible, inmates will be fully clothed when placed in the movement chair (i.e., a safety smock or pants, shirt, and underclothing). If the restrained inmate is not fully clothed, they shall be covered with a sheet prior to movement. The reason the inmate is not clothed and the supervisor's approval will be documented in the corresponding inmate disciplinary report or offense/incident/arrest report.

III. DEFINITIONS:

<u>Movement Chair:</u> A mobile restraint device and safety seat designed to substantially secure an inmate so as to prevent physical harm to themselves or others while moving them from one location to another.

IV. PROCEDURES:

Santa Barbara County Sheriff's Office Custody Operations – Policy and Procedures Manual

CHAPTER 3 OPERATIONS

335. Movement Chair

Page: 2 of 3 Revision Date: 10/2017

Review Date: 1/2019

When placing an inmate in the movement chair, a supervisor and a minimum of three (3) deputies should be present to ensure officer safety. The deputies will normally position themselves and apply the restraint equipment as follows:

- 1. A deputy will move the movement chair to the location where the inmate is located and allow for enough room to afford appropriate space to work. The wheel locks should be locked, so the movement chair does not move as you are placing the inmate in the chair.
- 2. Deputies will ensure that the restraints on the chair have been unfastened or loosened to allow for the placement of an inmate.
- 3. Deputies will handcuff the inmate to the rear prior to placement in the movement chair. Whenever possible, leg restraints should be applied.
- 4. One deputy will take the position behind the restraint chair to control the inmates head.
- 5. Another deputy will stand at the right arm of the inmate and the third deputy will stand at the left arm of the inmate each controlling one arm and shoulder of the inmate.
- 6. Another deputy, if available, will stand ready to control the inmate's legs.
- 7. One deputy will fasten the lap strap restraint across the inmate and tighten it using the friction buckle.
- 8. If the inmate is in leg restraints, the chain of the restraints will be placed behind the chain retainer located at the bottom of the chair
- 9. The deputies controlling the arms will place the handcuff tether on the center portion of the handcuffs.
- 10. Deputies will place the shoulder straps over each shoulder, then under the armpit, and secure the strap to the back of the chair. Deputies will tighten the shoulder straps at the friction buckle located at the upper rear portion of the chair.
- 11. Deputies will secure each ankle by pulling out the ankle belt, wrapping it around the ankle, and securing it in the friction buckle.

Santa Barbara County Sheriff's Office Custody Operations – Policy and Procedures Manual

CHAPTER 3 OPERATIONS	335. Movement Chair	
Page: 3 of 3	Revision Date: 10/2017	Review Date: 1/2019

- 12. Deputies will lift the foothold of the chair by tipping the handlebar backwards towards them and they will transport the inmate to the desired location. Once the desired location is reached, the deputy will slowly lower the foothold to the floor.
- 13. Deputies will attempt to gain verbal compliance from the inmate so that they may safely remove the inmate from the movement chair.
- 14. Deputies will remove the ankle belt, then remove the shoulder straps and remove the lap strap restraint from the inmate. The inmate will then be walked out of the chair to a housing location or holding cell.
- 15. Once placed into a housing location or holding cell, the restraints (handcuffs, leg irons) will be removed from the inmate.
- 16. One deputy shall document the use of the movement chair by submitting an inmate disciplinary report (incident) to the shift commander with a narrative of the incident included. If force was used to place the inmate in the movement chair and/or if there are any injuries to inmate or staff, then the incident will be documented in an offense/incident/arrest report.

Custody Operations – Policy and Procedures Manual

CHAPTER 3 OPERATIONS	340. Processing Inmate Money and Property	
Page 1 of 5	Revision Date: 6/2019	Review Date: 6/2020
Issued By:	Issued Date:	Effective Date:
1- thy C/ 4973		
Chief Custody Deputy		
Related Orders: Attorney General's Opinion 93-610, Turner (9 th Cir. 1994) 28F.3d 981, 983; Title 15, CCR § 1264 and 1216		

I. PURPOSE:

The purpose of this policy is to establish guidelines for the appropriate processing of an inmate's personal property and money while in custody.

II. POLICY:

Custody Operations will ensure the money and personal property belonging to all inmates is accounted for and protected while in custody. The Property Inventory form filled out at intake will be complete and accurate.

III. DEFINITIONS:

Property Inventory – is the system of itemizing each inmate's property and money upon intake. This procedure is completed using the JMS system; however, should a power outage occur, the Property Inventory (SH-761) form will be used.

IV. PROCEDURES:

PERSONAL PROPERTY:

- 1. Property Inventory is to be completed in the inmate's presence at the time of receiving, when possible. The property bag will be sealed in receiving with a numbered tag. The tag number will be entered in the appropriate location on the Property Inventory form printed from JMS before the inmate signs the form. The inmate will be given a copy.
- 2. Bags are available for inmate property in three different sizes: small, medium and extralarge. Receiving deputies should always use the smallest bag whenever possible. The medium property bag will hold most purses, fanny-packs and small bags. Inventory items and place them in a zip-lock bag. Seal the property bag with the inmate's itemized property, the purse or other bag, and all its contents in the inmate's presence.
- 3. If the inmate has no property to inventory, the appropriate box will be marked, and the inmate will sign the printed JMS form. The printed form will be placed in the outer pocket

Custody Operations – Policy and Procedures Manual

CHAPTER 3 OPERATIONS	•	nmate Money and perty
Page: 2 of 5	Revision Date: 6/2019	Review Date: 6/2020

of an empty property bag for processing. This lets the property deputy know there is no property, maintains safe storage of the documentation, and standardizes property storage.

- 4. In cases where the inmate is combative or too intoxicated to complete the receiving process, this information will be noted on the Property Inventory form. In these cases, one deputy will itemize the inmate's property on the form and one deputy will observe this process as a witness. The witnessing deputy will be noted on the bottom of the JMS form.
- 5. Property for inmates who are to be cite released is retained in booking. All other property is stored in the Property Room.
- 6. Any property too large for our existing bags, (luggage, hiker backpack, large garbage bag, etc.) will be searched. Any items of obvious value will be sealed in the appropriate size bag. The remaining bulk property, deemed unnecessary for storage in a sealed property bag, will be placed in a clear plastic bag with a copy of the inmate's booking sheet. The Property Inventory form will be completed stating, "has bulk property" along with any additional pertinent information. The bulk property will be sent to the property room.

NOTE: Bulk property is only accepted from Santa Barbara County Sheriff's Office arresting deputies, UCPD, and CHP. All other agencies retain responsibility for other than the personal property that will fit in the <u>medium</u> size property bag. The extra-large size property bags will only be used for SBSO, UCPD, and CHP arrestees.

- 7. If an inmate is in a wheelchair, or the arresting officer brings the inmate's wheelchair, medical staff will be notified to bring out a provider wheelchair for the inmate. The inmate's personal wheelchair will be accepted and stored in the Property Room until the inmate is released. Any other bulk property attached to the wheelchair will not be accepted.
- 8. Should it become necessary to open a sealed property bag, the following information will be noted in the appropriate location on the printed Property Inventory form:
 - a. Reason (act);
 - b. Body number of deputy;
 - c. Date and time; and
 - d. New tag number.

Custody Operations – Policy and Procedures Manual

CHAPTER 3 OPERATIONS	-	nmate Money and perty
Page: 3 of 5	Revision Date: 6/2019	Review Date: 6/2020

- 9. An inmate must sign a Property Release (SH-153P) form in order to release property while in custody. Property is released on an "all or nothing" basis. When a deputy picks up a Property Release form they will do the following:
 - a. Verify the identity of the inmate requesting the release by checking the wristband;
 - b. The deputies name and body number will be at the top of the form; and
 - c. Forward completed form to the Property Room.
- 10. If a Property Release form is signed by an inmate and properly verified by a deputy or Utility Worker, they may process the release of property. Property will only be released to the person named by the inmate after proof of identification is made. The person processing the release of property will write in the number of the identification used, enter their name, body number and the date processed. Once the release is completed, the original Property Release form is stapled to the property card and the copy is returned to the inmate.
 - a. If any discrepancy is identified during the property release process, the on-duty Lieutenant or designee will be notified immediately. If the discrepancy cannot be resolved, a report will be completed.
 - b. If all personal property is released with the inmate's permission, or by warrant, it will be noted on the Property Release form and the empty bag with a printed Property Inventory form will be returned to the inmate's property bin.
- 11. Every deputy has a responsibility to maintain proper custody of inmates' personal property. Any time a deputy finds a property bag that is not empty and is not sealed with a numbered tag, they will notify an on-duty shift supervisor immediately. The deputy will then open the bag in the presence of another deputy, preferably a supervisor, and conduct an inventory of the bag.
 - a. If all property is accounted for, a new seal is to be placed in the bag. Notation of the new seal number, date, time, body number and results of the inventory are to be made on the Property Inventory form in JMS.
 - b. If any property is missing, a report will be completed and a new seal is to be placed on the bag. Notation of the new seal number, date, time, body number and results of the inventory are to be made on the Property Inventory form in JMS.
- 12. At the time of release, the tag number will again be noted on the Property Inventory form with the releasing deputy's body number and a notation that the seal number was verified as matching the last seal number listed for the property. If any discrepancy is identified during the property release process, an on-duty shift supervisor will be notified immediately. If the discrepancy cannot be resolved, a report will be completed.

Custody Operations – Policy and Procedures Manual

CHAPTER 3 OPERATIONS	-	nmate Money and perty
Page: 4 of 5	Revision Date: 6/2019	Review Date: 6/2020

MONEY:

- 1. **All** money (paper bills and coins) will be counted and itemized at the time of receiving. It will be counted in the presence of another deputy (the arresting officer is acceptable), or AOP, and the inmate, when possible. Once the amount of money belonging to the respective inmate has been verified, it will be deposited directly into the inmate trust account via the kiosk located in the receiving area. If the kiosk is not operational at the time of receiving, the following steps will be followed:
 - a. Itemize the money received and place inmate's name on the Custody Operations' Money Card (CO1075.)
 - b. Enter the amount in JMS and the booking sheet.
 - c. Put the money and the Money Card (with the inmate's name on it), in a plastic bag and seal the bag by stapling it.
 - d. Once the money is received and the Property Inventory form is completed, the inmate signs the form, and receives a copy.
- 2. Wet money will be processed as in section "MONEY: 1" then sealed in the property bag and stored in the Property Room.

NOTE: On the Property Inventory form, note that the wet money will not be sent to Custody Records.

- 3. When Custody Records receives booking paperwork with money, they will open the bag to count the money. If the amount of money received is not in agreement with the paperwork, the Records Supervisor on duty will be notified immediately to verify the amount. If the difference is less than \$10.00, the Supervisor may make a correction. If the difference is more than \$10.00, the on-duty shift supervisor or designee will be asked to verify the amount. If the disagreement cannot be resolved, a report will be completed.
- 4. Funds on deposit in any inmate trust account may only be released, subject to submittal of a proper Money Release form, under the following conditions:
 - a. When releasing the funds to a bail bonds agent, for the purpose of processing bail.
 - b. Upon the inmate's release from custody, or transfer into the custody of another agency.
 - c. Upon the approval of the Chief of Custody Operations, or his designee, after submittal of a "hardship request". Hardship requests must be submitted on the proper form, and will not be processed without proper approval.

Custody Operations – Policy and Procedures Manual

CHAPTER 3 OPERATIONS	•	nmate Money and perty
Page: 5 of 5	Revision Date: 6/2019	Review Date: 6/2020

- 5. An inmate must sign a Money Release Form in order to release any money from their Inmate Trust Account while in-custody. When a deputy picks up a Money Release Form they will do the following:
 - a. Verify the identity of the inmate requesting the release by checking the wristband;
 - b. Write their name and body number at the top of the form; and
 - c. Forward the completed Money Release form to Custody Records.
- 6. If a Money Release form is signed by an inmate, is properly verified by a deputy, and meets the release criteria, any Custody Records clerk may process the money release. Money will only be released to the person named by the inmate after proof of identification is made. The person processing the release will write in the number of the identification used, enter their name, body number and the date processed. Once the release is completed, the original Money Release form is placed in the Inmate's Custody Record File and the copy is returned to the inmate with a receipt.
- 7. When an inmate is released, Custody Records will issue the inmate an ATM debit card giving the individual access to their money, and place the card into the debit card pamphlet, along with the rest of the release paperwork. The deputy processing the release will provide the inmate with the card, and have him/her sign the appropriate release paperwork. If there is any disagreement over the amount by the inmate, it will be noted and the on-duty Lieutenant or designee will be notified immediately. If the disagreement cannot be resolved, a report will be completed.

NOTE: If the inmate is to be released to another agency or institution, he/she will be issued a check for the proper amount.

CHAPTER 3 OPERATIONS	341. Relea	se Criteria
Page 1 of 7	Revision Date: 1/2017	Review Date: 1/2019
Issued By:	Issued Date:	Effective Date:
1- thy 1/4973		
Chief Custody Deputy		
Related Orders: PC § 853.5, 853.6, 849 (b), 825	, 1269b(g); P&P § 340	

Custody Operations – Policy and Procedures Manual

I. PURPOSE:

Each new arrestee booked into the Santa Barbara County Jail will be carefully screened to determine eligibility for a citation release prior to arraignment. In addition, booked inmates, after having been arraigned on misdemeanor charges, will be considered for citation release.

II. POLICY:

Prior to any inmate's release, identification will be verified with the Live Scan return. This includes <u>Penal Code</u> § 849(b) releases. It does not apply to three-hour detainees, as these are detainees only and not booked. In the event the Live Scan system is down, the on-duty Supervisor will use the below listed protocol to ensure all avenues of identification are utilized prior to release.

III. DEFINITIONS:

<u>Penal Code</u> § 849(b) (2) – Any peace officer may release from custody, instead of taking such person before a magistrate, any person arrested without a warrant whenever:

- 1. He or she is satisfied that there are insufficient grounds for making a criminal complaint against the person arrested.
- 2. The person arrested was arrested for intoxication only, and no further proceedings are desirable.
- 3. The person was arrested only for being under the influence of a controlled substance or drug, and such person is delivered to a facility or hospital for treatment and no further proceedings are desirable.

Persons arrested are eligible for release with the approval of the arresting officer providing:

- a. They have no additional charges or outstanding warrants, and
- b. They are sober enough to care for themselves at the time of release.

This is a detention only, with no criminal charges pending.

Custody Operations – Policy and Procedures Manual

CHAPTER 3 OPERATIONS	341. Release Criteria	
Page: 2 of 7	Revision Date: 1/2017	Review Date: 1/2019

Penal Code § 853.6 – Notice to Appear: Persons booked on misdemeanor charges may be cite released. It is the responsibility of the Booking Clerk to screen new arrests to determine whether the inmate meets the criteria for citation release.

If at any time an inmate refuses to sign a citation release, the inmate will not be released.

Homeland Security Return – After fingerprinting, the Department of Homeland Security will provide the jail with verification if an individual has been a previously deported criminal alien. This verification is referred to as a "return".

IV. **PROCEDURES**:

IMMIGRATION NOTIFICATION (ICE NOTIFICATIONS):

The Santa Barbara County Jail regularly receives Immigration Detainer/Notification requests (DHS Form I-247D) from the Department of Homeland Security, U.S. Immigration and Customs Enforcement (ICE) Division. The detainer is a request that the agency notify ICE, prior to releasing the individual, in order for ICE to arrange to assume custody.

When the Sheriff's Office receives a DHS Form I-247D, the following **"NOTIFICATION PROCEDURE**" will occur:

The detainer/notification will be entered into JMS in the Booking tab as a "Condition Of Release" with the following information:

- 1. **CUSTODY RECORDS**
- 2. CONTACT ICE PRIOR TO RELEASE FROM CUSTODY
- 3. (805) 432-6639

After this information has been entered into JMS, the DHS Form I-247D Form will be scanned into JMS as part of the booking information in the respective inmate's file. The phone number listed in the above must be called <u>prior to release</u>. If no one answers the phone, a message will be left indicating the Sheriff's Office is going to release the inmate. Once the notification has been made, **notification of call time and date**, **and if a message was left or the name of the agent spoken with will be documented in the same tab of JMS** (Condition of Release) with the date, time, and body number of the person who made the notification.

For those that return from court and their remand indicates they are to be released, "time served forthwith", the above listed "**notification procedure**" will be followed.

Custody Operations – Policy and Procedures Manual

CHAPTER 3 OPERATIONS	341. Release Criteria	
Page: 3 of 7	Revision Date: 1/2017	Review Date: 1/2019

For those scheduled for release on the daily time serve release roster, they will be processed for release each day between the hours of 1000 and 1200, and turned over to the ICE agents. The daily release roster will indicate that the inmate will be released to ICE. ICE agents will be allowed to park their transportation vehicle in the secure parking lot located in the rear of the facility and allowed into the facility to assume custody of these inmates. The pick-up times can be flexible should ICE call and communicate they are running late.

The Santa Barbara County Sheriff's Office will not honor ICE Detainers and will not hold inmates on these detainers. Only duly issued warrants as authorized by a federal judge will in all cases be honored.

CITATION RELEASE:

Upon receiving the inmate into custody, the receiving deputy will assess if the inmate is eligible for citation release. If it is determined that an inmate is eligible for citation release, the receiving deputy will place any money that has been counted into the inmate's property bag and seal it with the orange zip lock.

The receiving deputy will give the inmate's property bag and the booking paperwork to the Booking AOP and place the inmate in an appropriate holding cell. The Booking AOP or receiving deputy will put the inmate's property bag in the release property cabinet, complete the booking process in Jail Management System (JMS), and retain the paperwork. Do not send the paperwork to Custody Records.

A WANDA and California Law Enforcement Telecommunications System (CLETS) check will be completed once the booking is completed. If all checks are clear, an Inmate's Custody Record File will be created by booking staff and placed in the pending release file box located in Booking. The tab of the file folder should display the inmate's last name, first name and booking number. All booking paperwork will be placed in the file folder and placed in the file box.

A shift supervisor will review all citation releases and document their approval on the appropriate form. Once approved, Booking personnel are required to:

- 1. Complete the citation and have a deputy obtain the inmate's signature.
- 2. Enter the citation number and set a court date in JMS.
- 3. Enter the release information on all citations and <u>Penal Code</u> § 849(b) releases.

ELIGIBILITY CRITERIA FOR CITE RELEASE PER Penal Code § 853.6:

Custody Operations – Policy and Procedures Manual

CHAPTER 3 OPERATIONS	341. Release Criteria	
Page: 4 of 7	Revision Date: 1/2017	Review Date: 1/2019

Person(s) arrested for a non-violent misdemeanor charge with no outstanding in-county warrants; and

- 1. Inmates with an out of country address booked on misdemeanor charges (with the exception of the below charges) may be cite released.
- 2. Has positive identification via valid ID or via CLETS, JMS, Identix, DOJ, etc. It is not necessary to possess an actual identification document.

Without exception, a citation release is to be granted for the following:

- 1. Any out of county warrant with bail of less than \$5,000.00 (no limit on number of warrants).
- 2. Any singular local warrant of less than \$2,000.00 (no limit on number of warrants).
- 3. Persons arrested solely for public intoxication (<u>Penal Code</u> § 647(f)).

A poor or uncooperative attitude should not disqualify a subject for a citation release.

CRITERIA FOR DENYING A CITATION RELEASE:

Persons shall be denied a citation release if one or more of the following apply:

- 1. Charged with a violent misdemeanor and/or a likelihood that the crime would reoccur if the subject is released from custody;
- 2. Mental health issues with violent tendencies and/or history;
- 3. Unable to establish positive identity;
- 4. Outstanding bookable warrants or holds;
- Any of the following violations: <u>Penal Code</u> § 166(c)(1) (misdemeanor Violation of a Domestic Violence Restraining Order), 241 (and all subsections), 243 (and all subsections), 273.5, 273.6, 290(g)(1), 314 (refer to Pre-Trial Services for a citation release consideration), 417 (and all subsections), 646.9, 647.6, 12025 (and all subsections), and12031 (and all subsections).
- 6. Unable to complete the booking process (fingerprints, photo, etc.);

Custody Operations – Policy and Procedures Manual

CHAPTER 3 OPERATIONS	341. Release Criteria	
Page: 5 of 7	Revision Date: 1/2017	Review Date: 1/2019

- 7. The person is currently on felony probation, parole, or has had three (3) or more Failures to Appear (except infractions in the Vehicle Code);
- 8. Charged with driving under Driving Under the Influence (DUI) (Vehicle Code § 23152(A) or (B)) and has two (2) prior convictions for DUI in the past ten (10) years and/or a current warrant either local or out of county for DUI. The subject will also be booked on the local warrant and a request for abstract will be made to the out of county jurisdiction regardless of warrant amount; and

NOTE: If <u>Vehicle Code</u> § 23103 (misdemeanor) appears on the DMV run with an "R" noted in the disposition section, this identifies it as a suspended sentence of an original DUI charge. Convictions of <u>Vehicle Code</u> § 23103 (misdemeanor) under these circumstances will be counted toward the two priors,

9. Or at the discretion of the Jail Operations Division Commander or designee.

It is the responsibility of the on-duty Supervisor to approve or disapprove all citation releases. In the event an inmate is found to be identified as someone other (different name) than originally booked by the arresting agency, and the subject is going to be cite released the Shift Commander or Senior Custody Deputy will notify the arresting agency of the different name as soon as possible. On cases where the inmate is remaining in custody, notice should be made in a timely manner.

TIME OF RELEASE:

Inmates have a Fourteenth Amendment right to be released within a reasonable time after the reason for detention has ended. The release of those inmates should not be delayed because they do not have transportation or someone to receive them or because of darkness. Such a delay would violate the inmate's right not to be deprived of liberty without due process of law.

Therefore, inmates eligible for release should be released as promptly as is reasonable, regardless of the time of day.

RELEASE THROUGH THE PRE-TRIAL SERVICES PROGRAM:

Those persons arrested on felony charges, certain misdemeanor charges or warrants may be eligible for release through the "Own Recognizance" program, which is administered by Pre-Trial Services. The Pre-Trial Services employees interview prospective candidates for release by thoroughly conducting background investigations and record checks. If the inmate meets

Custody Operations – Policy and Procedures Manual

CHAPTER 3 OPERATIONS	341. Relea	se Criteria
Page: 6 of 7	Revision Date: 1/2017	Review Date: 1/2019

specified criteria, subjects may be released from custody with possible terms and conditions, and a promise to appear in court at a later date.

RELEASE PER PENAL CODE § 825:

If an inmate has not appeared before a magistrate in a timely manner within forty-eight (48) hours after his/her arrest (excluding Sundays and holidays) the inmate must be released pursuant to <u>Penal Code</u> § 825.

RELEASE AFTER POSTING BAIL:

When an inmate has posted bail, he/she must be processed for release as soon as possible. <u>Penal Code</u> § 1269b(g) states, "Upon posting bail, the defendant or arrested person shall be discharged from custody as to the offense on which the bail is posted."

RELEASE PER COURT ORDER:

When an inmate has been to court and has been ordered released or discharged, he should be released from custody before midnight on the day the release is ordered.

When an inmate has served their sentence as prescribed by the court, they must be released before midnight on the date of their scheduled release.

Example: If an inmate is to be released on 12/25/06, he/she must be released any time before midnight on the 25th.

POST-ARRAIGNMENT MISDEMEANOR CITATION RELEASE:

When an inmate has been issued a citation after arraignment, he/she should be released the same day before midnight.

RELEASE DUE TO OVERCROWDING:

When an inmate is being released because of the jail cap, he/she should be released before midnight the day he/she is ordered released.

RELEASE DURING HOURS OF DARKNESS:

In the event an inmate is being released during the hours of darkness and does not have a vehicle available for transportation away from the jail grounds, he/she should be advised

Santa Barbara County Sheriff's Office Custody Operations – Policy and Procedures Manual

CHAPTER 3 OPERATIONS	341. Release Criteria	
Page: 7 of 7	Revision Date: 1/2017	Review Date: 1/2019

that they may remain in the IRC lobby and/or immediately outside the lobby at the benches until daylight without risk of a trespassing charge.

CHAPTER 3 OPERATIONS	342. Foreign Nationals	
Page 1 of 2	Revision Date: 1/2017	Review Date: 1/2019
Issued By: Issued By: Issued By: Automatical Approximation of the state of the s	Issued Date:	Effective Date:
Related Orders: Lexipol § 422; Vienna Conventio	on Act	

Custody Operations – Policy and Procedures Manual

I. PURPOSE:

Foreign nationals are provided specific rights and privileges under Article 36 of the Vienna Convention on Consular Relations. It is important to ensure these individuals retain these rights even while in-custody.

II. POLICY:

Custody Operations cooperates with the United States Department of State, by reminding arresting officers (by way of a posted notice). That whenever they arrest or otherwise detain a national of any other foreign country, the Vienna Convention on Consular Relations and customary international law require that he/she must be immediately informed of their right to have his/her government notified. It is the responsibility of the arresting officer to make this notification, however; Custody personnel will ensure that notification is accomplished.

III. DEFINITIONS:

Vienna Convention on Consular Relations (VCCR): This is a 1963 multilateral treaty to codify consular practices that developed through customary international law and numerous bilateral treaties.

IV. **PROCEDURES**:

A notice to arresting officers has been posted in the receiving area of the Inmate Reception Center, advising them of their responsibility in this area. Also, a notice to arrestees has been placed in the booking holding cells of the Inmate Reception Center. A binder, containing all of the necessary phone numbers, is kept in Booking and available for use by arresting officers. All foreign nationals arrested or otherwise detained including foreign nationals in this country illegally, should be notified immediately of their right to have his/her government notified. If the foreign national's country is on the Mandatory Notification List, it is mandatory that the consulate or embassy be notified without delay. If it is not a mandatory country and notification is requested, it must be given without delay to the nearest consulate or embassy. **If the foreign national arrestee does not request the notification, the Booking Clerk is to make a notation on the person's booking sheet that no notice was requested.**

Santa Barbara County Sheriff's Office Custody Operations – Policy and Procedures Manual

CHAPTER 3 OPERATIONS	342. Foreign Nationals	
Page: 2 of 2	Revision Date: 1/2017	Review Date: 1/2019

The arresting officer should make a notation in the arrest report of all notifications made to foreign diplomatic or consular representatives.

Custody Operations – Policy and Procedures Manual

CHAPTER 3 OPERATIONS	360. Commissary	
Page 1 of 3	Revision Date: 1/2017	Review Date: 1/2019
Issued By:	Issued Date:	Effective Date:
1- thy C/ 4973		
Chief Custody Deputy		
Related Orders: PC § 4025		

I. PURPOSE:

A commissary program has been established to provide inmates the ability to purchase confectionery, postage, writing materials and toiletry items.

II. POLICY:

The commissary will be managed and administered by Inmate Services.

III. DEFINITIONS:

Vendor – Any contract service provider

Vendor employee – Anyone representing or employed by the vendor

IV. PROCEDURES:

The Programs Unit Lieutenant or designee shall oversee and monitor the vendor to ensure compliance with the terms of the contract.

Vendor employees who require access to the security areas of the facility to perform their duties shall pass a department background and complete the facility and PREA orientation scheduled by Inmate Services, prior to being granted access to the facility.

It is the responsibility of the vendor site manager to oversee vendor delivery personnel to ensure compliance with the facility's security and safety policies. When issues or deficiencies in this area are identified, the vendor site manager shall report these immediately to the Programs Unit Lieutenant.

Access to or denial of access to the security facilities is at the sole discretion of the Sheriff and may be granted or revoked at any time for any purpose.

The vendor site manager shall immediately report any incident, injury or, loss of identification card of the vendor employees to the on-duty Main Jail Operations Supervisor, who will notify

Custody Operations – Policy and Procedures Manual

CHAPTER 3 OPERATIONS	360. Commissary	
Page: 2 of 3	Revision Date: 1/2017	Review Date: 1/2019

his/her chain of command and the Programs Unit Lieutenant. All vendor employee injuries shall be handled in accordance with the Vendor Workers Compensation procedures.

All non-delivered commissary orders must be picked-up within seven (7) days of release. Released inmates must contact the commissary vendor to claim orders.

NOTE: For security purposes, all vendor employees will be escorted by custody staff during commissary delivery.

The following applies to every housing unit:

- 1. An assigned module deputy will escort the vendor and is responsible to ensure that vendor employees follow all required procedures.
- 2. All inmates shall be dressed and ready to receive commissary.
- 3. The vendor employee shall check the wristband of each inmate for proper identification before issuing their commissary.
- 4. The inmate shall verify the contents of the commissary order to ensure correctness, sign and return the commissary slip. By signing the commissary slip, the inmate verifies that the order is correct. Any inaccuracies must be immediately identified to the vendor employee. Once the inmate has accepted delivery of their order, they will return to their bunk until the commissary delivery is complete for the entire housing unit.

MAIN JAIL GENERAL POPULATION AND PROTECTIVE CUSTODY MODULES:

Main Jail module Officers shall announce commissary delivery and instruct inmates to sit on their bunks; the vendor employee shall then call each inmate by name. Once their name has been called, the inmate shall approach the bars or the door, one at a time, verify commissary, sign commissary slip and return to their bunk.

INMATE RECEPTION CENTER (IRC) MODULES:

The Reception Module Officer (RMO) shall announce commissary delivery and require the inmates to return to their cells and secure their cell doors. Once the doors are secured, the vendor employee and deputy will enter and set up in the dayrooms. The deputy will notify the IRC Control Room operator to let them know what cell door needs to be opened (only for Units 200, 300 & 400). Unit 100 inmates will only receive commissary through an open food pass slot, which will be opened by the Custody Deputy. For all other cells in the IRC, only one cell

Custody Operations – Policy and Procedures Manual

CHAPTER 3 OPERATIONS	360. Con	nmissary
Page: 3 of 3	Revision Date: 1/2017	Review Date: 1/2019

will be opened at a time. At least one deputy will be present during commissary delivery. Inmates will verify commissary, sign commissary slip and return to their bunk.

NORTHWEST MODULES:

The Northwest deputy shall announce commissary delivery and require the inmates to return to their cells and secure the cell doors. Once the doors are secured, the vendor employee will enter and set up in the dayroom. They will then notify the Northwest Control Room operator (via the intercom), and let the operator know what cell door to be open. Only one cell will be opened at a time. Inmates will verify commissary, sign commissary slip and return to their bunk.

NORTHWEST RESTRICTIVE HOUSING CELLS, MODULES, AND ALL SINGLE PERSON CELLS:

The commissary will be delivered through the food pass slots, which will be opened and closed by the deputy. Inmates will verify commissary, sign commissary clip and return to their bunk.

Custody Operations – Policy and Procedures Manual

CHAPTER 3 OPERATIONS	361. Grievance Procedures	
Page 1 of 3	Revision Date: 1/2017	Review Date: 1/2019
Issued By:	Issued Date:	Effective Date:
1- thy C/ 4973		
Chief Custody Deputy		
Related Orders: Title 15, CCR, §1073; PC § 6030; Federal Civil Rights of Institutionalized Persons Act		

I. PURPOSE:

The purpose of this policy is to provide inmates a procedure for filing grievances and appeals relating to conditions of confinement.

The Federal Civil Rights of Institutionalized Persons Act encourages grievance mechanisms, and many state courts expect that available administrative remedies be pursued before bringing the matter to the court. A functional grievance procedure can serve as an important management information tool, as well as an opportunity for inmates to voice concerns and objections.

II. POLICY:

Custody Operations shall provide inmates a procedure through which they can appeal, and have resolved, grievances relating to any conditions of confinements, included but not limited to: medical/mental health care; classification actions; disciplinary actions; program participation; telephone, mail, visiting procedures; food, clothing, and bedding.

III. DEFINITIONS:

IV. PROCEDURES:

To file a complaint, an inmate shall complete an Inmate Grievance (SH-585a) form. The module deputy will supply Inmate Grievance forms to the inmate, upon request. If more space is needed to document the complaint, an additional Inmate Grievance form will be provided.

- 1. Grievances are to be resolved at the lowest appropriate staff level. The deputy receiving the grievance will review it and attempt to resolve the issue. If the grievance is resolved, the deputy will document on the Inmate Grievance form what and how it was resolved, sign/include body number, and follow the distribution process below.
- 2. Any allegations of serious misconduct will be reported immediately to the on-duty Shift Commander or designee.

Custody Operations – Policy and Procedures Manual

CHAPTER 3 OPERATIONS	361. Grievance Procedures	
Page: 2 of 3	Revision Date: 1/2017	Review Date: 1/2019

- 3. If the issue is not resolved, the deputy will confirm that the form is filled out completely, sign (include body number) and date the grievance, and the inmate will be provided the golden copy at this time.
- 4. The remaining original copies will be forwarded to the Shift Commander.
- 5. The Shift Commander shall then do the following:
 - a. review, sign (include body number) and date the grievance;
 - b. enter the grievance information into JMS and obtain a log number;
 - c. remove the pink copy and place it in the Administrative Custody Deputy's mailbox;
 - d. and place the remaining copies in the appropriate unit's mailbox for response.
- 6. Should the Supervisor determine immediate action is necessary, it shall be the Supervisor's responsibility to ensure that the appropriate staff member, or unit, be notified without delay. In the event the Supervisor decides there is no basis for the grievance or that the problem has been resolved, the Supervisor shall respond as such on the Inmate Grievance form, in the space provided.

NOTE: Grievances pertaining to Medical and Mental Health shall be given immediate attention.

GRIEVANCE REPLY:

- 1. Once a reply has been completed, either directly on the Inmate Grievance form or using the Inmate Grievance Reply (SH-585) form, the grievance and reply will be forwarded to the appropriate Lieutenant for review.
- 2. The Lieutenant shall then do the following:
 - a. Review the Inmate Grievance and reply and if acceptable, will sign the form(s);
 - b. Place the yellow copy, along with Inmate Grievance Reply form (if attached) in the appropriate module mailbox (to be returned to the inmate); and
 - c. Place the white copy, along with the Inmate Grievance Reply Form (if attached) in the Administrative Custody Deputy's mailbox.
- 3. The Administrative Custody Deputy will log the response and forward the grievance to Custody Records for placement in the Inmate's Custody Record File.

Custody Operations – Policy and Procedures Manual

CHAPTER 3 OPERATIONS	361. Grievance Procedures	
Page: 3 of 3	Revision Date: 1/2017	Review Date: 1/2019

APPEAL PROCESS:

- 1. If the inmate is not satisfied with the reply, he/she may appeal the reply, using another Inmate Grievance form (a new log number will be generated and original log number will be referenced at appeal checkbox), via the chain of command in the following order:
 - a. Sergeant;
 - b. Lieutenant;
 - c. Appropriate Division Commander;
 - d. and Chief Deputy.
- 2. The reviewing authority will reply to the appeal and process it accordingly.
- 3. This policy requires written responses including reasons for denial at each level of review.
- 4. All attempts should be made to reply to grievances and appeal within fifteen (15) days from the date of receipt. Should a response be delayed, the inmate will be informed of the delay in writing (by the author of the response/appeal) and provided with the anticipated response date.
- 5. All grievances will be responded to, regardless of custody status.

GRIEVANCE SYSTEM ABUSE:

At times, an inmate may submit an excessive amount of grievances in an attempt to paralyze the administration. Grievances determined to be "frivolous" and identified as not pertaining to a valid complaint will be marked as "reviewed by:" and filed in the Inmate's Custody Record File. It is important to document the reasons that a grievance has been considered frivolous.

NOTE: All grievances related to health and safety will be responded to, regardless of the quantity submitted.

Grievance Tracking:

The Resource Sergeant or designee will complete a quarterly review of outstanding grievances which have not been responded to and ensure that responses are provided to each of the grievances.

CHAPTER 3 OPERATIONS	362. Inmate Clothing and Personal Hygiene	
Page 1 of 3	Revision Date: 2/2019	Review Date: 1/2020
Issued By:	Issued Date:	Effective Date:
1- thy 1/4973		
Chief Custody Deputy		
Related Orders: Title 15, CCR § 1260 - 1272; IMQ #325		

Custody Operations – Policy and Procedures Manual

I. PURPOSE:

The purpose of this policy is to establish standards and procedures to provide inmates the required clothing, bedding and hygiene items.

II. POLICY:

Custody Operations shall ensure all inmates are afforded the opportunity to maintain personal hygiene while in custody. Necessary items such as a comb, toothbrush, toothpaste, soap, toilet tissue, sanitary napkins, tampons and razors shall be initially provided. All inmates will have access to showers and will be provided clean clothing, bedding and linen.

III. DEFINITIONS:

Hygiene Kit – include a toothbrush, toothpaste, comb and soap.

Standard Issue – Two (2) pair of clean socks, footwear, two (2) sets of clean undergarments, one (1) set of clean outer garments

Standard Issue Bedding – Serviceable mattress, one (1) clean mattress cover or sheet, one (1) clean towel and two (2) clean blankets.

Welfare Pack – include a disposable razor, comb, toothpaste, toothbrush, bar of soap, four (4) pieces of writing paper and two (2) postage paid envelopes.

IV. PROCEDURES:

The following procedures shall be followed regarding the issuance and/or possession of inmate clothing, bedding and personal care items within jail facilities:

1. Inmates detained over twenty-four (24) hours shall receive a hygiene kit, toilet tissue, standard issue clothing and bedding. Female inmates will be issued sanitary napkins or tampons as needed or requested.

Custody Operations – Policy and Procedures Manual

CHAPTER 3 OPERATIONS		hing and Personal iene
Page: 2 of 3	Revision Date: 2/2019	Review Date: 1/2020

- 2. Disposable razors are available through the commissary for inmates who wish to order them.
- 3. Indigent inmates may obtain a welfare pack from commissary. Should the inmate's indigent status change while incarcerated, the cost of the welfare pack will be recovered from the Inmate's Trust Account.

The Jail Operations Division Commander or designee will resolve any questions concerning the issuance or retention of personal care items within the confines of the facility.

HAIRCUT PROCEDURES:

- 1. Housing units will be issued electric hair clippers by the module deputy. A spray bottle of disinfectant will be issued with each set of hair clippers. It will be the inmate's responsibility to disinfect the clippers prior to each use.
- 2. The hair clippers and the disinfectant will be picked up by the module deputy when a housing unit is finished with them. Disinfectant will be kept with the clippers in the module office when not in use.
- 3. The module deputy will coordinate the use of Inmate Workers, to cut the hair of segregated inmates, based upon recommendations by the Classification Unit.

BEDDING, LINEN AND CLOTHING ISSUE AND EXCHANGE:

If it appears that the inmate will not be released from custody, the inmate shall receive the standard issue clothing and bedding:

- 1. Issued clothing will be reasonably fitted, durable, easily laundered, and kept in good repair.
- 2. Standard issued bedding and clothing shall be exchanged once a week; however, blankets shall be exchanged once per month or more often when necessary. Those inmates on work crews will be permitted more frequent exchanges of clothing as needed.

LAUNDERING OF LINEN AND CLOTHING:

Clothing and linen items that have been collected from inmates shall be laundered prior to being distributed to another inmate. The Main Jail will utilize inmate workers, if available, to launder

Custody Operations – Policy and Procedures Manual

CHAPTER 3	362. Inmate Clothing and Personal	
OPERATIONS	Hygiene	
Page: 3 of 3	Revision Date: 2/2019	Review Date: 1/2020

inmate clothing and linen on a scheduled basis to accommodate the clothing and linen needs of the inmate population.

Laundering of contagious clothing and/or linen:

Inmates who are identified by medical staff as having a contagious or communicable disease that may be spread through clothing or linen (ex: scabies, staph infections, etc.) will have their clothing, jail issued sandals and linen collected and placed separately in a designated impervious yellow laundry bag (indicating contagious linen may be enclosed) or sealed plastic bag marked "infectious" and returned to laundry. Laundry workers will launder items marked as "infectious" on the hottest washer and dryer settings (sandals are not machine dried) separately from other clothing and linen to prevent cross-contamination.

SHOWERS:

- 1. Inmates who are issued jail clothing shall be permitted to shower prior to dressing. Showers are provided in the dress-in and dress-out areas.
- 2. General population housing units have showers in the dayrooms. Inmates housed in these areas may shower any time unless housing restrictions exists.
- 3. Most inmates housed in single cells and/or Restrictive Housing cells must be escorted to the shower. These inmates will have the opportunity to shower at least once every forty-eight (48) hours. Additional showers may be offered when needed for health or hygiene purposes.

Custody	Operations –	Policy	and	Procedures	Manual
---------	--------------	--------	-----	------------	--------

CHAPTER 3 OPERATIONS	363. Inmate Discipline		
Page 1 of 8	Revision Date: 1/2017	Review Date: 1/2019	
Issued By:	Issued Date:	Effective Date:	
135ded by. 14973	issued bute.	Encelive Dute.	
Chief Custody Deputy			
Related Orders: Title 15, CCR § 1080, 1081, 1082, 1083, 1084, 1265 and 1247; PC § 4001, 4002 and 4019; The United States Constitution, 8 th ; Title 24, Section 2-470A.2.6 and 2.7 CCR			

I. PURPOSE:

The purpose of this policy is to establish rules and disciplinary penalties to guide inmate conduct. Such rules and disciplinary penalties are stated simply and affirmatively. A copy of the Jail Orientation Handbook is issued to each inmate at the time he/she is dressed into jail clothing. The Jail Orientation Handbook are available in both the English and Spanish language. For inmates who are unable to read and for persons with disabilities, Jail Orientation Handbook are presented over the jail video system on a daily basis. The discipline process is an administrative, not a judicial, process.

II. POLICY:

Minor acts of non-conformance or minor violations of Jail Orientation Handbook may be handled informally by any staff member through counseling or advising the inmate of expected conduct, assignment to extra work detail, or removal from a work assignment without loss of work time credit. In addition, temporary loss of privileges such as, but not limited to, access to television, visits and commissary may be considered minor acts of discipline if such acts are accompanied by written documentation, and due process in the form of an Inmate Disciplinary Report (IDR).

Major violations or repetitive minor acts of non-conformance or repetitive minor violations of Jail Orientation Handbook shall be reported in writing by the staff member observing the act and submitted to the On-Duty Supervisor. The inmate shall be informed of the charges in writing. The consequences of the major violations may include, but are not limited to, loss of good time/work time, placement in disciplinary restrictive housing, disciplinary diet, or loss of privileges such as visits and commissary. These acts of discipline shall be accompanied by written documentation, and due process in the form of an Inmate disciplinary Report (IDR).

III. DEFINITIONS:

DUE PROCESS - Allowing a person an opportunity to be heard, and a decision made by a neutral decision maker.

Custody Operations – Policy and Procedures Manual

CHAPTER 3 OPERATIONS	363. Inmate Discipline	
Page: 2 of 8	Revision Date: 1/2017	Review Date: 1/2019

IV. PROCEDURES:

- 1. Reportable violations of Jail Orientation Handbook or minor acts of non-conformance shall be documented on an Inmate Disciplinary Report (IDR) and entered in the Jail Management System (JMS) by the deputy or staff member observing the act. This deputy will be responsible for informing the inmate of the violations. IDRs are also used to document minor medical incidents.
 - a. If the violation being investigated amounts to a crime, punishable by law in a separate action prosecuted by the District Attorney (a separate offense report must be written), the inmate must be admonished of his/her Miranda rights prior to any questioning
 - b. If the inmate waives his/her Miranda rights, statements can be used in both the criminal case, and the administrative IDR investigation.
 - c. If, after being advised of his/her Miranda rights, the inmate chooses to remain silent, or desires attorney representation, the questioning must cease, and no statement may be solicited from the inmate for either the criminal or the administrative IDR investigation. In instances such as these, the IDR Board may delay the hearing until the criminal process has been completed.
 - d. If the violation is minor in nature, where it is decided no crime occurred, then the inmate may be questioned for the administrative IDR investigation without being advised of his/her Miranda rights.
 - e. The reporting deputy will document previous disciplinary actions against the inmate in the IDR.
- 2. The On-Duty Supervisor will review and process completed IDRs on a daily basis. The IDR Board will be comprised of two (2) impartial deputies, of which one should be a Senior Custody Deputy or designee.
- 3. An IDR Board shall be conducted no sooner than twenty-four (24) hours, but no later than seventy-two (72) hours after an inmate has been informed of the charge(s) in writing. An inmate may waive the initial twenty-four (24) hour waiting period. This must be documented on the IDR form and initialed by the inmate.
- 4. An inmate may refuse to sign an IDR form and/or waive the right to appear before an IDR Board. In this case, a supervisor must verify the inmate's waiver after the twenty-four (24) hour initial waiting period has expired, but before the IDR is finally processed. The supervisor will document this on the IDR form.

Custody Operations – Policy and Procedures Manual

CHAPTER 3 OPERATIONS	363. Inmate Discipline	
Page: 3 of 8	Revision Date: 1/2017	Review Date: 1/2019

- 5. An inmate may request that the IDR Board speak to witness(s) regarding the alleged rule(s) violation. This request shall be honored. The witness(s) may refuse to talk to the Board.
- 6. Once the IDR Board has heard the evidence and discussed the case, a decision of guilt or innocence will be decided, identifying the reason or evidence used to reach that decision.
 - a. Inmate discipline is an administrative proceeding, not a judicial process. The weight and quality of evidence in an IDR Board setting is not as strict as that required in a criminal charge. Additional consideration must be given to the deputy's statement. If, however, there is a substantial doubt left in the mind of the IDR Board as to the deputy's statement, the IDR Board should contact the deputy who wrote the IDR and any other deputy witness to the incident for clarification before making a final decision.
 - b. The IDR is then forwarded to the on-duty Supervisor who will review the inmate's previous discipline history and recommend suitable punishment, and enter his/her recommendation in JMS and on the IDR form. The IDR is then forwarded to the Operations Lieutenant for review and entered in JMS with final recommendation. The original copy of the IDR is forwarded to the Classification Unit and scanned in the Inmate's JMS File and a copy of the final disposition is returned to the inmate.

FORMS OF DISCIPLINE:

The degree of punitive action taken shall be directly related to the severity of the Jail Rule violation. Acceptable forms of discipline shall consist of but are not limited to:

- 1. Loss of privileges;
- 2. Extra work detail;
- 3. Removal from work detail;
- 4. Loss of good time credits (sentenced inmates only);
- 5. Stop accumulation of work time credits (sentenced inmates only);
- 6. Disciplinary restrictive housing; and
- 7. Disciplinary diet.

Custody Operations – Policy and Procedures Manual

CHAPTER 3 OPERATIONS	363. Inmate Discipline	
Page: 4 of 8	Revision Date: 1/2017	Review Date: 1/2019

LIMITATIONS OF DISCIPLINARY ACTION:

- 1. No inmate shall be held in disciplinary restrictive housing for a period longer than ten (10) consecutive days without a finding on a new charge of violation of Jail Orientation Handbook. An inmate may serve up to thirty (30) days consecutively for separate findings on different violations. Restrictive housing beyond thirty (30) days requires a review by the Jail Operations Division Commander, which shall include consultation with medical/mental health staff, and continue every ten (10) days thereafter until the disciplinary status ends.
- 2. The disciplinary isolation cells shall have the minimum furnishings and space specified in Title 24, California Code of Regulations. Occupants shall be issued clothing and bedding, except those inmates who engage in the destruction of bedding and clothing. The decision to deprive inmates of such articles shall be reviewed by the Jail Operations Division Commander or designee during each twenty-four (24) hour period and noted in JMS.
- 3. <u>Inmate discipline is determined only by jail staff.</u>
- 4. In no case shall a "safety cell" or any restraint device be used for disciplinary purposes.
- 5. No inmate shall be deprived of the implements necessary to maintain an acceptable level of personal hygiene.
- 6. Food shall not be withheld from the inmate as a disciplinary measure.
- 7. Correspondence privileges shall not be withheld, except in cases where the inmate has violated correspondence regulations, in which case correspondence may be suspended for no longer than seventy-two (72) hours without the approval of the Jail Operations Division Commander or designee.
- 8. In no case shall access to courts, a holder of public office, California Department of Corrections and Rehabilitation, and legal counsel be suspended as a disciplinary measure.
- 9. The disciplinary isolation diet described in Title 15, <u>California Code of Regulations</u> § 1247 shall only be utilized for major violations of Jail Orientation Handbook.

Custody Operations – Policy and Procedures Manual

CHAPTER 3 OPERATIONS	363. Inmate Discipline	
Page: 5 of 8	Revision Date: 1/2017	Review Date: 1/2019

FORMS OF DISCIPLINE - DEFINED.

- 1. Stopping Work Time: Before an inmate's work time can be stopped, the inmate's custody status must be reviewed. Unless an inmate is fully sentenced, work time cannot be stopped and good time cannot be taken.
- 2. Extra Duty Guidelines for inmate workers (Main Jail) and Medium Security Facility (MSF) inmates only:
 - a. The extra duty will also be documented in JMS, with the date and time of the violation.
 - b. All additional work assigned as a form of discipline will be reviewed and approved by a supervisor prior to being imposed.

DISCIPLINARY ISOLATION PROCEDURES:

Disciplinary Isolation and Disciplinary Isolation WITH DIET are two (2) separate and distinctly different levels of discipline.

A disciplinary diet is a separate form of punishment and must be administered separately from other forms of punishment. Disciplinary isolation and disciplinary diet will only be used as a form of punishment for serious Jail Rule violation(s), violent activity, or after repetitive misconduct that has not been corrected by lesser means. Disciplinary diet and disciplinary isolation are not a single form of punishment but two separate disciplinary tools.

The Classification Unit Sergeant will ensure the inmate is medically cleared prior to placement on a disciplinary diet.

- 1. Inmates on a disciplinary diet shall receive two (2) disciplinary diet meals per day consisting of meatloaf with two (2) slices of bread and at least one (1) quart of drinking water if the cell does not have water supply. Such a diet shall be served twice in each twenty-four (24) hour period. The disciplinary diet shall not continue for longer than seventy-two (72) hours without written approval of the Operations Lieutenant. The disciplinary diet status of any inmate, who has been re-housed to an observation cell, due to the deterioration of medical or mental health status, will be suspended. This diet plan may be modified for medical reasons. This is the discipline diet sequence:
 - a. For the first three (3) days/seventy-two (72) hour period, the inmate will receive a disciplinary diet.
 - b. On the fourth (4) day, next twenty-four (24) hour period, the inmate will receive standard in-cell meals.

Custody Operations – Policy and Procedures Manual

CHAPTER 3 OPERATIONS	363. Inmate Discipline	
Page: 6 of 8	Revision Date: 1/2017	Review Date: 1/2019

- c. On the fifth (5), sixth (6) and seventh (7) days, the inmate will receive a disciplinary diet.
- d. On the eighth (8) day, the inmate will receive standard in-cell meals.
- e. On the ninth (9) and tenth (10) days, the inmate will receive a disciplinary diet. On the morning of the tenth (10) day, the inmate is to be evaluated by medical staff.
- 2. The following guidelines apply to any cell when it is designated for disciplinary separation purposes.
 - a. Disciplinary separation inmates will be dressed in a standard jail jumpsuit.
 - b. Inmates shall not be deprived of clothing and bedding during any portion of the day. **EXCEPTION:** Those inmates who engage in the destruction of bedding and clothing may be deprived of such articles as specified in the California Minimum Jail Standards. The decision to deprive inmates of such articles shall be reviewed by the Jail Operations Division Commander or designee during each twenty-four (24) hour period.
 - c. When an inmate is placed in disciplinary separation, the Classification Unit staff will prepare a form. This form specifies the housing location, inmate's name and booking number, date and time placed in separation, number of days an inmate is to be disciplinary separated, date and time out. There is a place on the form to make note of the required physical checks by medical staff. The form is to be kept in the appropriate module deputy, depending upon the cell utilized.
 - d. Inmates placed on disciplinary separation shall be checked during module checks.
 - i. When practical, the disciplined inmate shall receive a documented verbal visit by the on-duty Supervisor or designee, during each shift.
 - ii. An inmate placed in disciplinary separation shall be examined by medical staff once every twenty-four (24) hours. This check will be recorded on Disciplinary Diet form.
 - e. Disciplined inmates shall be given the opportunity to shower once every other day. Refusals will be noted on the Disciplinary Diet Log and in JMS.
 - f. Inmates are allowed limited personal property while on disciplinary isolation status. When an inmate is housed in disciplinary separation, the module deputy shall store the inmate's blue property box and all property not allowed while on disciplinary separation status. The location where the box is stored shall be noted in JMS. The deputy will provide the inmate with a property box containing items that are allowed.

Custody Operations – Policy and Procedures Manual

CHAPTER 3 OPERATIONS	363. Inmate Discipline	
Page: 7 of 8	Revision Date: 1/2017	Review Date: 1/2019

- g. The inmate shall be allowed to keep certain personal hygiene items. Authorized items are toothbrush, toothpaste, and soap. A razor, only when authorized by a Supervisor.
- h. Correspondence privileges shall not be withheld except in cases where the inmate has violated correspondence regulations. Correspondence privileges may not be suspended for longer than seventy-two (72) hours without the review of the Operations Lieutenant.
- i. Commissary items are prohibited at all times during isolation confinement. Books and publications are also prohibited. **EXCEPTION:** Approved religious texts can be retained in the inmate's cell while on disciplinary isolation.
- j. If an inmate is serving more than ten (10) days in disciplinary isolation, for separate disciplinary findings, the periods of disciplinary status shall include a minimum of three (3) days non-discipline time between the sentences. During this three (3) day period, at least one documented yard time will be made available to the inmate.
- k. Inmates on disciplinary separation status will not have access to yard or visitation while in disciplinary separation, except during the above break period. Likewise, access to the telephone will not be granted to inmates while on disciplinary separation. Access to courts and legal counsel will be allowed with a written request from the inmate. At no time will access to courts and legal counsel be denied for disciplinary measure.

REMOVAL FROM ALTERNATIVE SENTENCING PROGRAM:

If a person on the Alternative Sentencing program is removed and returned to custody, the returning deputy will write an IDR. These IDRs will be handled in the same manner as a regular IDR, with the same limitations imposed.

MALE AND FEMALES IN MSF:

MSF inmates are subject to the same rules of discipline that apply to Main Jail inmates, plus those associated with the MSF. All new MSF inmates are briefed on these rules by staff and given copies in both English and Spanish.

When a rule is violated, the MSF inmate may be given a verbal warning, additional work detail or an IDR. All rule violations are noted in JMS. A MSF inmate may be removed based on the severity of a single rule violation, or an accumulation of five (5) IDR's. Removal from the MSF for any rule violation is in addition to any discipline that might be imposed by the IDR Board.

Custody Operations – Policy and Procedures Manual

CHAPTER 3 OPERATIONS	363. Inmate Discipline	
Page: 8 of 8	Revision Date: 1/2017	Review Date: 1/2019

When it becomes necessary for a deputy to give a verbal warning to a MSF inmate, for a violation occurring outside the MSF, the deputy should advise the desk deputy at the MSF so that the warning can be entered in JMS. If an IDR is written, a copy will be sent to the MSF.

As a reminder, when an MSF inmate is removed from that housing area due to an IDR, and is found not guilty by the IDR Board, the inmate may be returned to the MSF.

Custody Operations – Policy and Procedures Manual

CHAPTER 3 OPERATIONS	364. Inmate Visitation		
Page 1 of 3	Revision Date: 1/2017	Review Date: 1/2019	
Issued By:	Issued Date:	Effective Date:	
1- thy C/ 4973			
Chief Custody Deputy			
Related Orders: Title 15, CCR § 1062; PC § 4571; P&P § 322			

I. PURPOSE:

The purpose of this policy is to ensure inmate visiting shall be provided for as many visits and visitors as facility schedules, space, and number of personnel will allow. The benefits of an appropriate visiting policy include: reduced tension; a healthy emotional climate in the jail; developing and maintaining family relationships; and improved inmate and staff morale.

II. POLICY:

All inmates shall be allowed no fewer than two (2) visits totaling at least one (1) hour per inmate each week.

III. DEFINITIONS:

IV. **PROCEDURES**:

Visiting hours have been established for all inmates in all Santa Barbara County Jail facilities. Visitation information is included with the Inmate Orientation material provided in both English and Spanish languages at dress-in. The visiting hours and rules for visitation are posted in the lobby of the Main Jail. Inmates shall be allowed two personal visits, totaling a minimum of one (1) hour per week. Special visits and/or contact visits are not allowed without permission of the Jail Operations Division Commander or designee. Visits may be denied to inmates to further legitimate jail interests, such as discipline, security, safety, and order.

Identifying information for persons requesting to visit inmates housed in the Santa Barbara County Jail System shall be provided. This information, provided by the inmate and included on the Santa Barbara County Jail Visitors List Request, is not limited to: names, Dates of Birth, street addresses, and Relationship to Inmate. Inmates are limited to two (2) visitors per scheduled visitation day. Children will be counted toward the authorized total of two (2).

Visitors (for Main Jail Inmates) must complete and turn in at the Main Jail Lobby, the Jail Visitation Pass form which includes the name of the inmate, number of children, Visitor's

Custody Operations – Policy and Procedures Manual

CHAPTER 3 OPERATIONS	364. Inmate Visitation	
Page: 2 of 3	Revision Date: 1/2017	Review Date: 1/2019

Name, Visitor's Picture ID #, Visitor's Address, City, State and the current date. Sheriff staff will verify the information, in JMS, provided on the slip, write down the housing location and assign a visitation booth number. One copy of the form will be provided to the module officer and the original will be provided to the visitor.

PERSONAL VISITOR RULES:

- 1. All persons wishing entry to jail facilities to visit shall provide a valid picture identification at the time of registration.
 - a. Acceptable forms of identification include, but are not limited to:
 - i. Driver's license
 - ii. DMV identification card
 - iii. Military or U.S. Government identification card
 - iv. Identification issued by the Immigration and Naturalization Service
 - v. Valid Passport
 - vi. Other forms of government issued identification, at the discretion of the On-Duty Supervisor.
- 2. Visitation for the children of inmates should be recognized as a privilege of major importance.
 - a. All persons under the age of eighteen (18) are considered children.
 - b. Children under the age of eighteen (18) must be accompanied by a visiting adult and must be supervised at all times. The care and control of children is the sole responsibility of the visiting adult. If a child causes a disturbance, or becomes a nuisance to others, the responsible adult will be instructed to remove the child from the visitation area.
 - c. Children under the age of eighteen (18) shall not be left unattended in parked vehicles or on the jail facility premises
 - d. All Main Jail visitors must include the number of children on the Jail Visitation Pass.
- 3. Visitors entering the jail facilities must be appropriately attired in modest clothing. Examples of inappropriate clothing include, but are not limited to:
 - a. Sheer, see-through, tank-tops, or strapless clothing;
 - b. Midriff baring tops, or tops with low necklines;
 - c. Clothing that exposes the breast, genitalia, or buttocks area;
 - d. Clothing that is excessively tight, or shorts, skirts, or dresses that are excessively short;
 - e. Clothing that may be considered offensive, such as gang related items; clothing exposing prison or gang related tattoos; and
 - f. Shirts and shoes must be worn at all times.

Custody Operations – Policy and Procedures Manual

CHAPTER 3 OPERATIONS	364. Inmat	e Visitation
Page: 3 of 3	Revision Date: 1/2017	Review Date: 1/2019

Any visitor wearing a style of attire deemed inappropriate or immodest by the Shift Commander or designee will not be admitted.

Persons who have been in custody in the Santa Barbara County Jail within the last six (6) months, prior to the date of the visit, or those on felony probation will not be allowed to visit. Persons who have been committed to, and served time in, State Prison shall be subject to the restrictions of <u>Penal Code</u> § 4571.

Any visitor who fails to follow facility rules or regulations, or who is in violation of state or federal law, or who causes a disturbance may be removed from visitation or may have their visitation privileges revoked. Facility visitation revocations due to failure to follow facility rules or regulations, violating state or federal law or causing a disturbance may result in a temporary ban of visitation privileges for an individual not exceeding six (6) months. All temporary visitation bans must be approved by an Operations Lieutenant, or designee. A list of all temporarily banned visitors will be maintained near the visitation check-in area and will include the date of the incident(s), the end date of the restriction and the Lieutenants or designees signature authorizing the temporary visitation ban.

Custody Operations – Policy and Procedures Manual

CHAPTER 3 OPERATIONS	365. Inmate Education	
Page 1 of 2	Revision Date: 1/2017	Review Date: 1/2019
Issued By:	Issued Date:	Effective Date:
1- thy C/ 4973		
Chief Custody Deputy		
Related Orders: Title 15, CCR § 1061; PC § 4025 and 4018.5		

I. PURPOSE:

By providing inmates a method of continuing education, it keeps their minds focused on a positive future and thereby assists them when returning to the community.

Inmate education includes academic education as well as vocational training. Vocational training can be included as an academic portion of inmate industry; private vendors may also develop a vocational training in a jail setting.

The Santa Barbara County Sheriff's Office may contract with or enter into a memorandum of understanding with individuals or entities to provide educational or vocational training to inmates.

II. POLICY:

Custody Operations shall provide an Inmate Education Program, which offers voluntary academic and/or vocational training to both pre-trial and sentenced inmates. Reasonable criteria for eligibility shall be established and an inmate may be excluded or removed from any class based on security concerns or failure to abide by Jail Rules and regulations.

III. DEFINITIONS:

IV. PROCEDURES:

Education programs are under the direction of Inmate Services. Various academic classes may be offered. Vocational opportunities may occur when inmates request placement, or are assigned to various work crews. Programs may be offered and may include computer skills development and a variety of treatment and reentry/behavioral programming. Scheduled class days and times are based upon the housing areas. To facilitate the orderly operation of the facilities, a class roster is distributed daily, and the education/program calendar is distributed to each housing unit on a monthly basis.

Interested inmates must submit a request to Inmate Services. Classes are comprised of inmates from various housing units. Once the inmate has been approved for attendance, they are either placed into the class or placed on a waiting list.

Custody Operations – Policy and Procedures Manual

CHAPTER 3 OPERATIONS	365. Inmate Education	
Page: 2 of 2	Revision Date: 1/2017	Review Date: 1/2019

Attendance to classes is a privilege and once enrolled, any disruption, and/or refusal to attend a class will result in an automatic thirty (30) day suspension from participation in all programs.

Classes are held in designated classrooms. Movement of inmates to the classroom, in the Main Jail, will be conducted by the assigned Classroom Security Deputy. The Classroom Security Deputy will remain in the classroom for the majority of the time.

The Programs Unit Lieutenant or designee shall ensure that all instructors pass a department background and complete the facility and PREA orientation scheduled by Inmate Services, prior to being granted access to the facility.

Custody Operations – Policy and Procedures Manual

CHAPTER 3 OPERATIONS	366. Inmate Orientation	
Page 1 of 1	Revision Date: 1/2017	Review Date: 1/2019
Issued By:	Issued Date:	Effective Date:
1- thy C/ 4973		
Chief Custody Deputy		
Related Orders: Title 15, CCR § 1069		

I. PURPOSE:

The purpose of this policy is to provide inmates with information and guidance during their incarceration. The Jail Rules are directive in nature and are intended for orientation, general information, and expected behavior.

II. POLICY:

Custody Operations shall provide every inmate housed in the jail facilities with a copy of the Inmate Orientation Handbook. The information is available and provided in both English and Spanish languages. The material will be supplied to the inmate, when dressed in jail clothing, and are provided for their information and guidance during their incarceration.

The inmate orientation program will include, but not be limited to, the following:

- 1. Rights and Responsibilities
- 2. General Rules
- 3. Disciplinary Procedures
- 4. Services Programs
- 5. Alternative Sentencing Bureau (ASB)
- 6. Health Services

III. DEFINITIONS:

IV. **PROCEDURES**:

Each inmate shall receive a copy of the Inmate Orientation Handbook at the time they are provided with initial jail clothing, and upon request. Inmates are expected to maintain possession of their assigned Inmate Orientation Handbook and return that handbook prior to release from custody.

Custody Operations – Policy and Procedures Manual

CHAPTER 3 OPERATIONS	367. Inmate Recreation	
Page 1 of 1	Revision Date: 1/2017	Review Date: 1/2019
Issued By:	Issued Date:	Effective Date:
1- th C/ 4973		
Chief Custody Deputy		
Related Orders: Title 15, CCR § 1065; PC § 1208 and 6030		

I. PURPOSE:

Provide inmates with mandated recreational program.

II. POLICY:

Custody Operations shall provide inmates with an exercise and recreation program, in an area designed for recreation, which allows a minimum of three (3) hours of such activity distributed over a period of seven (7) days.

III. DEFINITIONS:

IV. PROCEDURES:

Inmates will be provided access to yards and/or dayrooms as determined by housing location and schedule. Refusals by inmates in Restrictive Housing shall be documented on the corresponding activity log.

Inmates housed in the East, West and Male Basement Modules will utilize the Main Jail yard. Inmates housed in other sections will use designated yards for that module. Inmates will be fully clothed while in the yard, with the following exceptions: Male inmates may remove shirts while in the Main Jail yard; Female inmates must wear a bra and T-shirt while in the exercise yard.

Any general population inmate refusing to go to the yard will be placed in a holding cell for the duration of the recreation time. A notation of the refusal will be entered on the Module Activity Log and in JMS. This practice is in place to eliminate the potential of property theft by inmates housed in the same housing unit.

Deputies shall perform safety checks of dayrooms and yards prior to and after inmate use to deter the passing of contraband and to inspect the yard for facility safety concerns.

Custody Operations – Policy and Procedures Manual

CHAPTER 3 OPERATIONS	368. Library Services	
Page 1 of 2	Revision Date: 1/2017	Review Date: 1/2019
Issued By:	Issued Date:	Effective Date:
1- thy C/4973		
Chief Custody Deputy		
Related Orders: Title 15, CCR § 1064		

I. PURPOSE:

Appropriate library services designed to meet inmate needs do much to relieve tension in an institution and could aid in preparing inmates to return to the community.

II. POLICY:

All inmates will be provided reasonable access to library books and reading materials.

III. DEFINITIONS:

IV. PROCEDURES:

RECREATIONAL LIBRARY MATERIALS:

The recreational library is maintained by Inmate Services. Books are provided in English, Spanish, and Braille. Inmate Services staff and/or designee is responsible for distribution of recreational books to the inmate population.

Books are distributed as often as practical, but not less than once a month, to the Main Jail inmate population. Each inmate is allowed to choose no more than two (2) books from the book cart. Inmates are required to return both books prior to being given the opportunity to receive two (2) new books from the cart.

The Medium Security Facilities will be provided with a supply of books that will be refreshed at least monthly.

Inmate Services staff and/or designee is responsible for checking each book for contraband, damage, prior to distribution to the inmate population.

The Shift Commander shall be notified immediately should serious contraband be found. Serious contraband includes items that can be used as a weapon, drugs, and drug related paraphernalia. Donated books must go through the Inmate Services Library prior to being distributed to inmates. All books returned will not be allowed to be checked out during that pass.

Custody Operations – Policy and Procedures Manual

CHAPTER 3 OPERATIONS	368. Librai	y Services
Page: 2 of 2	Revision Date: 1/2017	Review Date: 1/2019

Newspapers are distributed daily to inmates housed in all the facilities.

LEGAL RESEARCH SERVICES

Legal Services – All inmates are allowed one (1) legal research request each month. Each request may contain up to five (5) separate legal items. There is no limit on legal research requests for inmates deemed pro per by the court.

Custody Operations – Policy and Procedures Manual

CHAPTER 3 OPERATIONS	369. Inmate Mail Guidelines	
Page 1 of 6	Revision Date:	Review Date:
	1/2017	1/2019
Issued By:	Issued Date:	Effective Date:
1- til C/ 4973		
Chief Custody Deputy		
Related Orders: Title 16, CCR § 1063, 1066 and 2601	1068; US Constitution 1 st	Amendments; PC §

I. PURPOSE:

The purpose of this policy is to establish guidelines for the reception, screening, and delivery of mail addressed to and from inmates in the jail facilities. Allowing inmates to exercise their rights by corresponding with family, friends, attorneys or others without jeopardizing the safety or security of the jail facility is desirable, encouraged, and an important part of the reentry process.

II. POLICY:

Custody Operations will accept, process and deliver inmate mail, except for purposes of safety, security, maintaining order, or other legitimate penological interests.

The Jail Operations Division Commander or designee reserves the right to limit the number of mail items an inmate is permitted to have in their cell, due to fire and life safety considerations.

III. DEFINITIONS:

Inmate mail – Allowable inmate mail includes letters or photographs in envelopes, postcards, or greeting cards properly addressed to the inmate.

Outgoing mail – Inmates are allowed to mail letters in envelopes, postcards, or greeting cards purchased through commissary, or letters in envelopes or in legal mail envelopes provided by the inmate's legal counsel or the courts.

Privileged mail – Privileged mail is legal mail received from any county, state or federal court, or any member of the State or Federal Bar (or verified legal staff members), holder of public office, and the Board of State and Community Corrections (BSCC). Inmates may also confidentially correspond with a Jail Lieutenant, the Jail Operations Division Commander, Chief Deputy, Undersheriff or Sheriff. Mail from private attorneys must properly identify the involved attorney's name and title on the outside of the envelope. All privileged mail must be clearly marked "PRIVILEGED" on the outside of the envelope.

Mail Cover – The process of collecting, reading, copying, distributing, and/or retaining the incoming and outgoing mail of a specific inmate for investigative purposes.

Custody Operations – Policy and Procedures Manual

CHAPTER 3 OPERATIONS	369. Inmate Mail Guidelines	
Page: 2 of 6	Revision Date: 1/2017	Review Date: 1/2019

IV. PROCEDURES:

PROCESSING U.S. MAIL:

1. All outgoing and incoming mail will be opened and inspected by deputies. Outgoing mail must be given to the module deputy unsealed. This correspondence may include letters in envelopes, postcards, greeting cards purchased through commissary.

INCOMING U.S. MAIL:

- 1. All incoming correspondence must meet U.S. Postal Services requirements and be delivered through the U.S. Mail.
 - a. Any correspondence delivered by the U.S. Mail will be accepted into the jail facility, unless deemed contraband as stated in the "REJECTION OF INMATE MAIL" section.
- 2. All incoming mail must be properly addressed with the inmate's name, County CID, and be mailed to: 4436 Calle Real, Santa Barbara, CA 93110.
- 3. There is no limit to the amount of mail an inmate may receive. However, if the amount of mail in an inmate's cell is excessive and poses a fire hazard, it may be placed into the inmate's property or mailed out at the inmate's expense.
- 4. Inmate mail may be read by a deputy or jail staff when there is a valid security reason.
- 5. All incoming U.S. mail that is addressed to an inmate shall be opened by a Custody Deputy and inspected for contraband, cash, checks, or money orders. Items identified as contraband and/or security concerns are listed in the "REJECTION OF INMATE MAIL" section of this policy.
- 6. Incoming mail may take several days to process and deliver to inmates. Incoming mail that has been approved will be delivered to the inmate.

PHOTOGRAPHS:

- 1. A maximum of five (5) photographs may be mailed to inmates. The inmate's name and County ID must be written on the back of each photograph. Nothing else is to be written on the photographs.
- 2. Photographs must adhere to the following guidelines, which include, but are not limited to:

Custody Operations – Policy and Procedures Manual

CHAPTER 3 OPERATIONS	369. Inmate M	Iail Guidelines
Page: 3 of 6	Revision Date: 1/2017	Review Date: 1/2019

- a. Polaroid photographs or photos larger than 4"x6" are not allowed. Currently there is no limit on the amount of photographs inmates are allowed to possess (unless it poses a fire hazard).
- b. Photographs or pictures that are sexually explicit or depict nudity, gangs, gang tattoos, or gang hand gestures (signs) are not allowed.

INCOMING PRIVILEGED MAIL:

- 1. Jail staff shall open and inspect **clearly discernible privileged mail** in the presence of the inmate to search for contraband. Such mail shall not be read, but shall be inspected for contraband, cash, checks, or money orders.
 - a. The deputy will remove all contents of the envelope, in the presence of the inmate. All allowable contents will be given to the inmate after the inspection. Any items considered contraband contained in privileged mail will be referred to a supervisor for disposition.
 - b. When a question arises as to whether a particular piece of mail may or may not be considered privileged mail, it shall be forwarded to the Shift Supervisor for determination of legal status. If any doubt remains, it will be handled as if it were privileged mail.
 - c. Should incoming mail that is not properly marked "PRIVILEGED" be determined to be privileged mail upon inspection by jail staff, inspection shall cease until it can be accomplished in the presence of the inmate.

OUTGOING MAIL:

1. All outgoing mail shall include the inmate's return address on the outgoing correspondence as follows:

Inmate's Name, CID Number Santa Barbara County Jail 4436 Calle Real Santa Barbara, CA 93110

Any outgoing mail not containing this information will be returned to the housing unit for an attempt to locate the sender.

- 2. There is no limit on the volume of mail an inmate may send out.
- 3. Items that cannot be mailed by an inmate include, but are not limited to:
 - a. County property, including library books;
 - b. Items purchased by the Inmate Welfare Fund;

Custody Operations – Policy and Procedures Manual

CHAPTER 3 OPERATIONS	369. Inmate M	lail Guidelines
Page: 4 of 6	Revision Date: 1/2017	Review Date: 1/2019

- c. Items purchased through commissary (except for letters in envelopes, postcards, or greeting cards);
- d. Items made by the inmate; and
- e. Letters containing gang graffiti, markings, verbiage, or other indicia of gang affiliation.
- 4. Inmates without money in their Inmate Trust Account shall have no limit on the number of postage free envelopes addressed to their attorney(s) or to the courts. Indigent inmates may request two (2) postage-free envelopes by submitting an Inmate Request form (SH-219) to Inmate Services. Legal envelopes must be returned to Inmate Services for postage and mailing. Once all free envelopes are mailed through Inmate Services, additional envelopes may be requested.
- 5. Outgoing envelopes that are suspected of containing contraband shall be investigated by the deputy processing the envelope.
 - a. If the contraband is prohibited by law (i.e., drugs), the deputy shall write an Offense/Incident Report and the suspected illegal contraband shall be booked into evidence. If warranted, an Inmate Disciplinary Report (IDR) will be written.
 - b. If the contraband does not constitute a law violation, but is a violation of Jail Rules and regulations, then an IDR may suffice.
 - c. The on-duty Shift Supervisor will make the final decision on how to proceed and determine the documentation that will be required.
- 6. **Outgoing Privileged Mail** will be inspected for contraband by the deputy processing the correspondence in the presence of the inmate. The envelope will then be sealed in the inmate's presence and initialed by the deputy on the envelope flap. All outgoing privileged mail shall be clearly marked by the inmate "PRIVILEGED" or "LEGAL" on the outside of the envelope.
- 7. All **Outgoing Privileged Mail** contained in an indigent mail envelope provided by Inmate Services will be inspected for contraband by the deputy processing the correspondence in the presence of the inmate. The mail will then be forwarded to Inmate Services for mailing.

REJECTION OF INMATE MAIL:

- 1. Screening of incoming mail shall include rejection of mail containing the following:
 - a. Absence of a return address;
 - b. Obviously fictitious return address or sender's name; **Example**: Big Bird, 1234 Sesame Street.

Custody Operations – Policy and Procedures Manual

CHAPTER 3 OPERATIONS	369. Inmate M	Iail Guidelines
Page: 5 of 6	Revision Date: 1/2017	Review Date: 1/2019

- c. Photographs which do not conform to the standards referenced in the "PHOTOGRAPHS" section of this policy.
- d. Items containing coded or suspected coded messages;
- e. Gang content, including, but not limited to: gang writing, gang indicia, or gang hand signs.
- f. Anything that promotes, aids, or abets criminal activity or violates any department policies, including but not limited to: extortion, rioting, illegal drug use, violence, or threats towards others or encourages gang or organized criminal activity;
- g. Stationery, envelopes, blank greeting cards, postage or any type of craft materials;
- h. Greeting cards containing musical devices;
- i. Stickers, or any type of sticky substance;
- j. Items which contain potpourri, air freshener, perfume or cologne that permeates the mail;
- k. Packages containing any food items;
- I. Items written in crayon or other unknown media;
- m. Items which contain glitter, foil, cloth or clothing material or leather;
- n. Currency, money orders, or checks addressed to the inmate (refer to §<u>371.</u> <u>Acceptance and Processing of Currency, Checks and Money Orders</u>);
- o. Any other items determined to be inappropriate or unacceptable for safety or security reasons.
- 2. If an item might be unacceptable, but is not identified in this policy, the deputy is to contact their Supervisor. The Supervisor will determine the disposition of the item.
- 3. Correspondence containing prohibited items will not be delivered to the inmate and will be either:
 - a. Placed on the inmates property;
 - i. The deputy who determined that the item was not allowed will complete an Inmate Mail Rejection Form documenting that the item was placed in the inmate's property.
 - b. Returned to the sender, if possible, without cost;
 - i. The deputy who determined that the item was not allowed will complete an Inmate Mail Rejection Form documenting that the item was returned to sender. The deputy will also mail a copy of the notice to the sender.
 - c. Destroyed if the item cannot be placed in the inmate's property (e.g. liquids, perishable food items, or contraband such as tobacco, etc.).
 - i. The deputy who determined that the item was not allowed will complete an Inmate Mail Rejection Form documenting that the item was destroyed.

Custody Operations – Policy and Procedures Manual

CHAPTER 3 OPERATIONS	369. Inmate Mail Guidelines	
Page: 6 of 6	Revision Date: 1/2017	Review Date: 1/2019

- d. Booked into evidence if the item is suspected of being involved in a criminal matter.
 - i. The deputy who determined that the item was not allowed will complete a corresponding offense/arrest report.

In all cases of incoming mail rejection, the inmate will receive written notification by the deputy who rejected the mail by use of an Inmate Mail Rejection form.

All mail or packages containing unacceptable items shall be stamped or marked "CONTENTS NOT ACCEPTABLE" and indicate the specific unacceptable item(s) before returning to the sender. All returned mail will be logged on the Return to Sender Log. The deputy who determines that an item is not acceptable will complete an inmate mail rejection form and provide it to the inmate.

NOTE: Module Deputies <u>should not</u> remove stamps from envelopes before verifying that the mail is deliverable, and/or the inmate is still in custody. This ensures that the mail can be returned to sender.

MAIL COVERS:

- 1. Mail Covers may be utilized in the following circumstances:
 - a. Extraordinary concerns that the security of the facility is at risk. Examples of this include the threat of escape, conspiracies to introduce or traffic illegal drugs, assault on staff, assault on other inmates, or capital cases.
 - b. Requests by agencies, which will be accepted on a case-by-case basis, to be determined by the Jail Commander, or designee.
 - c. The jail has been served with a search warrant or other valid court order, ordering the close scrutiny of the mail.
- 2. The Classification Unit is responsible for coordinating and monitoring mail covers.
 - a. All requests and decisions made regarding mail covers shall be documented in the inmates Classification Notes. Copies of court orders or official correspondence regarding mail covers shall be included in the inmates Classification File.
 - b. A Classification Deputy shall document all mail covers in the inmates Classification Notes.
 - c. Every thirty (30) days, a Classification Deputy will review the need for the mail cover and will document their review in the inmates Classification Notes.

Custody Operations – Policy and Procedures Manual

CHAPTER 3 OPERATIONS	370. Books and Periodicals	
Page 1 of 3	Revision Date: 1/2017	Review Date: 1/2019
Issued By:	Issued Date:	Effective Date:
1- thy 1/4973		
Chief Custody Deputy		
Related Orders: Title 15, CCR § 1063, 1066 and 1068; US Constitution 1st Amendments; PC § 2601		

I. PURPOSE:

The purpose of the policy is to establish guidelines for the reception, screening, and delivery of books and periodicals addressed to inmates incarcerated in the Santa Barbara County Jail.

II. POLICY:

Based upon past experience and sound penological interests; incoming books will be limited to softbound books. Periodicals must be in the form of a subscription, addressed to the inmate. These items will be delivered to the inmate providing, in the opinion of the Jail Operations Division Commander or designee, they are free of:

- 1. Articles, words, drawings, pictures, or suggestions of
 - a. hatred;
 - b. violence;
 - c. frontal nudity;
 - d. and jail safety problems and security compromises.
- 2. Material likely to incite the reader to commit any illegal act; or
- 3. Other material or subject matter, which may jeopardize the legitimate penological interest of the jail facilities.

Inmates are permitted to have family and friends purchase any soft covered books or subscription periodicals (i.e., newspapers, magazines, etc.) that is sent directly from a publishing company or distributor and that is accepted for distribution by the U.S. Postal Service, but only if those items meet the standards and criteria set forth in this policy.

The Jail Operations Division Commander or designee, reserves the right to limit the number of books and magazines an inmate is permitted to have in the cell due to fire and life safety considerations.

Custody Operations – Policy and Procedures Manual

CHAPTER 3 OPERATIONS	370. Books and Periodicals	
Page: 2 of 3	Revision Date: 1/2017	Review Date: 1/2019

III. DEFINITIONS:

Books and periodicals – Allowable items include new softbound, paperback books, subscription newspapers, and subscription magazines that are properly addressed to the inmate and have been delivered from a publishing company or originate from a verifiable and reputable internet/mail order company or a bookstore via their internet or mail order facilities (i.e., Amazon.com, Barnesandnoble.com, etc.). All books and periodicals must be delivered through the U.S. Postal Service, Fed Ex, UPS, or other recognized carriers. These items will be thoroughly inspected prior to being given to the inmate.

Newspapers, books and magazines mailed by individual parties will not be accepted for delivery to the inmate and returned to the sender.

IV. PROCEDURES:

INCOMING BOOKS AND PERIODICALS VIA U.S. MAIL:

- 1. All incoming books and periodicals must be delivered through the U.S. Postal Service, FedEx, DHL, or UPS.
- 2. All incoming books and periodicals must be properly addressed as follows:

Inmate's Name, County ID Number, and Booking Number 4436 Calle Real Santa Barbara, CA 93110

- 3. Book orders will be delivered to the Administrative Custody Deputy for processing. Periodicals will be processed with the U.S. Mail.
- 4. The Administrative Custody Deputy will receive, open, and inspect all books for acceptability, contraband, and security issues. These issues include jail management and criminal activity.
- 5. Incoming books and periodicals generally will take several days to process and deliver to inmates.
- 6. There is no limit to the amount of books and periodicals an inmate may receive. If the amount of these items in an inmate's cell is excessive and poses a fire hazard, it will be placed on the inmate's property.

Custody Operations – Policy and Procedures Manual

CHAPTER 3 OPERATIONS	370. Books and Periodicals	
Page: 3 of 3	Revision Date: 1/2017	Review Date: 1/2019

REJECTION OF INMATE BOOKS, NEWSPAPERS AND PERIODICALS:

- 1. All items deemed to contain contraband or determined to be unacceptable, are returned to the sender. Any evidence of a crime shall be evaluated for proper action thereon.
- 2. In all cases of incoming books and periodicals being rejected:
 - a. A notice of the rejection will be sent to the sending source publisher along with the specifics for the decision;
 - b. If the material sent from a publisher is rejected for delivery to an inmate, the publisher may appeal the decision the Jail Operations Division Commander. The rejection will be final fifteen (15) days after the date of the notice sent to the publisher, unless the publisher requests a review by the Jail Operations Division Commander. The written request for review must be postmarked within fifteen (15) days of the notice and mailed to the Jail Operations Division Commander at the above address. The appeal must be in writing, and should include the reason(s) for disagreeing with the mail rejection and any other pertinent information. The Jail Operations Division Commander or designee will provide the publisher with a written decision within ten (10) days of the receipt of the request for review. The reviewer will not be a staff member that was involved in the original decision to reject the material;
 - c. The inmate will receive written notification for the deputy rejecting the items; and
 - d. The deputy will document the rejection in the appropriate Return to Sender Log.
- 3. The following rules will govern inmate books and periodicals privileges:
 - a. All books and periodicals must be clearly addressed;
 - b. All book orders must have a return address;
 - c. All items will fit in the issued inmate property box. Extra items will be sent to inmate property or be subject to voluntary destruction. Extra newspapers are subject to destruction.
- 4. If an item might be unacceptable, but not identified in this policy, the deputy is to contact the on-duty Supervisor. The on-duty Supervisor will make the final determination.

All packages containing unacceptable items shall be stamped or marked "CONTENTS NOT ACCEPTABLE" and indicate the specific unacceptable item(s) before returning to the sender. All returned mail will be logged on the mail Return to Sender Log.

CHAPTER 3 OPERATIONS	371. Acceptance and Processing of Currency, Checks and Money Orders	
Page 1 of 3	Revision Date: 1/2017	Review Date: 1/2019
Issued By:	Issued Date:	Effective Date:
1- thy C/ 4973		
Chief Custody Deputy		
Related Orders: N/A		

Custody Operations – Policy and Procedures Manual

I. PURPOSE:

The purpose of the policy is to establish guidelines for the acceptance of currency, checks, or money orders for inmates incarcerated in the Santa Barbara County Jail.

II. POLICY:

Custody Operations acknowledges the need to allow inmates the opportunity to purchase services and items while in custody. In order to be able to accomplish this, a system must be in place that allows inmates to receive funds from outside sources (e.g. friends and family).

III. DEFINITIONS:

IV. PROCEDURES:

Deposits to Inmate Trust Accounts may be made by mail, or in person. Currency, checks, and money orders are accepted for deposit, as long as it meets the following criteria:

BANK CHECKS, CASHIER CHECKS AND MONEY ORDERS:

Bank checks, cashier's checks and money orders are accepted for deposit into an Inmate's Trust Accounts. These financial instruments, for deposit into an Inmate's Trust Account, **must** be delivered through the U.S. Postal Service or authorized carriers. They must be addressed and filled out as follows:

1. Mail to Inmate at:

Santa Barbara County Sheriff's Custodial Account 4436 Calle Real Santa Barbara, CA 93110

2. Payable to: Santa Barbara County Sheriff's Custodial Account

3. In the Memo Section: **Inmate's Name, County ID# or Booking #.**

Custody Operations – Policy and Procedures Manual

CHAPTER 3	371. Acceptance and Processing of	
OPERATIONS	Currency, Checks and Money Orders	
Page: 2 of 3	Revision Date: 1/2017	Review Date: 1/2019

- 4. Bank checks, cashier's checks and money orders not addressed in this manner will not be accepted and will be returned to sender.
- 5. The deputy assigned to process the mail (Mail Deputy) will separate and group the envelopes addressed to the Sheriff's Custodial Account. After the Mail Deputy has completed processing the mail, he/she will open all envelopes addressed to the Sheriff's Custodial Account. Envelopes will be inspected for contraband as outlined the <u>369. Inmate Mail Guidelines</u>. Then, the deputy will verify the information on the money order utilizing the Jail Management System (JMS).
 - a. If, the money order is addressed properly, as described above, and is deemed acceptable;
 - i. The deputy will generate a money order log (Form CO-1027) and make an entry for each money order received.
 - ii. Once completed, the deputy will forward the completed money order log with money orders attached, to the on-duty Supervisor for review.
 - iii. The on-duty Supervisor will deliver the logs and money orders to an Administrative Office Professional (AOP) in the Custody Records Office.
- 6. Upon deposit into the Inmate's Trust Account, a transaction receipt will be forwarded to the inmate for each deposit.

U.S. CURRENCEY:

All U.S. currency (in bills) is only accepted in person. U.S. Currency is not accepted through the mail. The money will be itemized and deposited into the Inmate's Trust Account. Generally, these cash deposits must be accomplished via the kiosks available the Santa Maria Substation and Santa Barbara Main Jail lobbies.

If the Main Jail Lobby kiosk is offline, cash deposits will be accepted and processed by Custody Records Office staff only during such time(s) as the kiosk is inoperable.

- 1. Visitors must produce valid photo identification (i.e.: driver's license, military, etc.), and must provide contact information (email/phone number) to complete deposits.
- 2. A transaction receipt will be forwarded to the inmate for each deposit.
- 3. Foreign currency is not accepted.

Santa Barbara County Sheriff's Office Custody Operations – Policy and Procedures Manual

CHAPTER 3 OPERATIONS	371. Acceptance a Currency, Checks a	
Page: 3 of 3	Revision Date: 1/2017	Review Date: 1/2019

CHECKS:

Personal checks, payroll checks or third party checks are not accepted for Inmate's Trust Accounts.

Custody Operations – Policy and Procedures Manual

CHAPTER 3 OPERATIONS	372. Religious Head Coverings	
Page 1 of 3	Revision Date: 5/2018	Review Date: 01/2019
Issued By:	Issued Date:	Effective Date:
1- thy C/ 4973		
Chief Custody Deputy		
Related Orders: US Constitution, 1 st Amendment Title 15, CCR SS 1072		

I. PURPOSE:

To balance the need for institutional safety and security with an inmate's religious practice of keeping his or her head covered.

II. POLICY:

The Santa Barbara Sheriff's Office recognizes an inmate's right to exercise religious beliefs while in custody. Inmates may profess a religious belief that requires that his or her head be covered as a key component of their religious practices. Therefore, when an inmate professes such a religious belief, staff shall make all reasonable efforts to allow the inmate to keep his or her head covered, except where institutional safety and security concerns dictate otherwise.

III. DEFINITIONS:

IV. PROCEDURES:

Religious Head Coverings at Intake -

During intake, where applicable, an inmate's religious head covering shall be removed and searched as required for contraband. Staff shall make every reasonable effort to ensure that it is done in a manner that:

keeps the inmate out of view from other inmates and uninvolved staff, allows the inmate to remove the religious head covering in an area of privacy, and utilizes staff of the same gender as the inmate.

- 1. Inmate(s) shall not be permitted to retain their personal religious head coverings in housing.
- 2. To ensure modesty is maintained when an inmate's religious head covering is removed, staff requesting removal of the religious head covering shall be the same gender as the inmate. Only the necessary number of staff needed to ensure security shall be present while the inmate's head is uncovered.

Custody Operations – Policy and Procedures Manual

CHAPTER 3 OPERATIONS	372. Religious I	Head Coverings
Page: 2 of 3	Revision Date: 5/2018	Review Date: 01/2019

- 3. After ensuring the inmate's hair and religious head covering are free of contraband, weapons, and drugs, with the exception of items submitted into evidence, the personal religious head covering will be placed in the inmate's property bag.
- 4. The deputy will then provide the inmate with a jail-issued religious head covering. The inmate shall be allowed to don the jail issued religious head covering before leaving the private area within their assigned housing.
- 5. Staff shall take an additional booking photograph of the inmate wearing the jail issued religious head covering. A new wristband shall be made utilizing the photograph of the inmate wearing the jail-issued religious head covering. Custody Policy and Procedures should be adhered to when producing the new wristband.

Religious Head Coverings within the Facility -

- 1. Staff shall permit inmates to wear religious head coverings within the facility. This includes, but is not limited to, inside housing units/modules, while in route to religious services, court, medical, visits, educational programs, etc. Religious head coverings are subject to search, as a matter of policy, for security reasons.
- 2. Prior to leaving their assigned module or housing unit, inmates wearing religious head coverings will have their identity verified by staff of the same gender as the inmate and the religious head covering will be searched in the manner aforementioned.

Inmates Requesting a Religious Head Covering -

- 1. Inmates requesting a head covering for religious purposes that did not have one at the time of booking, shall submit a Religious Accommodation Request form to the Compliance Unit. The Compliance Unit shall interview the inmate to establish that the inmate can articulate the religious significance between their professed religion and the requested religious head covering. The Compliance Unit shall ask questions necessary to determine the inmates' sincerity of beliefs, but shall not test for religious proficiency.
- 2. As part of reviewing an inmate's request for a religious head covering, the Compliance Unit shall document his/her findings and the document shall be forwarded to the Administrative Lt for review. The Administrative Lt will review the inmate request and the Compliance Unit findings. The Administrative Lt shall approve or disapprove the inmate's request, based on the information presented and any other mitigating factors. An entry shall be generated documenting the incident in the inmate's JMS history.

Custody Operations – Policy and Procedures Manual

CHAPTER 3 OPERATIONS	372. Religious I	Head Coverings
Page: 3 of 3	Revision Date: 5/2018	Review Date: 01/2019

- 3. If the request for a religious head covering is approved by the Administrative Lt, the Compliance Unit will provide the inmate with a jail issued religious head covering.
- 4. Staff shall take an additional booking photograph of the inmate wearing the jail issued religious head covering. A new wristband shall be made utilizing the photograph of the inmate wearing the jail-issued religious head covering. Custody Policy and Procedures should be adhered to when producing the new wristband.

Custody Operations – Policy and Procedures Manual

CHAPTER 3 OPERATIONS	373. F	Religion
Page 1 of 3	Revision Date: 1/2017	Review Date: 1/2019
Issued By:	Issued Date:	Effective Date:
1- thy C/ 4973		
Chief Custody Deputy		
Related Orders: US Constitution, 1 st Amendment Title 15, CCR SS 1072		

I. PURPOSE:

The Santa Barbara County Sheriff's Office recognizes the First Amendment right of freedom of religion. Custody Operations is dedicated to providing a religious program, which allows inmates access to religious services and counseling from a variety of recognized religious groups within the community.

The Community Outreach Coordinator recruits religious volunteers from the community to provide inmates with spiritual and moral guidance, pastoral care, conduct religious services and provide instruction.

II. POLICY:

Facility security is of primary concern. Individuals volunteering religious services to inmates must meet the security clearance requirements and attend the required security and PREA orientation.

Religious Programming is provided through Inmate Services. The Community Outreach Coordinator is responsible for scheduling all religious activities and coordinating volunteers in accordance with Custody Operations policies.

Jail chaplain volunteers shall be appointed by Inmate Services and serve under the direction of the Programs Unit Lieutenant, the Program Supervisor, and the Community Outreach Coordinator. The number of religious services, religious service providers and the religious affiliation of the Jail Chaplains shall be based upon the particular religious needs of the inmates in custody at any given time and shall be approved by the Custody Support Division Commander or designee.

III. DEFINITIONS:

IV. PROCEDURES:

1. The Community Outreach Coordinator will report directly to the Programs Supervisor in matters concerning program content, policy, procedure, and volunteer orientation/training requirements.

Custody Operations – Policy and Procedures Manual

CHAPTER 3 OPERATIONS	373. R	eligion
Page: 2 of 3	Revision Date: 1/2017	Review Date: 1/2019

- 2. The Community Outreach Coordinator shall schedule all religious activities in accordance with the time and space allotments provided by Custody Operations. The schedules shall be approved by the Programs Supervisor.
- 3. The Community Outreach Coordinator shall supervise and coordinate all religious volunteers.
 - a. Ensure the religious program includes a cross-section of recognized religious groups within the community to meet the spiritual needs of the inmate population.
 - b. Verify that religious volunteers are affiliated with churches or spiritual organizations.
 - c. Provide religious volunteers with the appropriate forms for required background checks and submit them to Human Resources for processing.
 - d. Once cleared by Human Resources, each volunteer will be scheduled for security and PREA orientation.
 - e. It shall be the responsibility of the Department Business Specialist II to maintain an up-to-date roster of local clergy, who have been approved for access to the detention facilities.
- 4. The Community Outreach Coordinator shall review all religious material (except what is mailed directly to an inmate from a publisher) prior to it being distributed to the inmate population or used as part of any religious activity.
 - a. Only the Community Outreach Coordinator or approved jail chaplains may distribute religious materials.
 - b. With the approval of the Programs Supervisor, the Community Outreach Coordinator may exclude specific religious materials from distribution within the facility for legitimate institutional security concerns.

RELIGIOUS MEALS:

An inmate may request to be placed on a religious meal. The Food Service Manager may accommodate pork free, kosher (pre-packaged) or religious based vegetarian diets, within reason. The following protocol will be adhered to should, an inmate wish to place a request:

- 1. The inmate will submit an inmate request addressed to the Custody Administrative Sergeant stating what religion the inmate is practicing and what he/she is requesting.
- 2. Should the Custody Administrative Sergeant determine the inmate has a sincere belief in the identified religion; the Custody Administrative Sergeant will notify the Food Services Manager of the request.

Santa Barbara County Sheriff's Office Custody Operations – Policy and Procedures Manual

CHAPTER 3 OPERATIONS	373. R	eligion
Page: 3 of 3	Revision Date: 1/2017	Review Date: 1/2019

The Custody Administrative Sergeant will then document the request in the Notes 3. section in JMS.

Custody Operat	ions – Policy a	and Procedures I	Manual
----------------	-----------------	------------------	--------

CHAPTER 3 OPERATIONS	374. Obtaining Inmate Signatures	
Page 1 of 2	Revision Date: 1/2017	Review Date: 1/2019
Issued By:	Issued Date:	Effective Date:
1- thy C/ 4973		
Chief Custody Deputy		
Related Orders: N/A		

I. PURPOSE:

The jail recognizes that there are times when members of the public have a legitimate need to obtain the signature of an inmate regarding legal and/or financial documents. This policy is to establish guidelines to accommodate these requests.

II. POLICY:

Custody Operations staff will provide this service within a reasonable time without causing undue disruption to jail operations and personnel. Signatures may be obtained according to the following procedures:

III. DEFINITIONS:

IV. PROCEDURES:

DOCUMENTS MAILED:

- 1. Documents mailed to the jail for an inmate's signature must contain a self-addressed stamped envelope;
- 2. The name of the inmate signing, as well as any special instructions, must also be enclosed; and
- 3. Documents should be mailed to:

SHIFT COMMANDER Santa Barbara County Jail P. O. Box 6427 Santa Barbara, CA 93160

DOCUMENTS BROUGHT TO CUSTODY FACILITIES:

1. These transactions will be limited to Wednesdays and/or regular visitation times.

Custody Operations – Policy and Procedures Manual

CHAPTER 3 OPERATIONS	374. Obtaining Inmate Signatures	
Page: 2 of 2	Review Date: 1/2017	Review Date: 1/2019

- a. Transactions will only be accommodated between the hours of 1830 to 2030 hours (6:30 p.m. to 8:30 p.m.) on Wednesdays.
- 2. The above information can also be found on the Sheriff's website at <u>http://www.sbsheriff.org/inmatecontact.html</u> or by calling 1-805-681-4260.
- 3. When a member of the public presents a document for an inmate's signature, personnel will contact the On-Duty Supervisor.
- 4. Every effort will be made to accommodate this request within a reasonable time. The individual requesting the signature will be given an estimated time they should expect to wait.
- 5. Personnel will contact a Supervisor if someone makes a complaint about this procedure.

OBTAINING SIGNATURES DURING VISITATION:

This procedure will only be used to pass legal or financial documents requiring a signature.

- 1. Anything other than legal or financial documents requiring a signature (i.e. mail, photos, etc.) will be returned to the visitor immediately.
- 2. The deputy supervising visitation will obtain the document needing a signature from the visitor.
- 3. Documents will only be accepted for inmates currently visiting. Documents will not be held for inmates not in the visiting area.

EXCEPTIONS TO THE ESTABLISHED DAYS AND TIMES:

A Supervisor may deviate from the above schedule on a case-by-case basis. However, exceptions should only be granted on rare occasions, where failure to provide a signature would result in great legal or financial hardship.

To maintain the integrity of this procedure, the Custody Operations Lieutenant may require the Supervisor to document the exception granted and the reason for that decision.

Custody Operations – Policy and Procedures Manual

CHAPTER 3 OPERATIONS	375. Inmate Welfare Special Revenue Fund	
Page 1 of 1	Revision Date: 1/2017	Review Date: 1/2019
Issued By:	Issued Date:	Effective Date:
1- thy - 4973		
Chief Custody Deputy		
Related Orders: PC § 4025		

I. PURPOSE:

The purpose of this fund shall be primarily for continued education, vocational training, and to provide other services for inmates in the custody of the Santa Barbara County Sheriff's Office.

II. POLICY:

The Santa Barbara County Sheriff's Office has established an Inmate Welfare Special Revenue Fund. Under the direction of the Sheriff, the fund shall be maintained and managed pursuant to applicable law.

III. DEFINITIONS:

IV. PROCEDURES:

Inmate Services shall assist in the development of an annual Inmate Welfare Budget.

The Custody Support Division Commander shall be the signatory authority for the funds dispersed from the Inmate Welfare Special Revenue fund.

All expenditure requests will be submitted through the chain of command using the department approved Expenditure Authorization form.

The Sheriff or designee shall submit to the Board of Supervisors an annual report of itemized expenditures and generated revenue for the Inmate Welfare Special Revenue Fund.

CHAPTER 3 OPERATIONS	376. Community Release Programs	
Page 1 of 7	Revision Date: 1/2017	Review Date: 1/2019
Issued By:	Issued Date:	Effective Date:
1- thy C/ 4973		
Chief Custody Deputy		
Related Orders: PC § 1208.2; P&P § 206		

I. PURPOSE:

Overcrowding in our jail facilities and court ordered population capacity limits have made it necessary to explore and implement various programs that provide alternative methods of serving a jail sentence.

II. POLICY:

It is the policy of Custody Operations to offer alternative sentencing programs to qualified applicants and to make every effort to accommodate alternative sentencing as recommended by the courts.

III. DEFINITIONS:

The Alternative Sentencing Bureau (ASB) operates two distinct community release programs; Electronic Monitoring (EM) and the Sheriff's Work Alternative Program (SWAP).

Electronic Monitoring (EM) – A home detention program in which inmates are allowed to serve sentences or are released in lieu of bail by means of confinement to his/her place of residence, while being monitored by electronic tracking devices. Applications for EM may be initiated by the applicant or may be mandated by ASB staff.

Sheriff's Work Alternative Program (SWAP) – A program in which inmates are allowed to serve sentences by means of performing community service work at an approved and designated work site.

IV. PROCEDURES:

EM AND SWAP:

Our first obligation in considering the applicant's eligibility to participate is to protect the safety and best interest of the community. We are also obligated to place the participant into program options that best suit the needs and obligations of Custody Operations and that best protect the restrictions and needs of the participant. To accomplish this, we depend upon various agencies and individuals such as judges, probation officers, attorneys, employers, and

Custody Operations – Policy and Procedures Manual

CHAPTER 3 OPERATIONS	376. Community Release Programs	
Page: 2 of 7	Revision Date: 1/2017	Review Date: 1/2019

other interested persons for input and recommendations concerning each applicant; however, the Sheriff's Office reserves the right to determine who will be accepted to the program, and where within the program that individual will serve their time.

Once it is determined that an applicant qualifies for a community release program, the participant will be classified and assigned to an appropriate program option. A uniform program participation fee is charged according to each participant's ability to pay. A participant's acceptance or rejection from participating in either program option may not be made based upon the applicant's ability to pay.

Program assignment is based upon several classifying factors, which may include the participant's health (both physical and mental), work status, criminal history, age, current criminal charges, and any other factor considered significant by ASB staff.

All inmates in community release programs are subject to search and/or drug testing by any law enforcement agent, as designated by the Sheriff, at any time during their participation in a community release program. Participants will sign a search and seizure waiver as part of the booking process in order to participate in a community release program.

Participants serve in an assigned program at the discretion of ASB staff. Participants may be moved from one program to another when staff determines that circumstances justify such a move.

<u>EM:</u>

The EM program allows qualified individuals to continue their employment or continue their full-time education while completing their court ordered sentence. Participants are confined to their residence after work or during non-school hours. A Global Positioning System (GPS) electronic monitoring device may monitor each participant twenty-four (24) hours a day. Other electronic monitoring devices may be utilized as the technology in this field advances and changes. Offenders assigned to EM are subject to home visits by ASB program staff.

SWAP:

SWAP allows qualified individuals to serve their jail sentence performing general labor work at approved work sites within the community on a pre-approved schedule completed by ASB staff. Inmates will receive one (1) day of jail credit for each eight (8) hour workday completed. These inmates live at their place of residence and can arrange their SWAP work schedules to accommodate their personal schedules. Each inmate will be required to perform eight (8) hours of general labor at ASB. Staff will conduct periodic random work site checks.

Custody Operations – Policy and Procedures Manual

CHAPTER 3 OPERATIONS	376. Community Release Programs	
Page: 3 of 7	Revision Date: 1/2017	Review Date: 1/2019

LOCATION OF RESIDENCE:

The participant's preferred place of residence will be within the County of Santa Barbara. Residences outside of Santa Barbara County will be reviewed on a case-by-case basis. Residences must be within the State of California. Residence may include residential treatment programs or temporary living situations determined on a case-by-case basis.

RESTRICTED EMPLOYMENT:

Certain types of employment may not be accepted. This may include employment that would require the handling of alcohol, firearms, and/or out of area travel. Self-employment may be restricted depending on the type of business. ASB staff will make all efforts to support a participant's employment situation in an attempt to help the participant successfully complete their sentence.

APPLICATION PROCESS:

Each application will be reviewed on its own merits and all of the circumstances of each case will be considered in determining whether an applicant will be accepted. In addition, the following process will be completed before determining acceptance to either EM or SWAP:

WRITTEN APPLICATION:

Pertinent information provided on the application must be verified as part of the review process. This information may include home address, relevant telephone numbers, employer, and other information as determined to be pertinent by ASB staff.

HISTORY:

A thorough criminal history check of each applicant is completed, as well as a review of the current charges and/or conviction status.

INTERVIEW PROCESS:

Applicants may be scheduled for an interview and are required to provide all necessary documentation concerning their current residence, employment and sentence status. All information provided during the interview is subject to verification.

Custody Operations – Policy and Procedures Manual

CHAPTER 3 OPERATIONS	376. Community Release Programs	
Page: 4 of 7	Revision Date: 1/2017	Review Date: 1/2019

PROGRAM ACCEPTANCE:

The Sheriff has delegated final authority concerning acceptance or non-acceptance into the ASB programs to the Programs Lieutenant. An applicant who is denied acceptance to the program will be advised of the reason(s) for denial in writing. The courts may recommend placement for EM, however, it is up to the EM unit to determine appropriateness of the person recommended.

APPEAL PROCESS:

The appeal process, as described, is an administrative function, not a judicial process. As such, this process is not a hearing with a hearing officer and witnesses. If a denied applicant, wishes to refer the officer reviewing his/her appeal to a witness, they may provide contact information, and that witness will be contacted with their input, or that input may be submitted in writing with the appeal itself. The appeal shall be submitted in writing through the chain of command as listed below:

- 1. ASB Sergeant
- 2. Lieutenant

BOOKING PROCESS:

On the scheduled booking date, each participant's information will be entered in the Jail Management System (JMS). All participant's fingerprints and their photograph will be collected and entered into LiveScan. ASB staff opens and maintains an Inmate's Custody Record File on each active participant. This file includes the participant's original application, background information, original program agreement and any other pertinent information.

FEES:

A non-refundable application fee is required for applicants who are applying whom are not currently incarcerated. A daily maintenance fee is charged to each participant and is set by the sliding fee schedule, which has been approved by the Board of Supervisors. This fee is based on each applicant's ability to pay. All payments shall be made in exact cash, by cashier's check, Visa, MasterCard, or money order. Maintenance fees will be collected on a schedule as determined by ASB staff. All fees paid are non-refundable. An exception may be made if the court orders a change in the original sentence or by the Unit Lieutenant or designee in exceptional circumstances.

Custody Operations – Policy and Procedures Manual

CHAPTER 3 OPERATIONS	376. Community Release Programs	
Page: 5 of 7	Revision Date: 1/2017	Review Date: 1/2019

COUNTS:

Computer counts are conducted both on the JMS and with the monitoring system at the start of each workday and at the end of each workday. Additional counts may also be conducted throughout the day as necessary. Counts are checked against each other and compared to the booking log maintained in each ASB office to verify the number of participants on each program.

FIELD OPERATIONS:

Field operations includes field checks pertaining to inmates throughout the community. Field checks may be randomly conducted. The purpose of the field check is to confirm compliance with the program rules as well as ensure the safety of the community. Each contact will be logged on the field check card noting the date, time and the deputy who conducted the check. The field check deputy should make every effort to be discrete and unobtrusive so as not to affect the work site operation. A field check may be conducted at the participant's place of residence, employment or any public location. Field supervision enhances the community's confidence in the program by demonstrating that custody staff is monitoring the behavior and activities of participants. Field checks will be conducted as determined necessary by ASB staff to ensure that EM equipment is functioning properly and that participants are adhering to program rules.

PROGRAM RULES VIOLATIONS:

Violation statuses for each EM participant will be reviewed regularly; and ASB staff shall address all violations appropriately. Immediate staff notification shall be required for all bracelet strap tamper and removal alerts. When this occurs, the ASB deputy will assess the situation and take the necessary corrective action. Program rule violations may result in a reduction of approved privileges, criminal charges, removal from the program, and/or inmate disciplinary action.

INTERNAL JAIL DISCIPLINARY ACTIONS (Inmate Disciplinary Report):

Some program violations, citations, or re-arrests for minor violations of the law may be addressed by the use of the Inmate Disciplinary Report (IDR), as described in section <u>363</u>. <u>Inmate Discipline</u>. In all cases, the inmate is entitled to and shall receive all due process considerations.

INCIDENT NOTIFICATION:

Custody Operations – Policy and Procedures Manual

CHAPTER 3 OPERATIONS	376. Community Release Programs	
Page: 6 of 7	Revision Date: 1/2017	Review Date: 1/2019

When a notable incident occurs, proper notification of department personnel is required. Incidents may include, but are not limited to participant escape, participant death, critical injury, or deputy injury. Notifications shall occur in the following order:

- 1. ASB Senior Custody Deputy
- 2. ASB Sergeant
- 3. Lieutenant
- 4. Commander
- 5. Chief Deputy, Custody Operations
- 6. Undersheriff

MEDICAL CARE:

People that have special medical needs will be considered for participation in these programs. If accepted, participants are allowed to continue with the care provided by their own doctor. Medical costs associated with continued treatment are the sole responsibility of the participant. Medical treatments for injuries or illness that occur while on in-home monitoring are the sole responsibility of the participant.

Pursuant to department procedures and applicable state law, Santa Barbara County Worker's Compensation covers participants in SWAP, who are injured on a County SWAP work site. Authorized work sites not covered under the County of Santa Barbara shall have a signed Memorandum of Understanding (MOU) on file between the organization and the Sheriff's Office. This MOU will specify the guidelines for handling workers compensation claims for injuries that arise out of, or occur during a time that the inmate was performing work under the direction of the respective organization.

ASB STAFF POLICY:

FIREARMS PROFICIENCY STANDARDS:

ASB staff has a duty to respond to violations and the potential exists that they may be required to perform an enforcement action or to retake a participant into custody during any field operation. Therefore, it is the policy of Custody Operations that all deputies assigned to the ASB must meet the minimum firearms quarterly qualification and proficiency standards as

Custody Operations – Policy and Procedures Manual

CHAPTER 3 OPERATIONS	376. Community Release Programs	
Page: 7 of 7	Revision Date: 1/2017	Review Date: 1/2019

required by the Training Bureau. The Division Commander, for legitimate operational concerns, may grant a temporary exception.

KEY CONTROL:

Keys issued and/or used by ASB staff at both the Santa Maria and Santa Barbara offices will be controlled and accounted for. Keys granting access to the building and offices are issued to each employee assigned to that location. Each employee is accountable for the key issued to him/her. Keys used in both offices will be secured and kept out of plain view when staff is not in the office. Any loss or inability to account for all keys will be reported immediately through the ASB chain of command.

Custody Operations – Policy and Procedures Manual

CHAPTER 3 OPERATIONS	377. DNA Sample Collection	
Page 1 of 4	Revision Date: 1/2017	Review Date: 1/2019
Issued By:	Issued Date:	Effective Date:
1- thy C/ 4973		
Chief Custody Deputy		
Related Orders: Title 15, CCR § 1059; PC § 296 and 296; Frequently Asked Questions - Bureau of Forensic Services (BFS) - California Dept. of Justice - Office of the Attorney General		

I. PURPOSE:

<u>Penal Code</u> § 296 establishes specific mandates for the collection of evidence and maintenance of data regarding DNA profiling. As with fingerprints, DNA profiles are unique to an individual and stored in a database. State and local jurisdictions are mandated in certain cases to collect DNA samples to be submitted to the Department of Justice for their database.

II. POLICY:

Persons who are charged with felony criminal acts, or specified misdemeanor offenses while on probation/parole and have a prior felony conviction in addition to criteria specified under <u>Penal</u> <u>Code</u> § 296, shall be subject to DNA sample collection.

III. DEFINITIONS:

DNA – Deoxyribonucleic acid is a molecule, which contains the genetic instructions that make each living organism unique.

IV. PROCEDURES:

DNA evidence collection from in-custody defendants may take place pursuant to a court order or mandated by Penal Code § 296.

IDENTIFICATION:

- 1. Identification of inmates mandated for DNA collection pursuant to <u>Penal Code</u> § 296 will be made by the Classification Unit deputies. Classification Deputies will run a criminal history to determine the necessity for DNA collection. The Classification Unit deputies will review the criminal histories of those inmates being housed.
 - a. Inmates who post bail "prior to arraignment" will not require DNA collection. Bail posted subsequent to arraignment will require DNA collection if the inmate meets the collection criteria pursuant to <u>Penal Code</u> § 296.
 - b. Inmates who are released by Pre-Trial Services on their own recognizance, prior to arraignment, will not require DNA collection.

Custody Operations – Policy and Procedures Manual

CHAPTER 3 OPERATIONS	377. DNA Sam	ple Collection
Page: 2 of 4	Revision Date: 1/2017	Review Date: 1/2019

- c. If the JMS record reflects a prior DNA collection, Classification Deputies will not have to run a criminal history prior to release.
- 2. Any inmate charged with any felony offense or additional offenses stated below are required to provide buccal swab samples, right thumbprints, and a full palm print impression of each hand, and any blood specimens or other biological samples required pursuant to Penal Code § 296(a)(1)(A) for law enforcement identification analysis. Collectively, a "DNA sample". [(Penal Code § 296(a)(1)(A)]. Specifically:
 - a. Adults arrested for any felony offense are subject to DNA collection.
 - b. Any person (adult or juvenile) who is newly convicted/adjudicated of a felony offense, or who is newly convicted/adjudicated of a misdemeanor but has a prior felony (California or equivalent out-of-state crime) of record;
 - c. (b) Any person (adult or juvenile) currently in custody or on probation, parole, or any other supervised release after conviction for any felony offense committed prior to November 3, 2004;
 - d. (c) Any person (adult or juvenile) currently on probation or any other supervised release for any offense with a prior felony (California or equivalent out-of-state crime) of record. (See Cal. Pen. Code, § 295, 296, 296.1.);
 - e. Any felony offense specified in Section 290 or attempt to commit any felony offense described in Section 290, or any felony offense that imposes upon a person the duty to register in California as a sex offender under Section 290.
 - f. Murder or voluntary manslaughter or any attempt to commit murder or voluntary manslaughter.
 - g. 457.1 Registrants;
 - h. Any person required to provide DNA samples as a condition of a plea or court order; and
 - i. Any person arrested where the criminal history states: "Has a previous qualifying offense. Collect DNA if incarcerated, confined, or on probation or parole following any misdemeanor or felony conviction."

Prior to collection of DNA, the Classification Unit deputy will check for identification flags in JMS. Designations will be as follows: C-collected; F-on file; R-rejected; no flag means that samples need to be collected.

PROCESSING:

1. Classification Unit staff will identify and note in the JMS system all DNA that needs collection and inform the ID deputy. This will place the inmate on the "DNA not collected" report within the JMS system, located in the additional information tab under DNA.

Custody Operations – Policy and Procedures Manual

CHAPTER 3 OPERATIONS	377. DNA Sam	ple Collection
Page: 3 of 4	Revision Date: 1/2017	Review Date: 1/2019

- 2. All attempts will be made to collect DNA at the earliest time possible during the booking process. Those that cannot be collected during the booking process will be forwarded to the Supervisor. Samples not collected at booking must be collected prior to the inmate's release. Booking personnel must verify that a DNA sample was collected if required. If the sample was not collected, they will inform the ID deputy who will expedite the collection process.
- 3. The collecting deputy will process the DNA sample via a DNA collection kit, complete the specimen identification card (both sides), complete the information required on the buccal collector and **have the inmate perform the sample collection**. The sample along with the identification card shall be placed in the DNA collection envelope then sealed and placed in the Classification Mail Box.
- 4. Any deputy completing a DNA collection will be responsible for entering the necessary information into the jail management system (JMS) for the respective inmate whose DNA sample was collected. Only the following designations will be utilized: Collected; On file; or Refused. The date of collection will also be included.
- 5. On the first day of each pay period the Classification Unit will print a report identifying all inmates in custody that require a DNA sample to be collected. The report will be delivered to the appropriate area (MJ, MSF, SMS, Alternative Sentencing) so they may begin collection of the samples. Additionally, staff may print the report from JMS at any time from the Custom Reports section, under Classification, "DNA Not Collected.rpt"
- 6. Once DNA samples are received, the Classification Unit will prepare all Main Jail DNA envelopes for shipping to the Department of Justice via Special Services.
- 7. Alternative Sentencing Bureau and Santa Maria Branch Jail facilities will be responsible for entry of flags into JMS for DNA collected at their facilities and will also prepare the DNA envelopes for shipping to the Department of Justice.

REFUSALS:

Should the inmate refuse DNA collection, a report will be written charging the inmate with a violation of <u>Penal Code</u> § 298.1 and the Supervisor notified. A court order mandating DNA collection shall be sought from the magistrate and executed as soon as it is practical. After receipt of the Court Order, jail staff may employ reasonable force to obtain the DNA sample.

Custody Operations – Policy and Procedures Manual

CHAPTER 3 OPERATIONS	377. DNA Sam	ple Collection
Page: 4 of 4	Revision Date: 1/2017	Review Date: 1/2019

BLOOD SAMPLE COLLECTION:

All blood samples which are taken to fulfill this DNA Sample Collection policy, must be taken pursuant to the guidelines set forth in <u>Penal Code</u> § 298.

- 1. In the event a blood sample is requested, collection of the sample is contracted to an outside medical provider. Samples are not collected by medical care providers working at the jail.
- 2. Specimens collected will be both blood and saliva. Medically accepted precautions will be taken to ensure the integrity of the sample and the safe storage of the material.
- 3. Care will be taken to ensure the proper identity of the inmate sampled. The information on the specimen information card in the kit will be compared to the wristband information on the inmate. The inmates name and CII number will be written on the specimen tube as well as the right thumbprint of the inmate being sampled as part of validating identity.
- 4. The biohazard label will be placed on the completed sample kit. The completed sample kit will be collected and delivered to the Forensics Bureau for verification, in the same area where it is documented "DNA Collected" is the same area where "Blood Sample Collection" is documented. In JMS the collection status will be changed to "Collected" and transmittal of the completed kit to the California Department of Justice.

Custody Operations – Policy and Procedures Manual

CHAPTER 3 OPERATIONS	378. Inmate Drug Testing	
Page 1 of 2	Revision Date: 1/2017	Review Date: 1/2019
Issued By:	Issued Date:	Effective Date:
1- thy C/ 4973		
Chief Custody Deputy		
Related Orders: PC § 6030		

I. PURPOSE:

To ensure the overall safety and security of Custody Operations, it is important to identify inmates who are under the influence of a controlled substance.

II. POLICY:

Custody Operations may conduct specific and random drug testing to assist in maintaining safety and security.

III. DEFINITIONS:

IV. PROCEDURES:

Custody Operations supervisor can authorize drug testing on any inmate within the facility. Inmates on Alternative Sentencing can be randomly drug tested at any time.

PROTOCOL FOR DRUG TESTING:

- 1. Custody staff will be trained in the process of administering these field-tests, the safe collection of urine specimens, and the proper manner of booking evidence into property.
- 2. Collection of samples will only be witnessed by a deputy of the same sex as the inmate. The test will be given in a private, controlled setting.
- 3. In the event of a positive test, the deputy will retain the urine sample as evidence and treat the inmate as a suspect to a crime. Prosecution will be sought and a report will be written.
- 4. If an inmate refuses a test, this refusal will be treated as a positive test result where internal disciplinary action could then be sought. An Inmate Disciplinary Report (IDR) will be written documenting the inmate's objective signs of being under the influence.

Santa Barbara County Sheriff's Office Custody Operations – Policy and Procedures Manual

CHAPTER 3 OPERATIONS	378. Inmate	Drug Testing
Page: 2 of 2	Revision Date: 1/2017	Review Date: 1/2019

A report will be written requesting prosecution and information will be forwarded to Probation and/or Parole Agent if the inmate has active terms

Custody Operations – Policy and Procedures Manual

CHAPTER 3 OPERATIONS	379. \	/oting
Page 1 of 3	Revision Date: 1/2017	Review Date: 1/2019
Issued By:	Issued Date:	Effective Date:
1- thy C/ 4973		
Chief Custody Deputy		
Related Orders: Title 15, Article VI, § 1071; PC § 4025 and 6030; County Clerk/Registrars of Voters (CC/ROV) Memorandum #11134		Clerk/Registrars of

I. PURPOSE:

The purpose of this policy is to set procedures for voting.

II. POLICY:

The Santa Barbara County Sheriff's Office shall develop procedure whereby the county registrar of voters allows qualified voters to vote in local, state, and federal elections, pursuant to election codes. Funding is in accordance to <u>Penal Code §</u> 4025.

III. DEFINITIONS:

IV. PROCEDURES:

Inmates must meet specific requirements in order to register to vote or vote in the State of California. The Registrar of Voters office will be the ultimate authority in qualifying or denying a person to vote.

- 1. Requirements to register to vote:
 - a. Be a citizen of the United States of America;
 - b. Be a resident of California; and
 - c. Be at least 18 years of age or older on or before the next election.
- 2. Inmates **cannot** register or vote if:
 - a. Serving a sentence in county jail for any felony offenses;
 - b. Currently on parole;
 - c. On county probation as a result of a felony conviction; or
 - d. Serving a state prison term in a county jail under contract between the state and local officials.
- 3. Inmates **can** register or vote if:
 - a. Serving a sentence for a misdemeanor offense;
 - b. In county jail as a condition of probation and sentencing has been suspended on a felony charge; or

Custody Operations – Policy and Procedures Manual

CHAPTER 3 OPERATIONS	379. \	/oting
Page: 2 of 3	Revision Date: 1/2017	Review Date: 1/2019

c. Awaiting trial or is currently on trial and has not yet been convicted of a crime.

All inmates housed in the Santa Barbara Main Jail and the Medium Security Facility requesting voting information shall be forwarded to the Programs Unit Lieutenant, who will be the main point of contact for voter information.

- 1. The Programs Unit will be responsible to process any requests for voter registration, change of party affiliation or change of address.
- 2. An inmate shall not be denied information on how to vote, or a California Voter Registration form solely based on the above listed pre-qualifications.
- 3. The Registrar of Voters for each respective county shall be the ultimate authority in determining ones eligibility to vote.
- 4. When completing a California Voter Registration form, inmates will list the current facility they are housed in as their mailing address.

If the inmate is a **resident of another county or state**, the inmate will need to re-register in Santa Barbara County. This can be facilitated by the Programs Unit. The Programs Unit Lieutenant or designee will provide addresses for each of the States' Registrar Offices.

INMATE SERVICES RESPONSIBILITIES:

- 1. Information regarding who is eligible to vote, and the specifics of the voting process, shall be posted in every housing unit prior to elections.
- 2. The Programs Unit will delegate one employee on a yearly basis to coordinate with the Santa Barbara County Registrar of Voters Office. This is to ensure the Sheriff's Office upholds its legal obligation to allow persons who are incarcerated an opportunity to participate in each election cycle.
- 3. Upon request by an inmate, Inmate Services shall provide a voter registration form and a "Guide to Inmate Voting" form written by the County Elections Office.

Custody Operations – Policy and Procedures Manual

CHAPTER 3 OPERATIONS	379. \	/oting
Page: 3 of 3	Revision Date: 1/2017	Review Date: 1/2019

- 1. The Santa Barbara County Registrar of Voters has implemented a process for the inmate to receive a provisional ballot within seven days, up to the evening prior to Election Day. In order for the inmate to receive a provisional ballot, the inmate **MUST** have already been registered to vote within Santa Barbara County.
- 2. Staff will notify the Programs Unit, when they are made aware of an inmate wishing to utilize the provisional ballot process.
- 3. The signed provisional ballot request will then be sent to the Santa Barbara County Registrar of Voters Office by the Programs Unit for processing.
- 4. The Registrar of Voters Office will complete a voting packet for the inmate and will notify the Program Unit when it is ready.
- 5. After the inmate completes their ballot, the Programs Unit will deliver the ballot to any polling place designated by the Santa Barbara County Registrar of Voters Office before the end of Election Day.

Custody Operations – Policy and Procedures Manual

CHAPTER 3 OPERATIONS	380. Pro P	er Inmates
Page 1 of 5	Revision Date: 1/2017	Review Date: 1/2019
Issued By:	Issued Date:	Effective Date:
1- thy C/ 4973		
Chief Custody Deputy		
Related Orders: P&P § 368 and 369		

I. PURPOSE:

To establish uniform procedures for the treatment of inmates granted In Propria Persona status (pro per).

II. POLICY:

All facilities will provide fair and equitable treatment for inmates In Propria Persona status. Pro per privileges are granted for criminal cases only. Civil, juvenile and family law cases are not eligible for pro per privileges but may be granted pro per status by the court.

Inmates will be granted pro per status **by court order only**.

III. DEFINITIONS:

Legal assistant (paralegal or investigator) – A person assigned by the courts to assist the pro per inmate; henceforth referred to as Legal Assistant.

Pro Per inmate – In Propria Persona literally, "in one's own proper person" an inmate who has been granted approval by the court to represent himself/herself.

Santa Barbara County – Legal Research Request form CO-1127 – A form used by inmates to request information via Inmate Services.

IV. PROCEDURES:

When Custody Records receives a court order stating the inmate will be pro per, four (4) copies of the court order will be made and distributed to the Administrative Unit or designee. Upon completion, the Administrative Custody Deputy will enter that the distribution was completed in JMS. The Administrative Sergeant or Operations Lieutenant is authorized to suspend any and all of the pro per rights herein ordered for cause.

1. The Sheriff or designee shall immediately notify County Counsel and the appropriate District Attorney of any suspension or limitation of any of the described privileges. It

Custody Operations – Policy and Procedures Manual

CHAPTER 3 OPERATIONS	380. Pro Po	er Inmates
Page: 2 of 5	Revision Date: 1/2017	Review Date: 1/2019

is the responsibility of the Lieutenant making the suspension or limitation determination to ensure proper notice is completed.

2. The inmate may appeal to the Jail Operations Division Commander. If not satisfied, the inmate may petition the court, which may in turn order a hearing to determine if the suspended privileges shall be restored.

PRO PER SUPPLIES:

The following items may be furnished initially by the Sheriff's Office. Additional or replacement supplies must be provided by the courts through the legal assistant. Regardless of the inmate's origin, any and all supplies given to a pro per inmate shall be distributed and accounted for by the Administrative Custody Deputy. These items may be possessed by the pro per inmate in reasonable quantities and must be kept in an issued plastic inmate property container:

- 1. Three (3) ruled legal pads;
- 2. Ten (10) standard legal size envelopes;
- 3. One (1) dozen (maximum) golf pencils (black lead);
- 4. Two (2) erasers;
- 5. One (1) legal size accordion file;
- 6. Ten (10) 9 x 12 manila envelopes; and
- 7. One (1) additional property container (store court documents and/or legal supplies).

Replacement of any of the items listed above shall be the responsibility of the inmate's court ordered legal assistant, who will furnish the appropriate supplies. Legal supplies provided by a legal assistant will be received and distributed by the Administrative Custody Deputy. All supplies/books given to the inmate from the legal assistant will be documented by the Administrative Custody Deputy in the JMS Notes section. Additional supplies not listed in this policy are subject to approval by the Jail Operations Division Commander or designee.

Access to ballpoint pens, for signature purposes only, will be provided through a Lieutenant or designee. The Lieutenant or designee, will provide the pen, supervise its use, and retain it immediately after all the necessary ink signatures are completed.

Custody Operations – Policy and Procedures Manual

CHAPTER 3 OPERATIONS	380. Pro Po	er Inmates
Page: 3 of 5	Revision Date: 1/2017	Review Date: 1/2019

The Administrative Custody Deputy will duplicate one (1) copy of an inmate's final legal (criminal case) work product upon his/her request. If the pro per inmate needs additional copies, the inmate will arrange for their assigned legal assistant to have it done for him/her. Pro per inmates or their legal assistant, on behalf of the courts, may purchase legal books, to assist them in researching their case. All legal books must be purchased in accordance with policy, <u>370. Books and Periodicals</u>. All purchased legal books shall be marked with the inmate's name and booking number and the Administrative Custody Deputy shall document them in JMS Notes section.

- 1. All court documents retained by the pro per inmate will be kept in an issued property box when not being used. Only legal materials can be stored in the pro per property box. In the interest of health and safety, the jail will limit the number of pro per property boxes to two (2).
- 2. Legal materials located in the pro per property container will only be searched in front of the pro per inmate. If an item is seized and removed from the legal property box, the Administrative Custody Sergeant shall be notified of the item removed, the current location of the item and the reason for removal of the item. The Administrative Custody Sergeant shall inform County Counsel, in writing, of the occurrence.

INVESTIGATORS, LEGAL ASSISTANTS AND/OR PARALEGAL RESEARCH AIDS:

Each pro per inmate may be authorized a paralegal, investigator and/or a person authorized to aid him/her in legal research, none of which shall be at the expense of the Sheriff's Office, and each of whom is subject to approval by the court. All appointed legal assistants will be NAMED SPECIFICALLY in the Pro Per Order. The Superior Court will assign the legal assistant:

- 1. VISITING PRO PER INMATES:
 - a. All Professional and Contact Visitation will be approved by the Administrative Sergeant or Operations Lieutenant or their designee
 - b. Each appointed legal assistant is subject to security clearance by the Sheriff's Office.
 - c. Visits shall be reasonable length.
- 2. Materials brought to the detention facility by the legal assistant for the pro per inmate will be examined by Sheriff's personnel for security reasons. The materials shall be routed through the Administrative Custody Deputy for documentation of accepting legal documents and supplies and their distribution. This includes all items

Custody Operations – Policy and Procedures Manual

CHAPTER 3 OPERATIONS	380. Pro Per Inmates	
Page: 4 of 5	Revision Date: 1/2017	Review Date: 1/2019

that the legal assistant and the pro per inmate wish to exchange before/after a Professional Visit.

- a. The supplies shall be examined by the Administrative Custody Deputy insofar as it is necessary to determine that it is authorized, not a security risk and noted in the JMS. In the absence of the Administrative Custody Deputy, contact the Administrative Sergeant or the Operations Lieutenant for instructions.
- b. A thumb-drive will be held in the office of the Administrative Custody Deputy for the pro per inmate. At the conclusion of the legal proceedings, or if the inmate's pro per status is revoked, the legal assistant shall contact the Administrative Custody Deputy and make arrangements to pick up thumb drives or place the thumb drives in the inmates property.
- 3. Legal assistants may have the need to interview inmates that they are not appointed to represent. These visits will be conducted as Professional Visits and will be held in the Professional Visitation Booths.

PROCEDURES FOR ALLOWING PRO PER INMATES TO INTERVIEW WITNESSES:

- 1. A pro per inmate may be permitted to interview prospective witnesses as follows:
 - a. PLACE Inmate Visitation Area (phone visits)
 - b. TIME 0800 to 2000 (8:00 am. to 8:00 pm.) hours. Special requests outside of the normal hours will be directed to the Administrative Lieutenant or designee for approval.
- 2. No interview will be permitted without notification from a Judge confirming or validating the prospective witness. The pro per inmate is responsible for providing the Judge with the list of prospective witnesses for validation.
- 3. Subsequent interviews of the same prospective witness shall be allowed, if it appears reasonable, upon written approval by the Administrative Custody Lieutenant or designee. Should the Lieutenant deny subsequent interviews, any additional interviews of the same prospective witness can be conducted only upon the specific order of the trial court based upon a showing of good cause.
- 4. Any interviews of the same prospective witness, beyond those stated above, can be conducted only upon the specific order of the trial court based upon a showing of good cause.

Custody Operations – Policy and Procedures Manual

CHAPTER 3 OPERATIONS	380. Pro Per Inmates	
Page: 5 of 5	Revision Date: 1/2017	Review Date: 1/2019

5. No visit shall be permitted by a prospective witness who is in custody of the Sheriff or otherwise detained by a governmental agency except upon a specific court order.

<u>COMMUNICATION – TELEPHONES, MAIL AND SUBPOENA PRIVILEGES:</u>

- 1. Telephone pro per inmates **may** use the phones in **their housing areas** to place calls concerning their cases.
 - a. All telephone calls will be collect; or
 - b. Credit or debit calling accounts may be provided through the inmate telephone vendor and shall be at debtor or creditor's expense.
- 2. Mail The pro per inmate is authorized to mail all correspondence necessary for his/her defense, at his/her own expense. The module deputy will examine the mail in the same manner as deputies may examine regular legal mail.
 - a. Indigent pro per inmates may submit their legal correspondence for mailing to Inmate Services who will affix the appropriate postage in accordance with policy, <u>381. Indigent Inmate Essential Services</u>, and will place it in the U.S. Mail.
 - b. All completed indigent legal mail containing legal materials must be witnessed, verified, and initialed by a deputy. Deputies shall collect the legal mail and deliver them to the appropriate mailbox marked "Inmate Services."

SUBPOENAS AND HABEAS CORPUS FORMS:

- 1. Habeas Corpus Forms shall be supplied to the inmate by a deputy upon request.
- 2. Other legal forms may be obtained by the pro per inmate by writing to the appropriate court.
- 3. Legal forms filled out by the pro per inmate shall be forwarded to the trial court via the legal assistant.

LEGAL RESEARCH SERVICE:

Pro per inmates may request this service by completing a Legal Information Request form and forward it to Inmate Services. There is no limit for the number of Legal Information Requests a pro per inmate may request.

Custody Operations – Policy and Procedures Manual

CHAPTER 3 OPERATIONS	381. Indigent Inmate – Essential Services	
Page 1 of 2	Revision Date: 1/2017	Review Date: 1/2019
Issued By:	Issued Date:	Effective Date:
1- thy C/ 4973		
Chief Custody Deputy		
Related Orders: PC § 4025		

I. PURPOSE:

To provide basic services such as hygiene supplies, telephone calls, transportation free of charge for inmates who are classified as indigent.

II. POLICY:

Inmate Services shall provide basic essential services free of charge for inmates who are classified as indigent.

III. **DEFINITIONS**:

Indigent – Lacking money or material possessions, people who require some outside assistance.

IV. PROCEDURES:

Eligibility for free indigent commissary and legal research services is defined as any inmate who is booked into the facility with funds of less than \$2.00 dollars, and/or any inmate who maintains a balance of less than \$2.00 dollars on their Inmate Trust Account for a period of fourteen (14) consecutive days or more, prior to the needed expenditure.

Inmates who receive funds on their Inmate Trust Account and choose to spend their funds on non-essential items or who maintain a balance greater than \$2.00 dollars are not classified as indigent.

Indigent assistance programs fall under the direction of Inmate Services and include the following free services:

- 1. Indigent Hygiene Pack Upon booking, inmates without funds receive a hygiene pack consisting of one soap, toothbrush, toothpaste and a comb.
- 2. Indigent Welfare Pack Inmates without funds may order a welfare pack that contains a soap, toothbrush, toothpaste, comb, razor, pencil, five (5) sheets of

Custody Operations – Policy and Procedures Manual

CHAPTER 3	381. Indigent Inmate – Essential	
OPERATIONS	Services	
Page: 2 of 2	Revision Date: 1/2017	Review Date: 1/2019

writing paper, and two (2) stamped envelopes. One (1) Indigent Welfare Pack may be ordered free of charge each week.

3. Legal Services – All inmates are allowed one (1) legal research request sheet per month. Each request may contain up to five (5) separate legal items per sheet. There is no limit on legal requests for inmates deemed Pro Per by the court.

Inmates without funds may request three (3) postage free legal envelopes by submitting an Inmate Request (SH-219) form to Inmate Services. Legal envelopes must be returned to Inmate Services for postage and mailing. Once all three (3) envelopes are mailed, additional envelopes may be requested.

- 4. Court Ordered Telephone calls Telephone calls requested by the courts are not provided to any inmate.
- 5. Indigent Transportation Upon request at the time of release, each qualifying indigent inmate is given a MTD bus token for local transportation. During the weekdays, a Clean Air Express pass is provided to those individuals that need transportation to Lompoc, Buellton or Santa Maria. On weekends, a Greyhound bus voucher is provided to those who need transportation to Santa Maria. The monetary limit for indigent status at release is dependent upon the service available at the time of release. (Refer to Indigent Inmate Jail Ride Program for current indigent limits and times of availability).

Inmates with special transportation needs or who require transportation to areas outside of Santa Barbara County may submit a request to our Community Outreach Coordinator in Inmates Services. The Community Outreach Coordinator will identify available assistance through local community and faith-based organizations and will coordinate efforts between these organizations and the inmate when assistance is available. All requests are considered, however accommodation is dependent upon voluntary assistance from the community and faith based organizations. Requests need to be received no less than two (2) days prior to the scheduled release date, to allow time to identify potential assistance.

Custody Operation	ns – Policy and	Procedures N	1anual
-------------------	-----------------	--------------	--------

CHAPTER 3 OPERATIONS	382. Ombudsman Program	
Page 1 of 3	Revision Date: 1/2017	Review Date: 1/2019
Issued By:	Issued Date:	Effective Date:
1 thy 1 4973		
Chief Custody Deputy		
Related Orders: N/A		

I. PURPOSE:

The purpose of this policy is to provide inmates with access to a representative of the American Civil Liberties Union (ACLU) in the form of an Ombudsman. This person will be authorized to enter and meet with inmates who have issues or concerns they believe have not been addressed or resolved through the established forums of communication available such as speaking with a module deputy, shift supervisor, submitting an Inmate Request form, or Inmate Grievance form. As a non-biased third party, the Ombudsman can provide guidance to the inmate and/or the facility administration.

A secondary purpose is to assist inmates with non-litigation based communication with public defenders, or other defense counsel, probation/parole officers, or other appropriate public agencies.

II. POLICY:

Custody Operations is providing another forum for inmates to use to resolve issues or concerns they may have while incarcerated in the Santa Barbara County Jail. The Ombudsman may be authorized to enter and meet with inmates who have issues or concerns believed not addressed or resolved through established methods already in place such as speaking with a module deputy, shift supervisor, submitting an inmate request form, or inmate grievance form.

The Ombudsman is to address complaints with regard to the conditions, restrictions or nature of their confinement. The Ombudsman is prohibited from performing special requests or favors such as, placing money in an inmates jail account, passing messages to family members, friends and or other inmates. Additionally, the Ombudsman is prohibited from giving inmates any personal items or financial assistance.

The Ombudsman will exercise discretion with regard to all information gathered pertaining to inmate interviews and will use such information only to further resolve inmate complaints.

Custody Operations – Policy and Procedures Manual

CHAPTER 3 OPERATIONS	382. Ombudsman Program	
Page: 2 of 3	Revision Date: 1/2017	Review Date: 1/2019

The Jail Compliance Sergeant is the designated Liaison between the Ombudsman and the Sheriff's Department. Should a concern develop and cannot be resolved through the Administrative Sergeant then the Ombudsman will contact the Administrative Lieutenant.

III. DEFINITIONS:

Ombudsman - a person provided by the American Civil Liberties Union (ACLU) authorized to hear complaints and concerns from inmates, and who attempts to resolve them in an appropriate manner.

Inmate Request Form (SH-19) - a form used by inmates to request information, communicate with jail personnel.

Inmate Grievance Form (SH-585) - a form used by inmates to document a specific complaint or concern relating to conditions of confinement.

IV. PROCEDURES:

Prior to this program being implemented the Ombudsman is required to complete a facility security orientation training. When the training has been completed, the Ombudsman will be permitted to enter the Jail security area for the purpose of conducting inmate interviews.

Visits will be conducted in accordance with jail rules and regulations. All visits will be held in a visitation booth. Visits may be cancelled due to emergencies, disciplinary reasons, or security concerns. Visits will be prescheduled with the Administrative Unit in advance.

Inmates shall submit an inmate request form to request a visit by the Ombudsman. The Ombudsman will coordinate and schedule visits through the Administrative Deputy by contacting them by phone or email with the following information to request to visit an inmate. In the absence of the Administrative Deputy, the Ombudsman will contact the Jail's Compliance Unit or designee to coordinate the visits.

The Ombudsman will inform the Administrative Deputy or designee of his/her arrival and register at the Custody Record's Lobby to receive a visitation ID badge. The Ombudsman will be escorted to a visitation booth to conduct visits. At no time will the Ombudsman be unescorted while in a security area of the jail except when conducting a visit in a visitation booth.

The Ombudsman's access to jail facilities is subject to appropriate and reasonable restrictions. Should the Ombudsman require access to secure areas of the jail for the

Custody Operations – Policy and Procedures Manual

CHAPTER 3 OPERATIONS	382. Ombudsman Program	
Page: 3 of 3	Revision Date: 1/2017	Review Date: 1/2019

purpose of investigating complaints, the Ombudsman must contact the Administrative Lieutenant for approval prior to being granted access.

Should the Ombudsman feel it necessary to contact an outside agency such as the Veteran's Administration (VA) for matters not related to the conditions, restrictions or nature of an inmate's confinement. The Ombudsman should first contact the Facility Commander or his/her designee to inform them of the need to make the contact.

Should the Ombudsman determine a particular complaint, with regard to the conditions, restrictions or nature of confinement, is substantiated, he or she will attempt to resolve the complaint by first informing the Facility Commander or designee of the specific complaint and providing the corroborating information they believe substantiates their finding. This information will be submitted in the form of a report, within forty-eight (48) hours of the visit, to the Administrative Sergeant. The Administrative Sergeant will disseminate the reports to the responsible Lieutenants for responses of the complaints. These responses will be completed and returned to the Ombudsman within fourteen (14) days.

The Ombudsman's determinations may also be shared, in confidence, with the ACLU Chapter Board of Directors.

CHAPTER 3 OPERATIONS	383. Telep	ohone Calls
Page 1 of 1	Revision Date: 1/2017	Review Date: 1/2019
Issued By:	Issued Date:	Effective Date:
1- thy 1/4973		
Chief Custody Deputy		
Related Orders: Title 15, CCR § 1067; PC § 851.	5	

Custody Operations – Policy and Procedures Manual

I. PURPOSE:

The telephone is an effective tool for reducing tension and anxiety in a detention facility. An adequate number of telephones and a generally open telephone use policy will allow inmates to maintain contact with family and the community, avoiding many incarceration and reentry problems. To promote this, phones have been installed throughout the facility. There are phones available in all of the booking and release holding cells for inmates.

II. POLICY:

Custody Operations will ensure that every person booked is provided the opportunity to make three (3) free phone calls within the local calling area;, immediately after completion of the booking process (except where physically impossible), and no later than three (3) hours after being arrested or as soon as practicable.

III. DEFINITIONS:

Local Calling Area – Santa Barbara County

IV. **PROCEDURES**:

Local calling area "Free" phones are located in the designated holding cells and are available for use prior to housing, without restriction on the number of calls.

In the Main Jail, the "free" telephones are located in Booking 1, 2, 3, 4, H-05, H-06, H-07, H-08 and H-09

Inmates in most housing areas of the jail have unlimited access to telephones for collect, debit and pre-paid calls in identified areas, the dayrooms and/or cells of all jail facilities. Inmates housed in single-person cells throughout the Main Jail have limited access to portable phones.

COURT ORDERED TELEPHONE CALLS:

Free telephone calls requested by the courts should be directed to County Counsel for review.

Custody Operations – Policy and Procedures Manual

CHAPTER 4 SANTA MARIA BRANCH JAIL

CHAPTER 4 SANTA MARIA BRANCH JAIL

This facility was closed in July 2017, past policies can be found in the 2016 and prior editions of the P&P Manual.

Custody Operations – Policy and Procedures Manual

CHAPTER 5 MEDIUM SECURITY FACILITY

CHAPTER 5 MEDIUM SECURITY FACILITY

CHAPTER 5 MEDIUM SECURITY FACILITY	500. MSF Gene	ral Information
Page 1 of 1	Revision Date: 01/2017	Review Date: 01/2019
Issued By:	Issued Date:	Effective Date:
1- til C/ 4973		
Chief Custody Deputy		
Related Orders: N/A		

Custody Operations – Policy and Procedures Manual

Established in 1960, the Medium Security Facility (MSF) houses both sentenced and preadjudicated inmates. The MSF houses male and female inmates in separate areas of the facility. Inmates housed at the MSF are screened and must pass specific classification and medical criteria prior to placement. Inmates assigned to the MSF are expected to follow an established set of rules and regulations. The MSF affords inmates the opportunity to work on several different work crews, both in and out of the facility. In addition, Inmate Services provides several educational and self-enhancement programs to the inmates. These programs and work assignments allow inmates to improve themselves, learn vocational and life skills, and serve the community.

The Classification Unit and Health Services provider are responsible for screening and approving inmates for housing at the MSF. Eligibility is based on numerous factors, some of which include the following:

- 1. Current charges and recent criminal history;
- 2. Minimal history of mental health problems;
- 3. Must be medically cleared; and
- 4. In custody behavior.

Exceptions to the above listed criteria will be reviewed and approved by both the Classification Unit Sergeant and MSF Sergeant. Inmates may qualify for the MSF sentenced barracks if they have non-sentenced cases pending.

Upon being housed at the MSF, inmates receive an extensive briefing and may be given work assignments. Inmates are also notified about any other programs available to them.

CHAPTER 5 MEDIUM SECURITY FACILITY	501. MSF Inmate Counts and Perimeter Checks	
Page 1 of 2	Revision Date: 01/2017	Review Date: 01/2019
Issued By:	Issued Date:	Effective Date:
1- thy C/ 4973		
Chief Custody Deputy		
Related Orders: P&P § 300	·	•

Custody Operations – Policy and Procedures Manual

I. PURPOSE:

The purpose of the policy is to ensure inmate counts and perimeter checks are conducted in a timely and accurate manner at the Medium Security Facility (MSF).

II. POLICY:

Custody Operations shall conduct two (2) separate counts: the formal or scheduled count, conducted twice in each twenty-four (24) hour period, and the unscheduled or informal count, which can be conducted at any time.

III. DEFINITIONS:

Formal Count – At this time each inmate will be identified by armband and accounted for using the housing roster. Each shift will be responsible for conducting a formal count. A positive verification must be made that all inmates are present and accounted for.

Informal Count – This count is conducted at various times throughout a twenty-four (24) hour period, as often as possible. An informal count is performed by conducting a walk-through of the facility while observing and counting the inmates.

Perimeter Check – This is a physical check conducted by walking the perimeter of the MSF to check for any security related issues.

IV. **PROCEDURES**:

FORMAL COUNTS:

This count will take place at **a second second second**, and will consist of a verification of inmates listed on the MSF bunk roster in the JMS database to each inmate's individual armband. The inmates will line up in front of their assigned bunks and the deputies will check off each accounted inmate on the MSF bunk roster list.

The deputy completing the formal count is responsible for; viewing the armbands, checking the inmates for facial and/or hand injuries consistent with an altercation and putting a check

Custody Operations – Policy and Procedures Manual

CHAPTER 5 MEDIUM SECURITY FACILITY		ounts and Perimeter ecks
Page: 2 of 2	Revision Date: 01/2017	Review Date: 01/2019

mark next to each inmate's name. The MSF bunk roster list will then be given to the MSF Desk Deputy stationed inside the MSF Control Room.

The Desk Deputy is responsible for verifying and accounting for all inmates not checked off on the list. The JMS database will be compared to the MSF bunk roster prior to midnight daily. Any discrepancies will be reported to the shift supervisor and resolved in a timely fashion.

The Control Room Deputy is responsible for maintaining a constant running account of all inmates coming and going from the facility.

INFORMAL COUNT:

Informal count will be conducted once per shift beginning at 0001 on each day. When the deputy announces the count, all inmates will go immediately to their bunks. During the entire count, inmates will sit or lay on their bunks without talking. This count will be a verification of the number of inmates within the facility compared to the numbers listed in JMS.

RANDOM COUNT:

In addition to the planned, scheduled and informal counts, random counts will take place; once per shift and will consist of population number count verification. When these counts are called, any inmates who are using the telephone, toilet, showering or receiving haircuts are permitted to continue their activity but must remain in their present location until count is verified.

PERIMETER CHECKS:



DOCUMENTATION:

All counts and perimeter checks will be accurately noted in the MSF recap. The original log will be placed in the Main Jail Recap at 2400 hours with a copy retained at the MSF.

CHAPTER 5 MEDIUM SECURITY FACILITY	502. MSF Orientation	
Page 1 of 2	Revision Date: 01/2017	Review Date: 01/2019
Issued By:	Issued Date:	Effective Date:
1- thy C/ 4973		
Chief Custody Deputy		
Related Orders: P&P § 366		

Custody Operations – Policy and Procedures Manual

I. PURPOSE:

The purpose of this policy is to provide inmates information and guidance during their incarceration at the Medium Security Facility (MSF). The Jail Rules are directive in nature and are intended for orientation, general information, and expected behavior. Inmates are also provided information regarding inmate programs available within the facilities.

II. POLICY:

The MSF policy is to provide a written and verbal orientation to all inmates assigned to the facility. It is mandatory that every inmate attend the orientation introducing them to the MSF grounds and the inmate's limitations. During the orientation, each inmate will be shown the posted MSF Rules and Regulations. To ensure consistency, all inmate orientations are to be completed by a deputy using the approved MSF Inmate Orientation form(s).

III. DEFINITIONS:

IV. PROCEDURES:

Each inmate will receive an orientation regarding the MSF and a general statement of the rules and expectations. All inmates on work crews will be required to complete and acknowledge the following forms:

- 1. Inside/Outside work crew rules;
- 2. Escape affirmation statement; and
- 3. Occupational or Special Skills Status (contained within the Escape Affirmation form).

The original forms will be maintained in the "Escape Affirmation" folder. Copies will be provided to the inmate, upon request. This form, along with the inmate's module card, will be kept for the entire period the inmate is housed at the MSF.

Custody Operations – Policy and Procedures Manual

CHAPTER 5 MEDIUM SECURITY FACILITY	502. MSF Orientation	
Page: 2 of 2	Revision Date: 01/2017	Review Date: 01/2019

The inmates assigned to the MSF will be shown the posted copies of the programs available to them in English and Spanish. Each inmate will then be given a briefing and a tour. MSF clothing and linen will be issued to each inmate.

CHAPTER 5 MEDIUM SECURITY FACILITY	503. MSF Work Crews	
Page 1 of 2	Revision Date: 01/2017	Review Date: 01/2019
Issued By:	Issued Date:	Effective Date:
1- thy C/ 4973		
Chief Custody Deputy		
Related Orders: N/A		

Custody Operations – Policy and Procedures Manual

I. PURPOSE:

The purpose of this policy is to establish guidelines for the assignment and supervision of inmate work crews.

II. POLICY:

All sentenced inmates at the Medium Security Facility (MSF) may be assigned to an available work detail. These work details may be at the facility (i.e., kitchen, laundry, yard, or special projects) or on outside work crews. All work details will remain under the supervision of a civilian County employee or other approved supervisor. All inmates will participate in daily facility cleaning on a rotating basis.

Pre-adjudicated inmates are not required to perform on work crews. Pre-adjudicated inmates **may** volunteer for work crew assignment within the secure area of the facility. Pre-adjudicated inmates are not allowed to work on outside work crews, without the permission of the MSF Sergeant or designee. Work Crew assignments will be at the discretion of the facility supervisor or designee.

III. DEFINITIONS:

Main Jail (MJ) work crews - work within the secure area of the main jail facility.

Medium Security Facility (MSF) work crews - work within the secure fence line of the MSF. This can be inside or outside the main structure where inmates are housed.

Outside (OS) work crews - work outside the secure areas of the facility. All inmates assigned to an outside work crew are supervised at all times.

IV. **PROCEDURES**:

At intake briefing, inmates are interviewed as to their occupation and/or special skills so that these skills may be utilized at the MSF. Outside work crews and Main Jail work crew rules are reviewed at intake. All inmates shall sign forms indicating that they understand and will follow these rules when assigned to a work crew. Rules specific to work crews are reviewed upon

Custody Operations – Policy and Procedures Manual

CHAPTER 5 MEDIUM SECURITY FACILITY	503. MSF V	Vork Crews
Page: 2 of 2	Revision Date: 01/2017	Review Date: 01/2019

the inmate's assignment to the specific job. This briefing will provide the inmates with the knowledge and the boundaries they need to perform successfully.

All staff who supervise inmate work crews will be required to have read and sign the Rules for the Supervision of Inmate Work Crews form prior to assuming responsibility and supervision of any inmate worker. These signed forms will be kept on file by the Maintenance Supervisor. In addition to this initial acknowledgment form, on a daily basis, all work crew supervisors are required to sign out any inmate(s) they take out on work crews on MSF form (CO 1414) "Crew Supervisor Log". This form tracks time in/out as well as the names of the inmates that were checked out for a crew. Kitchen crew inmates are exempt from this requirement.

Inmates will be provided with any special clothing needed to perform their job assignment.

Inmates pending release, who are assigned to a specific work crew, may be asked to train another inmate in that job. At no time will any inmate exercise authority over another inmate.

Inmates who leave the facility for any assignment will be searched prior to leaving and upon returning to the MSF.

Santa Barbara County Sheriff's Office Custody Operations – Policy and Procedures Manual

CHAPTER 6 TRANSPORTATION UNIT

CHAPTER 6 TRANSPORTATION UNIT

600. Transportation General Information	
Revision Date: 1/2017	Review Date: 1/2019
Issued Date:	Effective Date:
	Revision Date: 1/2017

Custody Operations – Policy and Procedures Manual

The primary responsibility of the Transportation Unit is the security and safety of the public, Sheriff's Office personnel and inmates. Procedures are established to provide all Transportation Unit deputies, who participate in the transportation of inmates with specific guidelines. This is to ensure an efficient operation that promotes the greatest amount of safety and security to the public, deputies and inmates.

CHAPTER 6 TRANSPORTATION UNIT	601. Court Holding Facility	
Page 1 of 6	Revision Date: 01/2017	Review Date: 01/2019
Issued By:	Issued Date:	Effective Date:
1- thy C/ 4973		
Chief Custody Deputy		
Related Orders: Title 15, CCR § 1024, Title 24 § 1231.1		

Custody Operations – Policy and Procedures Manual

I. PURPOSE:

The purpose of this policy is to provide temporary housing in a secure and safe facility for inmates waiting scheduled court appearances in the north and south county courts.

II. POLICY:

The Transportation Unit will ensure inmates held at the holding facilities are within the guidelines of Titles 15 and 24, California Code of Regulations.

Whenever one or more female inmates are in any court holding facility, there shall be at least one female deputy who shall in like manner be immediately available and accessible to such female inmates at that holding facility. If a female deputy is unavailable, a female Sheriff's Office employee may fulfill this requirement.

III. DEFINITIONS:

Court Holding Facility: As defined in the California Code of Regulations, Title 24, Part 2, § 1231.1; a court holding facility means a local detention facility constructed within a court building after January 1, 1978, used for the confinement of persons solely for the purpose of a court appearance for a period not to exceed twelve (12) hours.

IV. **PROCEDURES**:

COURT HOLDING FACILITY (CHF) SECURITY GUIDELINES:

- A thorough safety check of each CHF and surrounding areas will be done prior to unloading and housing any inmates in the compound. All safety equipment (SCBA, AED, 911 Rescue Knife, First Aid Kit, Fire Extinguishers) will be checked for readiness and reported on the Activity and Daily Recap Logs.
- 2. Only authorized personnel will be permitted in the compound.
- 3. All inmates entering and exiting the compound will be handcuffed unless otherwise requested by the Bailiffs or Judges.

Custody Operations – Policy and Procedures Manual

CHAPTER 6 TRANSPORTATION UNIT	601. Court Holding Facility	
Page: 2 of 6	Review Date: 01/2017	Review Date: 01/2019

- 4. Inmates remanded directly from the courts will be pre-booked and a Classification/Medical Assessment Form will be completed at the CHF.
- 5. Staff will conduct and maintain an accurate count of all inmates housed in the CHF.
- 6. Once the inmates are inside the CHF, the deputies will remove the handcuffs and place the inmate in an appropriate holding cell. All inmate movement will be supervised by a deputy.
- 7. Safety checks shall be conducted and documented at least once every hour, with no more than 60 minutes between each check.
- 8. Prior to securing/closing the CHFs a thorough check of the entire facility will be conducted to ensure no inmate is left behind or unaccounted for.
- 9. In the event of an escape, deputies will immediately advise the Dispatch Center (with suspect information for immediate radio broadcast), the Transportation Unit Supervisor, and the Jail Operations Division Commander. An Escape Tracking Record will be initiated and a Sheriff's Offense/Arrest/Incident (OAI) report will be completed through the Automated Report System (ARS).
- 10. Annually, the Transportation Unit Lieutenant will evaluate and document the CHFs fire suppression plan. As part of this process, the facility administrator will meet with the respective Fire Department to review the CHFs fire suppression plan. Once a joint agreement is made, the fire suppression plan will be kept in the respective CHF and be made available for use.

SEGREGATION AND CLASSIFICATION:

- 1. Female inmates are to be segregated from male inmates (<u>Penal Code</u> § 4002).
- 2. Deputies will review all inmate alerts noted on the Transportation Rosters and segregate inmates accordingly.
- 3. Inmates who require protective custody and inmates who present, by their behavior, a danger to themselves or others will be segregated from the general population.

Custody Operations – Policy and Procedures Manual

CHAPTER 6 TRANSPORTATION UNIT	601. Court Holding Facility	
Page: 3 of 6	Review Date: 01/2017	Review Date: 01/2019

MEDICAL:

- 1. For all non-emergency medical issues, medical staff will be contacted. Additional notification will be made to the following:
 - a. Transportation Unit Supervisor
 - b. Transportation Unit Lieutenant
- 2. In the event of a medical emergency involving an inmate or a deputy, immediate notification will be made to the following:
 - a. 9-911 Dispatch Center
 - b. Transportation Unit Supervisor
 - c. Jail Medical Staff
 - d. Transportation Unit Lieutenant
 - e. Court Service staff (Bailiff)
 - f. Appropriate Custody Operations Division Commander

NOTE: It will be the responsibility of the above listed personnel to make other notifications as required by Custody Operations policy.

3. All medical emergencies will be documented on a Sheriff's OAI report form in ARS.

FIRE:

- 1. In the event of a fire within the court building or CHF, immediate notification will be made to the following personnel:
 - a. 9-911 Fire Department;
 - b. Court Services staff (Bailiff);
 - c. Transportation Supervisor; and
 - d. Transportation Lieutenant

NOTE: It will be the responsibility of the above personnel to make other notifications as required by Custody Operations policy.

2. All fire emergencies will be documented on the Sheriff's OAI report form.

If evacuation becomes necessary:

SANTA MARIA HOLDING FACILITY:

1.

Custody Operations – Policy and Procedures Manual

CHAPTER 6 TRANSPORTATION UNIT	601. Court Holding Facility	
Page: 4 of 6	Review Date: 01/2017	Review Date: 01/2019

- 2. The Control Room Deputy will make a final check of the entire facility before exiting and securing the facility.
- 3. a count will be conducted to ensure all inmates are accounted for.
- 4. As soon as the count is verified, all inmates will be transported to the Main Jail, if necessary.

SANTA BARBARA HOLDING FACILITY:

- 1.
- 2. The Control Room Deputy will make a final check of the entire facility before exiting and securing the facility.
- 3.
- 4.
- 5. As soon as the count is verified, the bus will return to the Main Jail, if necessary.

LOMPOC HOLDING FACILITY:

- 1.
- 2. The Control Room Deputy will make a final check of the entire facility before exiting and securing the facility.
- 3.
- 4. As soon as the count is verified, all inmates will be transported to the Main Jail, if necessary.

DISRUPTIVE INMATES:

Custody Operations - Policy and Procedures Manual

CHAPTER 6 TRANSPORTATION UNIT	601. Court Holding Facility	
Page: 5 of 6	Review Date: 01/2017	Review Date: 01/2019

- 1. A Supervisor will be notified whenever an inmate is combative, unruly or disruptive to the extent she/he will have to be removed from a holding cell. If available, a Supervisor will be present at the time the inmate is removed from the cell.
- 2. The inmate will be restrained, removed from the cell and transported to the Main Jail as soon as possible.

PROFESSIONAL VISITATION:

- 1. Without prior approval from the facility supervisor, all Professional Visitations will be held in the Professional Visitation Booths.
- 2. Doctors' interviews requiring a face-to-face interview are permitted with the approval of the On-Duty Transportation Supervisor or designee. All inmates will be handcuffed at a minimum for the duration of the interview unless otherwise stated by the Supervisor.

MEALS:

1. Inmates will be provided with a lunch at meal time.

ADDITIONAL DUTIES:

- 1. All inmates returning from court must have a court remand or other documentation prior to being returned to the Main Jail. However, if an inmate is deemed "paper-to-follow (PTF)," a Supervisor can make the decision to send the inmate back to the Main Jail.
- 2. The CHF deputies will maintain an activity log documenting activities within the facility.
- 3. Deputies will supervise the daily cleaning of the facility making note of any vandalism which may occur and writing the appropriate reports in ARS.
- 4. Work orders will be submitted for any maintenance issue found.

RELEASES:

When directed by the court to release an inmate from the CHFs, deputies will process the inmate's property, money and the Inmate's Custody Record File and release the inmate as directed. All inmates shall return to the Santa Barbara County Jail for release.

The San Luis Obispo County Sheriff's Office (SLOSO) may pick up inmates with San Luis Obispo County warrants at the Santa Maria CHF. These inmates will be processed for release at the

Custody Operations – Policy and Procedures Manual

CHAPTER 6 TRANSPORTATION UNIT	601. Court Holding Facility	
Page: 6 of 6	Review Date: 01/2017	Review Date: 01/2019

time SLOSO staff arrives to the facility. It is also possible for SLOSO to drop off inmates with Santa Barbara County warrants. These inmates will be pre-booked and have the Classification/Medical Assessment completed at the Santa Maria CHF awaiting transportation to the Santa Barbara County Jail.

RELEASING OF INMATES NOT BOOKED IN JMS:

Below are the procedures that must be followed upon releasing inmates that are not booked into JMS:

- 1. Court documentation will be reviewed by deputies;
- 2. Arrest documentation is reviewed and compared to court documentation;
- 3. Custody Records staff will complete a warrant check;
- 4. Two (2) deputies will review the above information and place their body number on the arrest information sheet;
- 5. Custody Records staff that cleared the release will include their body number on the arrest information sheet;
- 6. A copy of the remand/minute order will be attached to arrest information sheet;
- 7. Original remand (yellow copy generally) will be placed into the inmate's Custody Records File. If requested, a copy of the remand can be provided to the arrestee at the time of release; and
- The arrest information sheet and a copy of the remand/minute order will be provided to the Transportation Unit Sergeant who will review and maintain the information for thirty (30) days.

CHAPTER 6 TRANSPORTATION UNIT	602. Receiving and Processing Court Orders	
Page 1 of 2	Revision Date: 01/2017	Review Date: 01/2019
Issued By:	Issued Date:	Effective Date:
1- thy C/ 4973		
Chief Custody Deputy		
Related Orders: N/A		

Custody Operations – Policy and Procedures Manual

I. PURPOSE:

To begin the booking process of newly remanded inmates received from court at a Court Holding Facility (CHF).

II. POLICY:

Whenever newly remanded inmates are received at a CHF, they will be pre-booked and have the Classification/Medical Assessment Form completed in accordance with the Custody Operations Policy.

III. DEFINITIONS:

Sheriff's Transportation Court Holding Facility Assessment (includes classification and medical assessment) form – is the document used to assist in determining the most appropriate housing of an inmate while temporarily in custody within a CHF.

IV. PROCEDURES:

PRE-BOOKING PROCESS:

- 1. The inmate will be pre-booked and searched. They will surrender all personal property and monies to the deputy.
- 2. The CHF deputy will ensure all court documentation is accounted for and completed.
- 3. All of the inmate property and monies will be secured. This will accompany the inmate when they are transported to the Main Jail.
- 4. When possible, medical staff will be notified of significant medical problems or of any inmates that will need to be seen upon arrival at the Main Jail.
- 5. A Classification/Medical Assessment Form will be completed on all inmates pre-booked at the CHF. The assessment form will be attached to the inmate's property and court documents. The Classification Unit will be notified of any special handling of inmates.

Santa Barbara County Sheriff's Office Custody Operations – Policy and Procedures Manual

CHAPTER 6	602. Receiving and Processing Court	
TRANSPORTATION UNIT	Orders	
Page: 2 of 2	Revision Date: 01/2017	Review Date: 01/2019

When the inmate has been completely processed, they will be transported to the Main Jail as soon as possible to complete the booking process. 6.

CHAPTER 6 TRANSPORTATION UNIT	603. Transportation Temporary Security Enclosures	
Page 1 of 1	Revision Date: 01/2017	Review Date: 01/2019
Issued By:	Issued Date:	Effective Date:
1- thy C/ 4973		
Chief Custody Deputy		
Related Orders: P&P § 601; Title 15, CCR § 1024		

Custody Operations – Policy and Procedures Manual

I. PURPOSE:

The purpose of the policy is to establish guidelines for the use of the Temporary Security Enclosures located in Santa Barbara, Santa Maria and Lompoc Court Holding Facilities.

II. POLICY:

The enclosures located at each of these facilities will provide an additional resource for security to the public, staff and inmates. All reasonable accommodations shall be made to provide inmates held in these enclosures with access to restrooms, food, and liquids.

III. DEFINITIONS:

IV. **PROCEDURES**:

When all regular cells in the Court Holding Facilities (CHF) are at capacity, the Temporary Security Enclosures may be utilized to provide additional temporary secured holding areas for inmates. As regular holding cells become available, inmates within the Temporary Security Enclosures shall be moved into these locations.

Deputies shall provide inmates, upon request and at intervals, an opportunity to receive drinking water and use the restroom located in various cells within the respective CHF. This should be offered every two (2) hours and documented on the Daily Activity log.

These cells shall not be used for disciplinary reasons.

CHAPTER 6 TRANSPORTATION UNIT	604. Transportation Unit Radio Use	
Page 1 of 1	Revision Date: 01/2017	Review Date: 01/2018
Issued By:	Issued Date:	Effective Date:
1- thy C/ 4973		
Chief Custody Deputy		
Related Orders: Lexipol § 802		

Custody Operations – Policy and Procedures Manual

I. PURPOSE:

The purpose of this policy is to provide the Transportation Unit deputies with protocols for the use of the radio while transporting inmates.

II. POLICY:

Upon departure, Transportation Unit deputies will notify the Dispatch Center of their call sign, destination and number of inmates being transported. It is important for the deputies assigned to the Transportation Unit to know and understand the radio 10 and 11 codes.

III. **DEFINITIONS**:

Call sign – Individual identification number assigned to a deputy.

Frequency #1 – Channel used to communicate with the Dispatch Center.

IV. **PROCEDURES**:

Whenever a Transportation Unit Deputy is transporting inmates from one location to another, the deputy will advise the Dispatch Center of the destination using frequency #1. The number of inmates being transported, and the call sign(s) of the deputy(ies) in the vehicle. Upon arrival at the destination, the deputy will advise the Dispatch Center that they are 10-97.

When traveling out of the County, the deputy will telephone the Dispatch Center and advise that they will be transporting out of County, the destination and estimated time of departure and arrival. Upon departure, they will advise the Dispatch Center they are 10-8. Once they have reached their destination, they will telephone the Dispatch Center that they are 10-97. Deputies will follow this same procedure for the return trip.

Whenever a male deputy is transporting a female inmate(s), the starting and ending mileage will be provided to the Dispatch Center.

CHAPTER 6 TRANSPORTATION UNIT	605. Inmate Transports	
Page 1 of 3	Revision Date: 01/2017	Review Date: 01/2019
Issued By:	Issued Date:	Effective Date:
1- thy C/4973		
Chief Custody Deputy		
Related Orders: PC § 830.1(c)		

Custody Operations – Policy and Procedures Manual

I. PURPOSE:

The purpose of this policy is to establish guidelines for the safe, secure and efficient transport of inmates to various locations. The primary responsibility of a Transportation Unit deputy is to perform duties exclusively or initially relating to custodial assignments such as the responsibility to maintain the operations of county jail facilities, which includes but is not limited to the following: The custody, care, supervision, security, movement, and transportation of inmates.

II. POLICY:

Inmates shall be transported in a safe and timely manner. Regardless of the type of transport, it is the Transportation Unit deputy's responsibility to ensure all documents, associated with the inmate's scheduled appointment or transfer, are processed appropriately.

III. **DEFINITIONS**:

Remands/Minute Orders – Court document.

IV. PROCEDURES:

TRANSPORTS:

- 1. Inmates will be transported to the appropriate court holding facility keeping safety and security as the highest priority.
- 2. Inmates will be transported at a minimum with handcuffs on a chain or with handcuffs and leg irons, if restrained individually.
- 3. Inmates with blue, red or yellow armbands will be restrained in a black security box in addition to handcuffs, waist chain and leg irons.
- Nothing in this policy is intended to restrict a Transportation Unit deputy from using restraints necessary for safety purposes.
 RESTRAINT OF PREGNANT INMATES:

Custody Operations – Policy and Procedures Manual

CHAPTER 6 TRANSPORTATION UNIT	605. Inmate Transports	
Page: 2 of 3	Review Date: 01/2017	Review Date: 01/2019

Refer to P&P 334 - Use of Restraints, RESTRAINT OF PREGNANT INMATES

HANDCUFFING FOR TRANSPORTATION:

- 1. Before initial transport, Transportation Unit deputies will review all text and flag alerts from JMS and check the inmate's wristband.
- 2. All inmates placed on a court chain will be secured with both hands handcuffed to the security chain. The only exception will be when there are not enough handcuffs available. If this occurs, the inmates will be handcuffed hand-to-hand. Deputies will ensure each cuff is snug against the wrist, with no clearance between the wrist and the handcuff, and not over clothing. Only inmates with medical or physical impairments that would prevent both hands from being secured may be treated as exceptions at the discretion of the Transportation Unit deputies.
- 3. Individual inmates who are classified as having mental health issues, escape risks, high profile, or are combative/aggressive will be secured with a waist chain, lock box and leg irons. Determination of this procedure will be made after assessment of the text and flag alerts in JMS, the inmate's armband or the recommendations of classification.
- 4. All inmates being taken outside the facility for other activities than a court appearance will be hooked in full restraints. The only exception will be inmates with medical problems or physical limitations.
- 5. Inmates will be accounted for and identified using their armband and the transport roster.
- 6. While at any location, the Transportation Unit deputy shall maintain control and remain with the inmates at all times.
- 7. During transports, deputies will not enter the secured area of a Transportation Unit vehicle unless there is another deputy on scene.
- 8. While moving inmates in and out of a facility, one (1) Transportation Unit deputy shall remain on the bus unarmed until the inmates are secured.
- 9. After unloading any Transportation Unit vehicle, it will be checked to ensure no inmates are remaining/hiding and that the vehicle is free from damage.

Custody Operations – Policy and Procedures Manual

CHAPTER 6 TRANSPORTATION UNIT	605. Inmate Transports	
Page: 3 of 3	Review Date: 01/2017	Review Date: 01/2019

10. At no time is an inmate to be un-cuffed outside a secured area, unless absolutely necessary to provide medical care. This excludes inmate workers who take out the trash.

VEHICLES:

- 1. A vehicle inspection report will be completed each day on all busses used for transporting inmates.
- 2. All vans should be fueled upon completion of duty assignment.
- 3. All busses should be fueled if less than $\frac{1}{2}$ tank, upon completion of duty assignment.
- 4. Any safety issues should be reported immediately to an On-Duty Supervisor.
- 5. When backing (driving in reverse gear) Transportation assigned buses, another deputy "spotter" will be used at all times. When paired with a deputy as a partner in a van, the spotter will be used when available. Under exigent circumstances, this policy will not apply.

CHAPTER 6 TRANSPORTATION UNIT	606. Use of Transportation Shotgun	
Page 1 of 2	Revision Date: 01/2017	Review Date: 01/2019
Issued By:	Issued Date:	Effective Date:
1- thy C/ 4973		
Chief Custody Deputy		
Related Orders: Lexipol § 300, 304 and 312.2.4		

Custody Operations – Policy and Procedures Manual

I. PURPOSE:

Shotguns are authorized to be carried in all Sheriff's Office vehicles.

II. POLICY:

Shotguns are authorized to be used in the Transportation Unit buses and vans. All Transportation Unit deputies must be certified firearm proficient in the use of this weapon as required by the Training Bureau. Transportation vehicles parked at the Santa Barbara Main Jail facility will have the shotguns removed while parked overnight, securing the weapons in the office safe. Vehicles taken to the County Garage for service will have the shotguns secured in a designated area.

III. DEFINITIONS:

Buck Shot Rounds – Larger sizes of shot, large enough that they must be carefully packed into the shell rather than simply dumped or poured in, are called "buckshot" or just "buck". This department uses Double-Ought (00) Buck rounds that contain nine (9) ³/₄ ounce pellets.

Shotgun Shell – A self-contained cartridge loaded with shot or a slug designed to be fired from a shotgun.

Slug Rounds – A shotgun slug is a heavy lead projectile, with pre-cut rifling, intended for use in a shotgun.

IV. PROCEDURES:

LOADING AND UNLOADING OF SHOTGUN:

- 1. Ammunition will be issued by the Range Master.
- 2.

Custody Operations – Policy and Procedures Manual

CHAPTER 6 TRANSPORTATION UNIT	606. Use of Transportation Shotgur	
Page: 2 of 2	Review Date: 01/2017	Review Date: 01/2019

Department approved loading procedures will be followed (i.e. weapon cocked and on safety, chamber empty).

- 3. During regular use and duty hours, all shotguns will be loaded in the following manner (refer to <u>Lexipol</u> § 312.3.1 SAFETY CONSIDERATIONS):
 - a. Visually and physically verify shotgun is clear and empty of any ammunition
 - b. Close action and de-cock hammer
 - c. Place safety in "on" position
 - d. Load magazine fully with department-authorized ammunition
 - e. Secure in the Transportation Unit vehicles
- 4. Unloading will be done in a safe manner (if inside a building compliant with <u>Lexipol</u> § 312.3.1(d)). This is to be accomplished in the approved department procedure by removing the shells out the bottom of the shotgun mechanism.

Note: Do not unload by hand cycling the rounds into the chamber and then out the ejection port.

5. Any rounds found to be damaged or defective can be exchanged with those extras maintained in the Transportation Armory or at the Training Bureau range.

AUTHORITY TO DISCHARGE WEAPON:

Deputies are authorized to discharge firearms in the line of duty according to <u>Lexipol</u> § 300, Use of Force and <u>Lexipol</u> § 304, Shooting Policy.

REQUIRED REPORTING OF FIREARMS DISCHARGE:

Any deputy shall immediately report the discharge of a firearm to the Transportation Unit On-Duty Supervisor under the following circumstances as outlined in and in compliance with <u>Lexipol</u> § 312.7 Report of Firearm Discharge and § 312.3.1 Safety Considerations.

Upon being notified, the Transportation Unit Lieutenant shall immediately notify the Custody Support Division Commander, Jail Operations Division Commander, and the Custody Operations Chief Deputy.

CHAPTER 6 607. Use of the Patrol Rifle (AR- TRANSPORTATION UNIT	607. Use of the Patrol Rifle (AR-15)	
Page 1 of 3Revision Date:Review Date01/201701/2019	::	
Issued By: Issued Date: Effective Dat	e:	
1-th C/ 4973		
Chief Custody Deputy		
Related Orders: N/A		

Custody Operations – Policy and Procedures Manual

I. PURPOSE:

Patrol rifles are authorized to be carried in all Sheriff's Office vehicles.

II. POLICY:

Patrol rifles are authorized to be used in the Transportation vans and buses. All deputies must be properly trained and qualified by the Range Master. The use of patrol rifles is permitted on any Transportation vehicle and all out of county transports.

III. DEFINITIONS:

Patrol rifle – As stated in <u>Lexipol</u> § 312.13.2 (DEFINITION), a patrol rifle is an authorized weapon which is owned by the Department or authorized deputy and which is made available to properly-trained and qualified deputies as a supplemental resource to their duty handgun or shotgun. No personally-owned rifles may be carried for duty unless preapproved in writing by the Sheriff or his/her designee in accordance with this policy.

<u>Lexipol</u> § 300 and 312.13, are the governing policies for deployment, discharge, ammunition, maintenance and reporting documentation.

IV. **PROCEDURES**:

DEPLOYMENT:

The deployment of the patrol rifle shall be governed by Lexipol § 312.13.6.

DISCHARGE:

The discharge of the patrol rifle shall be governed by Lexipol § 300 and 312.7.

RIFLE AMMUNITION:

As stated in <u>Lexipol</u> § 312.13.3.2 (RIFLE AMMUNITION), the only ammunition authorized for the patrol rifle is that which has been issued by the Department. This will consist of a quality

Custody Operations – Policy and Procedures Manual

CHAPTER 6 TRANSPORTATION UNIT	607. Use of the Pa	atrol Rifle (AR-15)
Page: 2 of 3	Review Date: 01/2017	Review Date: 01/2019

factory load in a .223 caliber.

Whenever available, loading and unloading of the patrol rifle will be completed with the use of a loading/unloading barrel.

PATROL READY;

STORAGE:

Custody Operations – Policy and Procedures Manual

CHAPTER 6 TRANSPORTATION UNIT	607. Use of the Patrol Rifle (AR-15)	
Page: 3 of 3	Review Date: 01/2017	Review Date: 01/2019

÷

MAINTENANCE:

Rifle maintenance is governed by <u>Lexipol</u> § 312.13.4 (Basically, all maintenance shall be completed by the Range Master).

REPORTING:

Any deputy shall immediately report the discharge of a firearm to a Transportation Unit On-Duty Supervisor as outlined in and in compliance with <u>Lexipol</u> § 300.

CHAPTER 6 TRANSPORTATION UNIT	608. Transportation Unit Keys	
Page 1 of 2	Revision Date: 01/2017	Review Date: 01/2019
Issued By:	Issued Date:	Effective Date:
1- til 14973		
Chief Custody Deputy		
Related Orders: P&P § 325		•

Custody Operations – Policy and Procedures Manual

I. **PURPOSE:**

The purpose of this policy is to ensure accountability of all keys issued to Transportation Unit deputies and civilian.

II. **POLICY:**

Transportation Unit deputies shall maintain possession control over their assigned keys. Spare keys shall be properly labeled and secured in the Transportation Unit key box.

No keys are to be duplicated without the written authorization of a supervisor.

III. **DEFINITIONS:**

IV. **PROCEDURES:**

CHECKING OUT KEYS:

The chit system will be utilized for keys that are removed from the Transportation Unit key box. Each deputy shall have an issued set of chits with their body number etched on it. One chit will be exchanged for any key or key set that is checked out.

CONTROL OF KEYS:

1.		
	-	
	·	Page 324 of 345

Custody Operations – Policy and Procedures Manual

CHAPTER 6 TRANSPORTATION UNIT	608. Transportation Unit Keys	
Page: 2 of 2	Revision Date: 01/2017	Review Date: 01/2019

LOST KEYS:

In the event a fob, key or a set of keys is lost, an On-Duty Unit Supervisor shall be notified immediately and a report completed in ARS. Deputies shall not make, alter or customize chits.

SANTA BARBARA COURT HOLDING FACILITY:

The facility keys will be stored in the locked key box inside the vehicle sally-port.

SANTA MARIA COURT HOLDING FACILITY:

The facility keys will be stored in the locked key box inside Building E.

LOMPOC COURT HOLDING FACILITY:

The facility keys will be stored in the locked key box inside the vehicle sally-port.

CHAPTER 6 TRANSPORTATION UNIT	609. Holding/Tran	sport Classification
Page 1 of 2	Revision Date: 01/2017	Review Date: 01/2019
Issued By:	Issued Date:	Effective Date:
1-thy 1/4973		
Chief Custody Deputy		
Related Orders: P&P § 301		

Custody Operations – Policy and Procedures Manual

I. PURPOSE:

This policy is to ensure a written classification plan is implemented to properly assign inmates to the Court Holding Facilities' (CHF) cells and the appropriate bus seating during transport to any facility according to gender, age, criminal sophistication, seriousness of crime charged, physical or mental health needs, assaultive/non-assaultive behavior and other criteria, which will provide safety and security for inmates, staff and the facility.

II. POLICY:

Prior to transport or holding of inmates in satellite facilities the classification of inmates should be in accordance and compliance with applicable laws and Title 15, California Code of Regulations and <u>301. Inmate Classification.</u>

Transport assignments and CHF decisions should be supported by all available information, such as:

- 1. Inmate Alerts in the JMS system;
- 2. Inmate Housing;
- 3. Prior knowledge of the inmate; and
- 4. Any other information available to provide for the safety of staff, facility and other inmates.

III. **DEFINITIONS**:

IV. **PROCEDURES**:

RESPONSIBILITIES:

All court rosters and transport orders are to be printed from JMS. For transportation purposes two (2) lists are utilized for court. The first is a detailed list that includes an inmate picture, flags, alerts, keep separate, a booking number and important information

Custody Operations – Policy and Procedures Manual

CHAPTER 6 TRANSPORTATION UNIT	609. Holding/Trans	sport Classification
Page: 2 of 2	Review Date: 01/2017	Review Date: 01/2019

regarding their classification or medical condition. The second list is a condensed version with no picture or inmate information. This shorter list is used for keeping track of remands and inmate counts while at the CHF.

Classification is a necessary factor. Bus configurations along with CHF capacities will sometimes impact the ability to segregate the inmates. Absent exigent circumstances, inmates will be placed within their respective classification levels.

A bus/van configuration map will be utilized for the loading of inmates on to the buses and or vans. Generally, inmates will be transported and held based on their classification.

Prior to placing an inmate in a vehicle or CHF, deputies will review all pertinent information and speak with the inmates regarding compatibility issues.

CHAPTER 6 TRANSPORTATION UNIT	610. Out of Cou	unty Transports
Page 1 of 2	Revision Date: 01/2017	Review Date: 01/2019
Issued By:	Issued Date:	Effective Date:
1- til 1/4973		
Chief Custody Deputy		
Related Orders: N/A		

Custody Operations – Policy and Procedures Manual

I. PURPOSE:

This policy is to provide guidelines for transporting inmates to other facilities outside the County of Santa Barbara who are sentenced to state prison, ninety (90) day diagnostic evaluations, out of county warrant pick-ups, or to out of county court appearances.

II. POLICY:

The Transportation Unit is assigned the duty of inmate transportation to many different facilities. This includes those inmates who are sentenced to state prison, 90-day diagnostic evaluations, out of county warrant pick-ups, or transportation to out of county court appearances.

III. DEFINITIONS:

IV. PROCEDURES:

- 1. Transports will be completed by two (2) deputies.
- 2. The Transportation Unit Administrative Office Professional (AOP) or designee will coordinate with Custody Records to ensure inmates being transported or picked-up have the appropriate court documents and packets.
- 3. Prior to loading inmates on a bus or van, and prior to departure, a pre-inspection of the bus or van being used for the transport, must be conducted.
- 4. Meal expense reimbursement is authorized for extended out of county transports.
- 5. Inmates transported to another facility **must have** medical, booking and/or release documentation and classification documents sent **with** the Transportation Unit deputies.
- 6. No inmate will be accepted from another jurisdiction, unless the medical paperwork and authority to transport is given to the Transportation Unit deputy.

Custody Operations – Policy and Procedures Manual

CHAPTER 6 TRANSPORTATION UNIT	610. Out of Cou	unty Transports
Page: 2 of 2	Review Date: 01/2017	Review Date: 01/2019

- 7. Transportation Unit deputies will sign all release paperwork and verify the inmate's money and personal property for accountability. Transportation Unit deputies will note any segregation issues and relay this information to the facility's reception staff.
- 8. All inmates being transported out of our jurisdiction will be fully restrained during transport; at a minimum, handcuffed, waist chained, and leg ironed.
- 9. Transportation Unit deputies will deliver inmate and property to the out of county facilities reception staff. They will collect and return all jail clothing and ensure all transportation restraints are accounted for and secured.
- 10. At the termination of the transport, after returning to our facility, the Transportation Unit deputies are to ensure the vehicle used has been cleaned (inside) with all restraints secured. They will notify the Transportation Unit supervisors and AOP via email of the transportation time, mileage and any issues encountered with inmates or vehicles during the trip.

CHAPTER 6 TRANSPORTATION UNIT	611. Emergency a	nd Unusual Events
Page 1 of 3	Revision Date: 01/2017	Review Date: 01/2019
Issued By:	Issued Date:	Effective Date:
1- thy C/4973		
Chief Custody Deputy		
Related Orders: Lexipol § 503.42; PC § 830.1(c)		

Custody Operations – Policy and Procedures Manual

I. PURPOSE:

The purpose of this policy is to establish and provide guidelines when circumstances warrant the Transportation Unit deputy to take action during an emergency or unusual event during the performance of his/her duties. Documentation of such events is paramount no matter how slight or insignificant it may seem at the time of occurrence.

II. POLICY:

It is the policy of Custody Operations that Custody Deputies, while driving County vehicles, should not undertake any law enforcement actions other than those actions and circumstances arising directly out of maintaining custody of inmates. This includes related tasks while transporting inmates in a Transportation Unit vehicle. The primary responsibility of Transportation Unit deputies is the safety and security of the inmates while being transported.

Inmates who are transported out of a closed security environment are subjected to many uncontrolled factors that may increase or subject the Transportation Unit to added liability. Documentation of such event(s) is paramount, no matter how slight or insignificant it may seem at the time of occurrence.

III. DEFINITIONS:

SR154 – Highway 154 or San Marcos Pass

IV. **PROCEDURES**:

Whenever a need for law enforcement is observed by a deputy, while outside a detention facility, the deputy shall immediately notify the Dispatch Center of the problem. The deputy shall provide the location and as much descriptive information of the problem/violation as possible. Should the deputy deem immediate action is necessary to protect life and/or property he/she will immediately request back up via the Dispatch Center. The deputy shall take the appropriate action keeping in mind his/her primary responsibility and all department policies and procedures. The deputy shall stay on scene until relieved by a Sheriff's Deputy and/or detective. The deputy will complete all required ARS reports as coordinated with the Sheriff's Deputy, CHP, detective, and/or other allied law enforcement agencies.

Custody Operations – Policy and Procedures Manual


CHAPTER 6 TRANSPORTATION UNIT	611. Emergency a	nd Unusual Events
Page: 2 of 3	Review Date: 01/2017	Review Date: 01/2019

When a deputy observes a serious, potentially life threatening traffic violation, and no inmates are in the County vehicle, he/she may follow the violator keeping the Dispatch Center advised of the location and request a patrol unit. All laws and rules of the road must be obeyed. Should the deputy determine that it is imperative to activate the red light and siren to protect life and/or property, notification will be given to the Dispatch Center and permission requested from the area patrol supervisor. The circumstances for the activation will be clearly stated on the radio. Under no circumstances, no Custody Deputy will go in pursuit of a vehicle.

MEDICAL EMERGENCIES:

1. If an inmate is transported to a hospital, documentation will be made on the Sheriff's Offense/Arrest/Incident (OAI) report in ARS. Otherwise, medical incidents will be documented on an Inmate Disciplinary Report (IDR) with the medical box checked.

SPECIAL SCENARIOS;



VEHICLE BREAKDOWNS IN-COUNTY:

- 1. In the event of a vehicle breakdown in Santa Barbara County when <u>not</u> carrying inmates, the Transportation Unit deputy will notify the Dispatch Center on Frequency 2. Advise them of the unit's location, maintenance problem, and wait for instructions.
- 2. In the event of a vehicle breakdown when transporting inmates in-county, notify the Dispatch Center on Frequency 1. Advise them of your location and problem. In addition, request a patrol back-up to respond and stand by.
 - a. Inmates will not be evacuated from the vehicle unless emergency conditions warrant such removal.
 - b. The On-Duty Transportation Unit Supervisor will be notified by the Dispatch Center and will immediately send another Transportation vehicle.

VEHICLE BREAKDOWNS OUT OF COUNTY:

Custody Operations – Policy and Procedures Manual

CHAPTER 6 TRANSPORTATION UNIT	611. Emergency and Unusual Even	
Page: 3 of 3	Review Date: 01/2017	Review Date: 01/2019

- 1. In the event a Transportation vehicle breaks down out of county and when <u>not</u> carrying inmates:
 - a. Notify an On-Duty Transportation Unit Supervisor.
 - b. Call the County Garage giving them the unit's location and maintenance problem.
 - c. In the event neither can be contacted, call the local law enforcement agency and have them dispatch appropriate assistance.

NOTE: Prior to making any extended out of county trips, one Transportation Unit Deputy will check out a fuel card and a cellular phone.

MISCELLANEOUS PROCEDURES:

1. All Transportation vehicle accidents will be reported to the Transportation Unit Supervisor. This Supervisor will notify the Transportation Unit Lieutenant of the accident then document the incident in accordance with <u>Lexipol</u> § 502.

MISCELLANEOUS REPORTS:

1. All out of county transports will require an e-mail sent to the Transportation Unit Supervisors and AOP providing the number of inmates transported, hours worked, destination, and names of the deputies conducting the transport.

CHAPTER 6 TRANSPORTATION UNIT	612. California Highway Patrol (CHP) Pull Program	
Page 1 of 2	Revision Date:	Review Date:
	01/2017	01/2019
Issued By:	Issued Date:	Effective Date:
1-th C/4973		
Chief Custody Deputy		
Related Orders: VC § 1808.1; Motor Carrier Safety Regulations 49CFR 391.41-391.49; Title 13 CCR § 1212.5		

Custody Operations – Policy and Procedures Manual

I. PURPOSE:

The purpose of this policy is to ensure all commercial drivers, as well as their vehicles, are performing within standards set by the State of California. The Transportation Unit will comply with all of the required standards set by the state to ensure deputy and inmate safety when being transported.

II. POLICY:

The Transportation Unit is required to participate in the <u>California Highway Patrol Vehicle</u> <u>Code</u> § 1808.1, Pull Program. This program is designed to ensure that all commercial drivers, as well as their vehicles, are performing within standards set by the State of California. This unit will comply with all of the required standards set by the state to ensure deputy and inmate safety when being transported.

III. DEFINITIONS:

<u>California Vehicle Code</u> § 1808.1.(a) – The prospective employer of a driver who drives a vehicle specified in subdivision (k) shall obtain a report showing the driver's current public record as recorded by the department. For purposes of this subdivision, a report is current if it was issued less than thirty (30) days prior to the date the employer employs the driver. The report shall be reviewed, signed, and dated by the employer and maintained at the employer's place of business until receipt of the pull-notice system report pursuant to subdivisions (b) and (c). These reports shall be presented upon request to an authorized representative of the Department of the California Highway Patrol during regular business hours.

IV. **PROCEDURES**:

1. Transportation Unit deputies, upon assignment to the Transportation Unit, will be scheduled for a Class B physical examination. This examination must be successfully completed. The individual must be issued a Medical Examiner's Certificate in accordance with the Motor Carrier Safety Regulations (49CFR 391.41-391.49). It is the

Custody Operations – Policy and Procedures Manual

CHAPTER 6 TRANSPORTATION UNIT	612. California Hig Pull Pr	
Page: 2 of 2	Review Date: 01/2017	Review Date: 01/2019

deputy's responsibility to complete timely renewal of their Medical Examiner's Certificate every two (2) years, prior to expiration.

- 2. After receipt of the Medical Examiner's Certificate, the deputy will be scheduled for driver's training with a certified bus trainer, as designated by the Transportation Unit. At this time, the deputy will take all of the required written examinations to receive their Class B license. The deputy will then enter and complete bus training with the Training Deputy. They will not drive any Transportation bus until they complete training and receive certification by the Department of Motor Vehicles. The deputy must also complete an eight (8) hour Department of Transportation (D.O.T.) class as soon as possible.
- 3. Transportation Unit deputies will inspect any vehicle assigned to them, on a daily basis prior to use. A Daily Driver's Vehicle Inspection Checklist will be completed on Class B vehicles. Vehicle discrepancies will be documented and reported to the Transportation Unit Supervisor. The Daily Driver's Vehicle Inspection Checklist will be maintained by the Transportation Unit Supervisor.
- 4. Any out of county transportation trips by bus, in excess of one-hundred (100) miles (one way) will be recorded on the California Highway Patrol Daily Driver's Log. This will be done to ensure all drivers are in compliance with State regulations. After completion of the scheduled trip, the Driver's Daily Log will be submitted to the Transportation Unit Supervisor for filing.
- 5. The Transportation Unit Supervisor will be responsible for maintaining the Daily Driver's Log forms, as well as the Daily Driver's Vehicle Inspection Checklist forms. These forms must be kept on file and available for inspection at any time by CHP.

Santa Barbara County Sheriff's Office Custody Operations – Policy and Procedures Manual

APPENDICES FORMS

APPENDICES FORMS



48 Hour Medical Observation Log

Initial Placement on Medical Observation			
Task	Date	Time	Completed By: Staff Name and Title/Body Number
Patient Showered			
Received new linens and mattress			
Medication Administered			
48 Hour Medical Observation Started			

Completion of Medical Observation			
Task	Date	Time	Completed By: Staff Name and Title/Body Number
Completion of 48 Medical Observation			
Patient showered			
Received new linens and mattress			

Contact Precautions

Wear Gloves Wash hands and equipment after each encounter

No Vitals needed if patient is on Log Nursing

staff MUST still sign custody's log Completed

form is to be returned to medical



DECLARATION IN SUPPORT OF SAFETY CELL USE

SOBERING CELL	SAFET	Y CELL		RESTR	RAINT LOG
Inmate's Name:		-	Booking	; #:	
Placement Date:	Time:	Deputy:			Body #:
Restraint in cell: Yes No	Гуре:			Time:	
Medical advised: Yes No	Time:	Date:		By:	
Full name of medical staff advised:					
Mental Health staff advised: Yes 🗌 No	Time:		By Whom:		
DECLARATION IN SUPPO	ORT OF SAFETY	CELL USE (Title 15, <u>California</u>	Code of Rec	gulations § 1055)
	The above inmate is now incarcerated in the Santa Barbara County Jail; said inmate is displaying behavior that could result in the destruction of property or; who has revealed an intent to cause physical harm to self or other, to wit:				
Was clothing removed: Yes 🗌 No 🗌	Was clothing removed: Yes No I If Yes, was safety smock or paper gown provided: Yes No				
Said inmate was placed in Safety Cell #for own protection.					

Reviewed/Approved by Shift Sergeant:

	SAFETY SOBERI	CELL NG CELL	REMOVED FROM RESTRAINTS		
Date/Time:	Medical Notifie	ed? Yes No	Date/Time:	Medical Notified: Yes No	
By Whom:		Body #:	By Whom:	Body #:	
Nurse:			Nurse:		

Observations: Safety Cell/Sobering Cell - Custody Staff: Check minimum of 2 times every 30 minutes Medical Staff: Safety cells and restraints, every 2 hours.

Reviewed by Operations Lieutenant:

DISTRIBUTION: Original to Safety Cell Posse Box Copy to Medical File Copy to Inmate Custody Record File

BOMB THREAT CALL PROCEDURES

Most bomb threats are received by phone. Bomb threats are serious until proven otherwise. Act quickly, but remain calm and obtain information with the checklist on the reverse of this card.

WHO TO CONTACT (select one)

- Follow your local guidelines
- Federal Protective Service (FPS) Police 1-877-4-FPS-411 (1-877-437-7411)

BOMB THREAT CHECKLIST

Date:		Time:	
Time Caller		Phone Number	Where
Hung Up:		Call Received:	
	Ask	Caller:	
	he bomb located? Floor, Room, etc.)		
When will	it go off?		
What does	s it look like?		
What kind	of bomb is it?		

- What will make it explode?
- Did you place the bomb? Yes • No
- Why? •
- What is your name?

Exact Words of Threat:

Information About Caller:

- Where is the caller located? (Background and level of noise)
- Estimated age:
- Is voice familiar? If so, who does it sound like?

9

9

9

9

Other points:

Caller's Voice

- 9 Accent
- 9 Angry
- 9 Calm
- 9 Clearing throat
- 9 Coughing
- 9 Cracking voice
- 9 Crying
- 9 Deep
- 9 Deep breathing 9 Disguised
- Distinct 9
- 9 Excited
- 9 Female
- 9 Laughter
- 9 Lisp
- 9 Loud
- 9 Male
- 9 Nasal
- 9 Normal
- 9 Ragged
- 9 Rapid
- 9 Raspy
- 9 Slow
- 9 Slurred 9 Soft
- 9 Stutter



- **Threat Language:**
- 9 Incoherent
- 9 Message read
- 9 Taped
- Irrational
- 9 Profane
- 9 Well-spoken

- Long distance

Other Information:



911

9 Booth 9 PA system 9

Background Sounds:

Animal Noises

House Noises

Kitchen Noises

Street Noises

- Conversation
- Clear
- 9 Static
- 9
- Office machinery 9
- Factory machinery 9 Local
- 9
- 9 Music 9 Motor
 - 9



ESCAPE TRACKING SHEET

	1
6. DESCRIPTION: Name:	
AKA(s):	Give to Dispatch for
Race:Sex: DOB: Age:	broadcast to
Hair:Eyes: Ht: Wt:	local law enforcement
Identifying Marks:	agencies as
	soon as possible.
Clothing Description:	possible.
	Acquire
Address/Phone:	Booking Photo of
Charges:	Inmate for ESCAPE

16. Escapee(s) recaptured? YES NO (circle one) If YES, by whom:	
Disposition:	
Additional Information/Comments:	



IN-CUSTODY DEATH/SERIOUS INJURY CHECKLIST

Inr	nate's Name:		Case Number:	
1.	Location of initial call a	dvising of incide	nt:	
	Date:	Time:	Officer:	
2.	Nature of Call:			
3.	Medical Notified By:		Date:	Time:
4.	Time Medical Arrived o	n Scene:	Personnel:	
5.	Supervisor Advised:	Sergeant:		Time:
		Lieutenant:		Time:
6.	Dispatch Notified By: _			_ Time:
7.	Ambulance Arrived – T	ime:		
8.	Ambulance Departed -	Time:		
9.	Officer Escorting:			
10	.Hospital:		Time	e Arrived:
	Physician:		Pronouncin	g:
11	Scene Secured By:			Time:
		<u>N</u>	OTIFICATIONS	
	Shift Commander:		Operations Lieutenant:	
	Operations Commande	r:		Time:
	Chief:			Time:
	Administrative Inves	stigation/Majo	or Crimes Notified: Time:	Arrived:
	Investigator(s) Assigne	:d:		

IN-CUSTODY DEATH/SERIOUS INJURY CHECKLIST Page 2 of 2

12. Copies of Inmate's Booking File/Bkg #:	Photo:Module Card:
13.Original O.A.I.: Officer Assigned:	Date/Time Received:
14. Follow up Reports:	
Reports Due From	Date/Time Received

Additional Considerations:

Inmate's property collected from housing; (if not sealed as crime scene) Money collected and placed in appropriate envelope; Personal clothing collected/bagged by investigating team; Bulk property secured; All property released to investigator and receipt provided to Shift Commander; Copy of the contents of inmate's file to be forwarded to Detective; and Any special reports i.e., medical records.

All personnel assigned shall complete their reports or assignments as soon as possible. Everyone involved shall remain on assignment until relieved by their supervisor.

The Operations Lieutenant or Shift Commander will prepare a brief, but detailed, memo outlining the facts of the incident for the Jail Commander and the Chief of Custody Operations.

All reports will be forwarded to the investigators assigned with a copy to the Jail Commander.



INMATE MARRIAGE REQUEST

Booking#:	Housing:
SSN#:	DOB:
	Phone #:
	SSN#:

<u>Rules</u>

- 1. Both parties must be at least 18 years of age.
- 2. Only the person performing the ceremony and the person being married are allowed to attend.
- 3. The Sheriff's Office allows a "Confidential" marriage license only for in-custody ceremonies.
- 4. It is the inmate's, or future spouse's responsibility to arrange for or obtain a "Confidential" marriage license as well as hiring a qualified person to perform the ceremony.
- 5. All marriage ceremonies are scheduled during the inmate's regular visitation period.
- 6. It is the inmate's responsibility to ensure the at the spouse and the person conducting the ceremony are listed on their visitation list. No exceptions shall be made.
- 7. Ceremonies may be civil or religious, but no religious rites beyond readings are permitted.
- 8. No physical contact or exchange of rings is allowed.
- 9. No pictures or recordings of the ceremony are allowed.
- 10. Marriages may be d enied, but not limited t o the following reasons: Incorrect documents; Insufficient request time; disciplinary problems; safety and security issues.

I understand and accept the above conditions established by the Sa nta Barbara County S heriff's Office. The Sheriff's Office reserves the right to deny this request or make necessary adjustments to this policy in order to maintain security.

Inmate's signature:	Date:	

For staff use only				
Approved:	Yes	No	Marriage Date:	
Deputy:			Marriage Time:	
Notes:				



INMATE PHYSICIAN APPOINTMENTS

When an inmate desires to see his own Physician, the following procedure will be followed:

- 1. Inmate will be responsible for:
 - Contacting attorney to advise them of their request to see personal physician;
 - Full payment cost of the medical appointment and/or treatment to personal Physician, Dentist, etc.; and
 - The full payment of the transportation costs which consists of two (2) Custody Deputies (minimum) that will escort inmate. The cost of this service is \$57.82 per hour, per deputy with a two (2) hour minimum, plus 54.5 cents per mile. Rate subject to change.
- 2. Inmate attorney must obtain a court order for the appointment, which must state the following information:
 - Name, address and phone number of the medical/dental provider;
 - The inmate will be responsible for paying the provider;
 - That the Transportation Unit will transport the inmate;
 - That the inmate will be responsible for payment to the Sheriff's Office for the transportation costs at a rate of \$57.82 per hour, per deputy with a two (2) hour minimum, plus 54.5 cents per mile. Rate subject to change.
- 3. Money for transportation costs (deputy and mileage costs) must be posted on the inmate's jail account prior to the appointment.
- 4. The Custody Branch's healthcare services provider will:
 - Make certain that the inmate is notified of his/her financial responsibility and will have the inmate sign a Release of Financial Responsibility form;
 - Make the outpatient appointment. For security reasons, the medical staff must make the appointment and any follow up appointments and must keep this information confidential. Neither the date nor time can be revealed to inmate, family or inmate's attorney;
 - Confirm arrangements made for payment of the provider;
 - Place the inmate's name on the transportation list;
 - Send a copy of Release of Financial Responsibility form to the appointment with the inmate/patient; and
 - Call the Transportation Unit to ensure that they are aware of the appointment.

Direct questions to:

Healthcare Services Provider Administrator and/or Custody Lieutenant Contract Management



Santa Barbara County Sheriff's Office Custody Operations

STRIP SEARCH AUTHORIZATION FORM

Today's Date/Time:	Search Date/Time:	
Inmate's Name:	Booking Number:	
Current Charges:		

A strip search is authorized on the above inmate based on the following circumstances: (check at least one)

Charges involve weapons, controlled substance or violence (only used pursuant to intake process).

- Individualized Suspicion: There are specific and articulable facts to believe the above inmate is concealing a weapon or contraband. Justify below:
 - Professional Contact Visit: For the safety and security of the facility, and to reduce the introduction of contraband into the facility, a strip search was conducted before and after (SELECT HIS OR HER) contact visit with _____.

An emergency exists which is documented below:

Facts which support individualized suspicion or constitute an emergency:

Officer Requesting Search:	
Supervisor's Approval:	
Officer(s) conducting search:	

List of contraband found and location on body where found:

If contraband found, refer report#

Distribution: ORIGINAL to Administrative Custody Sergeant COPY to Inmate File